## Memorandum

**To:** Mayor & Members of Council **From:** Monica Irelan, City Manager

Subject: General Information **Date:** February 19, 2016

#### **CALENDAR**

#### Agenda - Monday, Feb. 22 @6:00 pm - Safety & Human Resources Committee Meeting

- 1. Approval of Minutes
  - a. The January  $25^{th}$  meeting minutes are enclosed.
- 2. Review of EMS Costs and Revenue with Townships
  - *a.* Enclosed are the 4<sup>th</sup> Quarter EMS Reports for each Township and the Henry County Southern Ambulance District
- 3. Review of Fire Department Organizational Structure
  - a. Memorandums from both myself and Chief O'Brien are enclosed.


**Cancellation** - Finance & Budget Committee Meeting

**Cancellation** - Civil Service Commission Meeting

Cancellation - Parks & Recreation Board

MI:rd
Records Retention - CM-11 - 2 Years

	J	anu	ary	201	6	
S	М	Т	W	Τ	F	S
					1	2
3	4	5	6	7	8	9
10	[11]	12	13	14	15	16
17	18	19	20	21	22	23
24	25	26	27	28	29	30
31		• • • • •				••••



March 2016							
S	М	Т	W	Т	F	S	
		.1	2	3	4	5	
6	7	8	9	10	11	12	
				17		19	
20	21	22	23	24	25	26	
27	28	29	30	31			

#### Oalendar

Ourden	Mari	Torre 1	1A/	Thomas	Fai !	O-this is
Sunday	Monday 1	Tuesday	Wednesday	Thursday	Friday <b>5</b>	Saturday
31		2	3	4	5	6
	7:00 PM City COUNCIL Meeting					
	Weeting					
7	0	•	10	44	10	10
7	8	9	10	11	12	13
	6:30 PM ELECTRIC					9:00 AM City Council & Henry
	Committee Board of Public Affairs (BOPA)					Meeting (@Commissioners'
	Mtg.					County Commissioners Joint Meeting (@Commissioners' Office)
	7:00 PM Municipal Properties/ED Committee Meeting					
	Properties/ED Committee					
	Meeting					
14	15	16	17	18	19	20
7:00 AM - 1:00 PM Fire &	6:00 PM Tree Commission					
Rescue Assoc. Pancake &	Meeting					
Sausage Breakfast	6:15 PM Parks & Recreation					
	Committee Meeting					
	7:00 PM City COUNCIL Meeting					
	Trace times					
21	22	23	24	25	26	27
	6:00 PM SAFETY & HUMAN					
	RESOURCES Committee Joint					
	Meeting w/Freedom, Napoleon					
	and Harrison Townships and the Henry County South Joint					
	Ambulance District					
28	29	1	2	3	4	5
20	5th Monday/No Scheduled Mee	- I			7	
	5th Monday/No Scheduled Mee					
© 2016 Lotus Development Corp.			2/19/2016 at 8:38 AM			Page 1

#### City of Napoleon, Ohio

Joint Special Meeting
of
Safety & Human Resources Committee
with
Freedom, Napoleon, Harrison Townships &
Henry County South Joint Ambulance District

LOCATION: Council Chambers, 255 West Riverview Avenue, Napoleon, Ohio

#### Special Meeting Agenda Monday, February 22, 2016 at 6:00pm

- I. Approval of Minutes: (In the absence of any objections or corrections, the minutes shall stand approved.)
- II. Review of EMS Costs and Revenues with Townships
- III. Review of Fire Department Organizational Structure
- IV. Any other matters currently assigned to the Committee
- V. Adjournment

Gregory J. Heath, Finance Director/Clerk of Council

#### City of Napoleon, Ohio Safety & Human Resources Committee

Meeting Minutes Monday, January 25, 2016

PRESENT Committee City Staff

Dan Baer – Chair, Jeff Comadoll, Rita Small Robert Weitzel, Police Chief Monica Irelan, City Manager

Greg Heath, Finance Director/Clerk of Council

Lisa Nagel, Law Director Clayton O'Brien, Fire Chief

Christine Peddicord, Assistant Finance Director Roxanne Dietrich, Administrative Assistant

Tammy Fein

Media; Jon Tassler

Recorder Others

ABSENT Committee Others

Call To Order

**Approval of Minutes** 

**Review Of HR & Payroll Positions** 

Chairman Baer called the meeting to order at 7:30pm.

Minutes of the November 23 meeting stand approved with no objections or corrections.

Irelan reviewed the history of the Human Resources Director position for the city of Napoleon, noting that the Human Resource Director was a fulltime position from 2007 through 2012; the Human Resource Director retired in 2012 at which point the Human Resources duties were split between several departments including the City Manager, Law, and Payroll, adding that this was a huge legal liability on the City due to inconsistent administration of hiring, disciplinary action, and firing of personnel, as well as certain laws pertaining to privacy and healthcare also bringing forth a legal liability for the City. Irelan reported that in 2013, the City hired a permanent parttime Human Resources Director; being able to manage all the personnel and healthcare issues in a centralized location limits the liability and brought consistency to the internal organization, and after taking on more responsibilities the position was made fulltime in 2015. Irelan noted the specific responsibilities of the Human Resources Director and attached the analysis that was previously given to Council at the budget hearings outlining data from comparable cities within our State Employment Relations Board (SERB) District, adding that Irelan believes that it is more likely than not that a City the size of Napoleon would have a fulltime Human Resources Director, adding that on top of the data, all three (3) of the professional

Appointed Authorities (the City Manager, Finance Director, and Law Director) all agree that Napoleon needs a fulltime Human Resources Director. Irelan presented the salaries for the Human Resources Directors in cities within the SERB District, noting that according to

# Review Of HR & Payroll Positions (Continued)

these figures, the current Human Resources Director pay is in line to low with the market. Irelan deferred the discussion regarding the Senior Account Clerk position to Finance Director Heath.

Heath reviewed a memo regarding refilling the Senior Account Clerk position subsequent to the current Clerk's retirement, adding that in anticipation of this retirement, Heath presented to Council a budget that refills the vacated position of Senior Account Clerk, and Council approved Heath hiring someone approximately six (6) weeks in advance of the retirement for training purposes, adding that Council approved both items as requested in the 2016 Final Approved Budget. Heath reported that both currently and historically, the legal responsibility to prepare and disburse payroll is directed to the Finance Director pursuant to the City Charter, City Codified Ordinances and statutorily in certain sections of the Ohio Revised Code, adding that in the City this function has been accomplished by the delegation of those duties to someone in the Finance Department by the Finance Director, adding that this is a fiduciary position to the Finance Director and as such needs to remain in the Finance Department. Heath reported that the actual functions of preparing and reporting on payroll items have evolved tremendously over the years in the terms of the many specific items that make up a payroll, and in the legal demands in tracking and reporting of payroll information; what used to be termed an exception payroll (pay the same amount with allowances for a few exceptions) has evolved where the primary payroll is now all exceptions, creating the need for someone with detailed knowledge of City Union Contacts, City Policies and the ever changing and growing tracking and reporting requirements of the Federal and State governments.

Heath attached a copy of the job description for the Senior Account Clerk which was developed after the City hired a fulltime Human Resources Director, adding that the purpose of the job description change was to remove Human Resources related items from the Payroll/Personnel Officer description, and to add other needed Finance Department duties and functions that are in addition to the payroll functions; it is noted, all fiduciary responsibilities of payroll were written into the Senior Account Clerk description.

Heath also distributed a copy of Senior Account Clerk duties that are currently being performed by Ms. Thomas, adding that this is a general listing and does not include all actual duties performed in a year, but many daily, biweekly, monthly, quarterly and annual tasks that are required of this position; Heath stated that it is hard to show or demonstrate in a memo the actual detail and time needed on each of the individual tasks listed, like any job function, some tasks are short and easy, others require a lot thought and research to accomplish. Heath stated that the Senior Account Clerk is a fulltime position that he needs to keep and fill, adding that the Finance Department has previously given up two (2) fulltime positions since 2000, and was the only Department to give up a position as a result of the Performance Audit contracted by City Council four (4) years ago; Heath added that to

# Review Of HR & Payroll Positions (Continued)

properly accomplish the daily, monthly, and yearly tasks in the Finance Department, he can no longer afford to have positions taken away. Heath added that he wants to make sure that Council understands that he supports having and maintaining the fulltime Human Resources Director position, adding that he supported having this position back from when Mr. Jon Bisher, City Manager, made the original request and City Council approved it, and to now as approved. Heath stated that the Human Resources position represents a risk management control position for the City, adding that one of the greatest potential liability issues the City faces is in its personnel including whether it's in how someone is hired or let go, to how Workers Compensation claims and sexual harassment claims are handled, or the many other risks and pitfalls the City can fall into if personnel issues are not handled correctly. Heath stated that it only takes one lawsuit to defend, or potentially payout, to more than justify the cost of having a Human Resources Director; the City's liability insurance will only cover certain items that are personnel related, and only if the City handles those items in a legally correct way. Heath restated that he fully supports having the Human Resources Director position as currently established and requests filling the Senior Account Clerk position as soon as possible to retain the corporate knowledge necessary to maintain the current level of service.

Comadoll requested time to research other options and asked when a decision needed to be made; Heath reported that he needs to begin the advertising process for the position in February. Heath asked Comadoll of his concerns; Comadoll believes the Human Resources Director position should be fulltime with a parttime Payroll Clerk. Irelan reminded the Committee that the majority can recommend keeping the positions as they currently are to Council with a Minority Report by Comadoll. Heath restated that the Senior Account Clerk is a critical position in the Finance Department, adding that these positions have been fulltime and the duties listed are daily and mandatory, with sufficient justification for both positions to be fulltime. Baer and Small both believe the positions should remain status quo. Comadoll stated that he agrees, and withdrew his previous comments.

Motion: Comadoll Second: Small
To approve the Senior Account Clerk and Human Resources Director remaining fulltime

Roll call vote on above motion: Yea- Baer, Small, Comadoll Nay-

Irelan reported that the City Law Director wrote a memo on the legality of parking on sidewalks, adding that this memo will talk more about the process that takes place when traffic control, signage, or parking is changed. Irelan noted that Councilman McColley had a concern that Council is not involved enough in this process, to which Irelan offered

Motion To Approve The Senior Account Clerk And HR Director Positions Remaining Fulltime

**Passed** 

Yea- 3

Nav-0

**Discussion Of Current City Parking Policies** 

## **Motion For Email Notification** To Be Sufficient Regarding

**Traffic Control Changes** 

**Passed** 

Yea- 3

Nay- 0

**Motion To Maintan Current Codified Ordinance Regarding Parking Fines** 

**Passed** 

Yea-3

Nay- 0

**Discussion Of Nonemergency EMS** Runs

to notify Council via an email; per the Codified Ordinance, the Finance Director could bring the journal to Council at the next regularly scheduled meeting for Legislation.

Motion: Small Second: Comadoll To approve email notification being sufficient regarding Traffic Control changes

Roll call vote on above motion: Yea- Baer, Small, Comadoll Nay-

Nagel reported that City law allows for ten dollar (\$10) fines for parking offenses while the Ohio Revised Code allows for a one hundred sixty dollar (\$160) fine; Irelan reminded the Committee that this issue is State Law and would still be required to be enforced, even without City Policy, however the fine would be much higher.

Motion: Comadoll Second: Small To maintain current Codified Ordinance regarding parking fines

Roll call vote on above motion: Yea- Baer, Small, Comadoll Nay-

Chief O'Brien distributed a report regarding the nonemergency EMS runs; see attached. O'Brien explained that he believes that the nonemergency EMS runs are an asset to the community with approximately no start-up cost to the City, and an asset to the patient allowing the patient to be directly transported to the appropriate facility without decreasing any current level of service. O'Brien reported that there is a separate billing company to track the billing of the nonemergency EMS runs, adding that the current medical director has nonemergency protocols, and the fleet carries its own supply of stock with very minimal supplies being used on the nonemergency transports. O'Brien reported that the annual maintenance cost totals \$878 for two (2) squads per year, with an average mileage of 36.6 miles to Toledo area facilities, adding that only loaded miles are allowed to be charged. O'Brien reported that there have been ninety (90) transports since September 1, 2015, an average of 1.18 transports per day. O'Brien reported the cost to total approximately \$8,900 per month including all costs including general alarm costs. O'Brien estimated an annual cost of \$156,000 to operate the nonemergency EMS runs seven (7) days per week. O'Brien reported that the nonemergency transports remain within a fifty (50) mile radius meaning personnel is only away approximately two (2) hours. O'Brien stated that residents gain quicker response to calls and being transported to most appropriate facility, fire prevention and inspection, and public education has doubled from twenty three (23) sessions to forty six (46) which also increases the ISO rating of the Fire

Department, while the Fire Department gains a better meeting of the Fire Department Mission Statement, higher efficiency and productivity, and better training and decreased risk of injury as well as higher moral and a stronger relationship between the parttime and fulltime employees. O'Brien reported that there have been twenty two (22) transports in January to date, adding that included in the distributed packet are patient surveys that were returned along with a recommendation letter from Julie Retcher, Henry County Hospital, explaining the benefit of the nonemergency transport that is afforded to the Henry County Hospital as well. The Safety & Human Resources Committee had no questions for O'Brien; Irelan stated that she and O'Brien appreciate Council allowing this test run, adding that the increase in revenue is enough to cover the cost of one fulltime Firefighter annually, as well as to keep the current level of service without an increased cost, and allowing services to community that were previously lacking. Irelan appreciates the moral and respect increasing in the Fire Department, adding that this allows parttime and fulltime Firefighters to train closely together to increase the moral of the Fire Department. Irelan is requesting another year to test the nonemergency transports.

Motion To Allow Another Year Of EMS Nonemergency Transport Services Motion: Comadoll Second: Small

To allow another year of nonemergency transport services

Passed Yea- 3 Nav- 0

Roll call vote on above motion; Yea- Baer, Small, Comadoll Nay-

Baer thanked O'Brien for the presentation; Comadoll added that he believes that the morale has increased in the Fire Department over the last eight (8) months.

Second:

Small

**Any Other Matters Assigned To The Committee** 

None

Motion:

**Motion To Adjourn** 

To adjourn the meeting at 8:20pm Roll call vote on motion:

Comadoll

Passed Yea- 3

Yea- Baer, Small, Comadoll

Nay-

Nay- 0

Dan Baer, Chair

**Approved:** 



## CITY OF NAPOLEON, OHIO

255 West Riverview Avenue • PO 151 • Napoleon, Ohio 43545-0151 Gregory J. Heath, Director of Finance/Clerk of Council phone (419) 599-1235 fax (419)-599-8393

Web Page: www.napoleonohio.com E-mail: gheath@napoleonohio.com

DATE:

February 16, 2016

TO:

Township Officials: - Freedom Township, - Harrison Township,

- Napoleon Township, - Henry County South Joint Ambulance District

Members of City Council, Mayor Monica S. Irelan, City Manager

Lisa Nagel, Law Director Clayton Obrien, Fire Chief

FROM:

Gregory J. Heath, Finance Director/Clerk of Council

SUBJECT:

4th Quarter 2015 EMS Reports, Payment and Meeting Notice

Enclosed herein are the following items of information and/or attachments:

- A EMS Reports from MED3000 for the 4<sup>th</sup> Quarter Period (10-01-2015 through 12-31-2015), along with a CHECK for Payments to each Township or District.
- **B** Copy of 2015 Year Ending Reports using 2015 Actuals to compute contracted amounts based on Actual Expenditures and Revenues in 2015. This represents the Final Numbers that is proposed for the 2016 Contracts.
- C The Meeting of the Safety and Human Resources Committee of Council, including the Townships and District, is Monday, February 22, 2016.

(NOTE TO CLERKS: Please notify and/or inform your Trustees or Board Members of this meeting Date and Time of 6:00 PM, Notice Attached.)

I am mailing ONE (1) Copy to each Township Clerk and the Henry County South Joint Ambulance District; please make your own copies as needed for your use and distribution to your various board members.

Should you have questions regarding this letter, or on the enclosed information, please contact me at (419) 599-1235. Thank you.

Gregory S. Heath, Finance Director/Clerk of Council

Attachments

		LICINI	2016 FIRE & EMS CONTRACTS WITH				CHITDACTO	
		USING	G - 2015 ACTUAL & 2016 BUDGETED EXPEN	ISES & REV	ENUES for I	FIRE & ENIS C	UNIRACIS	
								PROJECTED
		T NO.#=	COST CENTER, CATEGORY	2015	2015	2016 CONTRACT	2016	2017 CONTRACT
UND	<u>DEPT</u>	ACCT	ACCOUNT DESCRIPTION	APPROVED	ACTUAL	Prjtd.Quarterly	APPROVED	w/2016 Budget
			No/CO = No Prior Year Carryover In Totals->	BUDGET	EXPENSES	<u>Payments</u>	BUDGET	
			2200 FIRE & EMS/SAFETY SERVICES					
			Personal Services:					
100.	2200.	51100	Salary-Non Bargaining	143,260.00	119,930.37		196,610.00	
	2200.	51101	Salary-Non Bargaining-Overtime	15,000.00	0.00		15,000.00	
	2200.	51400	Salary-Fire Fulltime	406,410.00	410,794.69		391,220.00	
	2200.	51401	Salary-Fire Fulltime-Overtime	16,000.00	35,195.79		16,000.00	
		51410	Salary-Fire Partime	53,940.00	76,827.97		53,680.00	
100.	2200.	51420	Salary-EMT Partime	44,270.00	27,189.81		44,050.00	
			Sub-Total Salary and Wages	678,880.00	669,938.63	i	716,560.00	
			oub-rotal Galary and Wages	010,000.00	000,000.00		7 70,000.00	
		51500	PERS	6,200.00	1,467.83		6,160.00	
-		51540	Fire Pension-Current Liability (Net \$, See 291 Fund)	95,950.00	79,094.47		94,830.00	
	2200.	51540	Fire Pension-Current Liability (Net \$, See 100 Fund)	43,410.00	44,914.34		42,200.00	
	2200.	51560	Social Security	7,550.00	5,770.63		7,520.00	
	2200.	51600	Worker's Compensation	20,370.00	18,692.75		21,490.00	
	2200.	51700 51710	Medicare-City Share Hospitalization Insurance	9,840.00 95,440.00	9,434.15 68,365.42		9,690.00 92,660.00	
	2200.			480.00	410.40		490.00	
	2200. 2200.	51750 51760	Life Insurance AD&D Insurance-Fire	1,030.00	0.00		0.00	
	2200.	51760	Unemployment Compensation	2,000.00	0.00		0.00	
		7						
			Sub-Total Fringe Benefits	282,270.00	228,149.99		275,040.00	
			Total Personal Services	961,150.00	898,088.62		991,600.00	
-			Other:					
100.	2200.	52000	Travel, Training and Education	31,920.00	17,170.33		15,000.00	
	2200.	52000	Travel, Training and Education	14,000.00	9,127.75		14,000.00	-
-	2200.	52010	Memberships and Dues	2,300.00	1,255.00		1,800.00	
	2200.	53110	Utilities-Electric	22,000.00	18,155.42		22,000.00	
100.	2200.	53111	Utilities-Natural Gas	4,000.00	685.55		2,500.00	
100.	2200.	53113	Utilities-Water and Sewer	6,000.00	5,689.91		6,000.00	
100.	2200.	53114	Utilities-Telephone	3,750.00	1,981.90		4,340.00	
100.	2200.	53115	Utilities-Cable Modem	350.00	802.17		350.00	
	2200.	53200	Service Contracts-Communications	10,500.00	4,814.50		10,000.00	
	2200.		Service Fees-Professional	8,000.00	11,487.74		17,500.00	
	2200.	53300	Service Fees-Professional	34,000.00	30,138.16		34,000.00	
	2200.		Contracts-Townships EMS Revenues	55,000.00	39,359.55		50,000.00	
	2200.		Contract Maintenance-Vehicles	16,000.00	1,950.22		15,000.00	
		53510	Contract Maintenance-Vehicles	5,000.00	1,288.19		5,000.00	
			Contract Maintenance-Equipment	7,000.00	3,750.60		7,000.00	
		53520	Contract Maintenance-Equipment	11,000.00	6,001.61		11,000.00	
	2200.		Contract Maintenance-Buildings & Structures	15,000.00 2,670.00	9,802.36 2,521.16		15,000.00 2,670.00	
	2200.		Insurance and Bonding Insurance Claims-Deductible	0.00	0.00		0.00	
	2200.	53710 54100	Supplies-Office	2,500.00	2,206.68		2,500.00	
_	2200.		Supplies-Office Supplies-Postage and Delivery Charges	500.00	194.46		500.00	
	2200.		Supplies-Postage and Delivery Charges  Supplies-Operating	5,000.00	1,662.02		5,000.00	
	2200.		Supplies-Operating	28,000.00	26,509.51		31,000.00	
	2200.		Supplies-Fire Prevention	3,000.00	3,434.35		3,000.00	
	2200.		Supplies-EMS Durrable Equipment	2,500.00	98.95		2,500.00	
	2200.		Supplies-Gasoline & Deisel Fuels	16,890.00	13,569.27		22,950.00	
100.		54240	Supplies-Chemicals	4,500.00	1,692.97		4,500.00	
	ZZUNI							
100.		54300	Supplies-Vehicle Parts & Supplies	6,000.00	3,531.74		4,500.00	
100. 100.			Supplies-Vehicle Parts & Supplies Supplies-Vehicle Parts & Supplies	4,000.00	2,099.05		4,000.00	

			G - 2015 ACTUAL & 2016 BUDGETED EXPEN					PROJECTED
= 00	COUNT	Γ NO.#=	COST CENTER, CATEGORY	2015	2015	2016 CONTRACT	2016	2017 CONTRAC
	DEPT	ACCT	ACCOUNT DESCRIPTION	APPROVED	ACTUAL	Prjtd.Quarterly	APPROVED	w/2016 Budget
UIVE	DEIT	AUUT	No/CO = No Prior Year Carryover In Totals->	BUDGET	EXPENSES	Payments	BUDGET	W/z010 Badget
			Fire Expenses - Continued	<u> </u>	EM EMOLO	7 47 1101110	DODOLI	
100.	2200.	54500	Supplies-Other Equipment	3,500.00	1,370.40		3,500.00	
100.	2200.	54700	Supplies-Small Tools	5,000.00	2,014.18		4,000.00	
100.		54800	Supplies-Uniforms	12,500.00	8,599.54		11,000.00	
		59000	Refunds- Miscellaneous	1,800.00	5,430.91		2,000.00	
242.		59000	Refunds- Miscellaneous	0.00	4,086.96		0.00	
100.	9800.	59130	Reimburse-Shared Expense (Township Contracts)	7,500.00	7,500.00		7,500.00	
			-	254 000 00	040 000 44	ļ <u> </u>	0.14.040.00	
			Sub-Total Operating Expenses	351,680.00	249,983.11	-	341,610.00	
			Major Large Equipment Capital Items:					
			(Part of Annual Fixed Allocation):					
242.	2200.	57000	Machinery and Equipment (Major Capital Items)	0.00	146,500.00		0.00	
242.	2200.	43000	Less: Rev.Offset - Grants	0.00	0.00		0.00	
			Net Machinery & Equipment Costs-Major Capital Items	0.00	146,500.00		0.00	
			Other Capital Items (Not Annually Allocated):					
210.	2200.	57000	Machinery and Equipment	4,000.00	0.00		4,000.00	
242.		57000	Machinery and Equipment	16,000.00	0.00		16,000.00	
		57200	Buildings and Improvements	0.00	0.00		0.00	
		57000	Machinery and Equipment	5,000.00	3,043.00		15,000.00	
400.	2200.	57200	Buildings and Improvements	118,030.00	36,768.13		50,000.00	
			Sub-Total Capital Imp.(Less Grants on Major Items)	143,030.00	186,311.13	Ī	85,000.00	
			Total Other	494,710.00	436,294.24	i	426,610.00	
			- Total Other	494,710.00	430,234.24	<u> </u>	420,010.00	
			Total-2200 Fire & EMS/Safety Services					
			All Operating and Capital Expenditures	1,455,860.00	1,334,382.86		1,418,210.00	
				========			========	
			EXPENDITURE ADJUSTMENTS:					
242.		57000	LESS: Net Major Cap.Exp.By Year in 242 Fd.(Large Eq.)	0.00	-146,500.00		0.00	
210.	2200.	53430	LESS: Township EMS Revenue Payments	-55,000.00	-39,359.55		-50,000.00	
			LESS: Non-EMS Adjustments	0.00	0.00		90,000.00	
			ADD: Annualized Capital Fixed Amt.(Large Equip.)	90,000.00	90,000.00		90,000.00	
			Sub-Total Expense Adjustments	35,000.00	-95,859.55		40,000.00	
			Net Allocated Expenses Per Contract	1,490,860.00	1,238,523.31	Ī	1,458,210.00	
			REVENUE ADJUSTMENTS (Not Previously Listed):					
100	2200.	44350 \->	LESS: Donations in 100 General Fund	0.00	-705.00		0.00	
			LESS: Misc.Fire Revenue in 100 General Fund	-2,000.00	-8,690.12		-2,500.00	
			LESS: Reimb.Fire 180 kWH Tax Fd.to 100 Gen.Fd.	-28,000.00	-23,845.33		-28,000.00	
			LESS: State Grants in 210 EMS Transport Fund	-3,000.00	-4,250.00		-3,000.00	
			LESS: Donations in 210 EMS Transport Fund	0.00	0.00		0.00	
			LESS: State Grants in 242 Fire Equip.Fund	0.00	0.00		0.00	
242.	2200.	44350 )->	LESS: Donations in 242 Fire Equip.Fund	0.00	0.00		0.00	
			LESS: Interest Posted to the 242 Fire Equip.Fund	-2,210.00	-3,277.35		-2,870.00	
_			LESS: Sale of Assets in the 242 Fire Equip.Fund	0.00	-3,363.00		0.00	
400.	2200.	47010 )->	LESS: Misc.Fire Revenue in 400 CIP Fund	0.00	0.00		0.00	
			Sub-Total Revenue Adjustments	-35,210.00	-44,130.80	Ī	-36,370.00	
4 AIF 7	r ribe o	EMC EVO	ENDITUDES for CONTRACT BUILDING	1 AEE CEO CO	1 104 202 54	<del>                                     </del>	1 421 940 00	
NE	FIRE &	EIVIS EXP	ENDITURES for CONTRACT BILLING	1,455,650.00	1,194,392.51		1,421,840.00	
				=========			=========	

							PROJECTED
	T NO.#=	COST CENTER, CATEGORY	2015	2015	2016 CONTRACT	2016	2017 CONTRACT
DEPT	ACCT	ACCOUNT DESCRIPTION	APPROVED	ACTUAL	Prjtd.Quarterly	APPROVED	w/2016 Budget
		No/CO = No Prior Year Carryover In Totals->	<u>BUDGET</u>	<u>EXPENSES</u>	<u>Payments</u>	<u>BUDGET</u>	
	DIST%	ALLOCATED COSTS BY ENTITY					
			44.18%	44.18%		44 18%	
	100.00%	FIRE COSTS ALLOCATED AT (44.18%)					
			=========	========		========	
	75.68%		486,702,75	399.350.20		475 398 23	
		The state of the s					
	April 1						
	0.1070	Verification Totals->	643,106.17	527,682.61			
			<u>55.82%</u>	<u>55.82%</u>		<u>55.82%</u>	
	100.00%	EMS COSTS ALLOCATED AT (55.82%)	812,543.83	666,709.90		793,671.09	
70.4		ENTITY		========		========	
			642,965.93	527,567.55		628,031.94	
			11,700.63	9,600.62		11,428.86	
		11.11.11.11.11.11.11.11.11.11.11.11.11.	13,325.72	10,934.04		13,016.21	
	11.96%	Napoleon Township (w/Sec.30 & 31)	97,180.24	79,738.50	Actual	94,923.06	
	5.83%	Harrison Township	47,371.31	38,869.19	For 2015	46,271.02	For Future
		Verification Totals->	812,543.83	666,709.90	Contract	793,671.09	Planning
		*	*****	*****	2016	******	2016
					QUARTERLY		QTRLY.PROJ.
					BILLING Using		BILLING Using
	100.00%	NET - TOTAL SHARED COST OVERALL (100.00%)	1,455,650.00	1,194,392.51	2015 Actual	1,421,840.00	2016 BUDGET
		ENTITY		========	========	========	=========
	77.6058%	City of Napoleon (Includes Henry Co. Hospital)	1,129,668.68	926,917.75		1,103,430.17	
		Net Shared Costs Allocated to Contracts->	325,981.33	267,474.76		318,409,83	
					2015 Prj./ 4		2016 Prj./ 4
	0.8038%	Henry Co.South Amb.Dist. (Frmly.Flatrock Twn.)	11,700.63	19,799.11	2,400.16	11,428.86	2,857.22
	1.6577%	Freedom Township			4,949.78	23,569.45	5,892.36
	12.4857%	Napoleon Township (w/Sec.30 & 31)			177,527.27	44,381.82	
	7.4470%	Harrison Township	108,402.09	88,946.27	22,236.57	105,884.25	26,471.06
		Sub-Total - Townships & HC S.Amb. Dist.	325,981.31	267,474.76	The state of the s	318,409.83	79,602.46
	100.009/	Tatala	4 455 640 00	4 404 202 54		4 424 040 00	
	100.00%	Totals	1,455,649.99	1,194,392.31		1,421,840.00	
		CAPITAL REVENUE ALLOCATION FOR TOWNSHIPS					
		Total Annual Capital Per Agreement	90,000.00	90,000.00		90,000.00	
	80.00%	City Share of Annual Capital Per Agreement	72,000.00	72,000.00		72,000.00	
			18,000.00	18,000.00		18,000.00	
	100.00%						
		TOWNSHIP ALLOCATION OF NET CADITAL	40 000 00	40 000 00		40 000 00	
	0.500						
		30 (30) (40) (40) (40) (40) (40) (40) (40) (4					
	33.25%	narrison I ownship	5,985.00	5,985.00		5,985.00	
		<del></del>					
	100.00%	(Revenue Amount Allocated to 242 Fire Eq. Fund)	18,000.00	18,000.00		18,000.00	
		DIST%  100.00%  75.68% 1.68% 13.15% 9.49%  100.00%  79.13% 1.44% 1.64% 11.96% 5.83%  100.00%  77.6058%  0.8038% 1.6577% 12.4857% 7.4470%  100.00%  3.59% 7.41% 55.75%	No/CO = No Prior Year Carryover In Totals->   DIST%	No/CO = No Prior Year Carryover In Totals->   DIST%	DIST%   ALLOCATED COSTS BY ENTITY   #44.18%   #45.00.2.75   #45	DIST%   ALLOCATED COSTS BY ENTITY   44.18%   4	DIST%   ALLOCATED COSTS BY ENTITY

## City of Napoleon, Ohio

Joint Special Meeting
of
Safety & Human Resources Committee
with
Freedom, Napoleon, Harrison Townships &
Henry County South Joint Ambulance District

LOCATION: Council Chambers, 255 West Riverview Avenue, Napoleon, Ohio

#### Special Meeting Agenda Monday, February 22, 2016 at 6:00pm

- I. Approval of Minutes: (In the absence of any objections or corrections, the minutes shall stand approved.)
- II. Review of EMS Costs and Revenues with Townships
- III. Review of Fire Department Organizational Structure
- IV. Any other matters currently assigned to the Committee
- V. Adjournment

Gregory J. Heath, Finance Director/Clerk of Council

#### 4th QTR 2015

Name	Twp#	9	Oct Pymts	N	ov Pymts	<u> </u>	Dec Pymts	TO.	TAL PYMTS
City of Napoleon	11	\$	37,880.99		18,673.36	\$ .	20,769.99	\$	77,233.43
	refunds>					\$	(90.91)		
Freedom	12	\$	-	\$	409.40	\$	699.07	\$	1,108.47
Harrison	13	\$	1,404.35	\$	171.43	\$	2,847.65	\$	4,202.44
	refunds>					\$	(220.99)		
Napoleon Twp	14	\$	4,912.13	\$	3,103.69	\$	2,518.20	\$	10,157.42
	refunds>					\$	(376.60)		
Henry Co South (FtRk)	17	\$	-	\$	-	\$	-	\$	
Joint Ambulance Dis									
TOTALS		\$	44,197.47	\$	22,357.88	\$	26,834.91	\$	92,701.76



CITY OF NAPOLEON

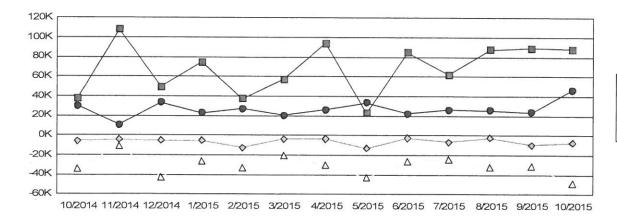
FIRE/EMS FINANCE OFFICER SUMMARY

October 2015

EFO1

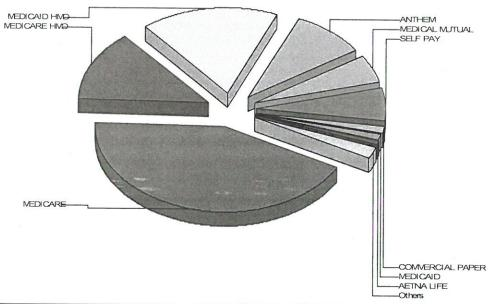
#### Client Summary

						6	
	Gross	Gross		Net	Adjustments	Aging	
Post Month	Charges	Receipts	Refunds	Receipts	/	Balance	Transports
October 2014	\$37,565.84	\$29,961.69	\$0.00	\$29,961.69	-\$39,290.50	\$141,192.23	50
November 2014	\$108,230.18	\$10,926.54	\$0.00	\$10,926.54	-\$14,584.77	\$223,911.10	141
December 2014	\$49,597.33	\$33,641.21	\$0.00	\$33,641.21	-\$47,416.53	\$192,450.69	64
January 2015	\$74,564.80	\$22,977.38	\$0.00	\$22,977.38	-\$30,421.53	\$213,616.58	96
February 2015	\$37,236.28	\$28,660.86	\$1,278.08	\$27,382.78	-\$41,296.06	\$182,174.02	46
March 2015	\$57,005.50	\$20,291.50	\$0.00	\$20,291.50	-\$24,397.17	\$194,490.85	72
April 2015	\$93,818.09	\$26,272.41	\$0.00	\$26,272.41	-\$35,034.56	\$227,001.97	119
May 2015	\$22,865.05	\$33,502.12	\$0.00	\$33,502.12	-\$55,554.46	\$160,810.44	31
June 2015	\$84,687.51	\$22,626.41	\$0.00	\$22,626.41	-\$27,839.77	\$195,031.77	105
July 2015	\$61,901.85	\$26,252.03	\$0.00	\$26,252.03	-\$29,382.53	\$201,299.06	79
August 2015	\$87,719.48	\$25,761.06	\$0.00	\$25,761.06	-\$34,305.20	\$228,952.28	108
September 2015	\$89,009.49	\$27,976.03	\$4,263.50	\$23,712.53	-\$40,765.10	\$253,484.14	111
October 2015	\$88,257.09	\$46,795.07	\$0.00	\$46,795.07	-\$54,885.15	\$240,061.01	99
Total	\$854,892.65	\$325,682.62 MM	\$5,541.58	\$320,141.04	-\$435,882.83		1,071
Avg / Month	\$71,241.05	\$27,140.22	\$461.80				
Avg / Transport	\$798.22	\$304.09					





#### Top 10 Insurance Payers



		CHARGES				GROSS R	RECEIPTS	
	MONTH TO DA	TE	YEAR TO I	DATE	MONTH T	O DATE	YEAR TO	DATE
ENCOUNTER TYPE	Total	Percent	Total	Percent	Total	Percent	Total	Percent
MEDICARE	\$37,688	42.7%	\$324,427	46.5%	\$24,518	52.4%	\$140,885	50.1%
MEDICARE HMO	\$11,873	13.5%	\$101,343	14.5%	\$6,519	13.9%	\$37,142	13.2%
MEDICAID HMO	\$15,398	17.4%	\$100,605	14.4%	\$1,447	3.1%	\$18,152	6.5%
ANTHEM	\$8,089	9.2%	\$28,163	4.0%	\$1,072	2.3%	\$9,576	3.4%
MEDICAL MUTUAL	\$4,764	5.4%	\$26,956	3.9%	\$2,250	4.8%	\$8,180	2.9%
SELF PAY	\$5,558	6.3%	\$24,877	3.6%	\$2,466	5.3%	\$25,554	9.1%
COMMERCIAL PAPER	\$1,104	1.3%	\$22,937	3.3%	\$1,465	3.1%	\$9,060	3.2%
MEDICAID	\$1,145	1.3%	\$21,227	3.0%	\$1,078	2.3%	\$4,527	1.6%
AETNA LIFE	\$592	0.7%	\$16,552	2.4%	\$1,387	3.0%	\$6,031	2.1%
MEDICARE RAILROAD	\$0	0.0%	\$6,213	0.9%	\$0	0.0%	\$2,501	0.9%
Others	\$2,047	2.3%	\$23,766	3.4%	\$4,593	9.8%	\$19,507	6.9%
Total	\$8	8,257	\$69	7,065	s	46,795	\$28	1,115

EXECUTIVE SUMMARY

## EMS Receipts for the Month

	Kiles					
Run Number	Svc Dt	Patient Name	Chg Amnt	Payment Dt	Rct/Ref Amnt	Transp Bal
2015678	06/29/2015	AGLER, GARY	\$879.41	10/22/2015	-\$349.00	\$89.04
2015979	09/11/2015	ANDERSON, NANCY	\$592.13	10/14/2015	-\$300.99	\$76.79
2015754	07/17/2015	ANDERSON, THERESA M	\$872.47	10/09/2015	-\$17.58	\$0.00
2015891	08/18/2015	ARMBRUSTER, MAVIS	\$590.74	10/31/2015	-\$300.12	\$76.57
2015509	05/17/2015	ARMSTRONG, JOHN B	\$879.41	10/20/2015	-\$50.00	\$200.00
	05/07/2015	ARPS, NANCY J	\$608.77	10/31/2015	-\$31.88	\$0.00
20151060	09/28/2015	AYERS,LOWELL D	\$1,423.11	10/26/2015	-\$495.92	\$126.51
2015975	09/09/2015	BABCOCK, SALLY L	\$883.57	10/09/2015	-\$426.10	\$18.11
20151070	09/30/2015	BADEN, TERRY	\$622.64	10/26/2015	-\$319.98	\$81.63
2015620	06/15/2015	BADEN, TERRY	\$610.16	10/22/2015	-\$312.21	\$79.65
2015638	06/18/2015	BADEN, TERRY	\$909.92	10/14/2015	-\$93.88	\$0.00
2015679	06/29/2015	BADEN, TERRY	\$635.12	10/22/2015	-\$327.75	\$83.61
20151075	09/30/2015	BADENHOP, DELORES M	\$932.11	10/20/2015	-\$232.26	\$250.00
2015967	09/06/2015	BARRETT, CAROL J	\$894.66	10/14/2015	-\$358.49	\$91.46
2015967	09/06/2015	BARRETT, CAROL J	\$894.66	10/26/2015	-\$91.46	\$0.00
20151043	09/24/2015	BEARD, RON	\$891.89	10/26/2015	-\$356.77	\$91.02
2015497	05/14/2015	BEARLY, ESTHER	\$880.79	10/26/2015	-\$349.86	\$89.26
2015889	08/18/2015	BEHNFELDT, RUTH	\$586.58	10/07/2015	-\$297.53	\$75.91
2015889	08/18/2015	BEHNFELDT, RUTH	\$586.58	10/20/2015	-\$75.91	\$0.00
2015965	09/06/2015	BOOZE, EDWARD	\$607.38	10/14/2015	-\$310.48	\$79.21
2015987	09/13/2015	BORCK, GLENDA M	\$898.82	10/14/2015	-\$433.32	\$18.42
2015793	07/26/2015	BOSTLEMAN, LORNA	\$585.19	10/19/2015	-\$302.31	\$68.86
2015937	08/30/2015	BOSTLEMAN, LORNA	\$590.74	10/07/2015	-\$304.46	\$77.68
2015943	08/31/2015	BRANDT, NORBERT H	\$880.79	10/22/2015	-\$349.86	\$89.26
2015961	09/04/2015	BRANDT, NORBERT H	\$590.74	10/22/2015	-\$198.91	\$50.75
2015969	09/07/2015	BRUBAKER, KENNETH H	\$878.02	10/14/2015	-\$348.14	\$88.82
2015969	09/07/2015	BRUBAKER, KENNETH H	\$878.02	10/28/2015	-\$88.82	\$0.00
20151015	09/21/2015	BUCKMASTER, BRUCE	\$883.57	10/22/2015	-\$351.60	\$89.70
- 20151019	09/21/2015	BUCKMASTER, BRUCE	\$1,031.81	10/22/2015	-\$420.75	\$107.34
2015662	06/25/2015	BUCKMASTER, BRUCE	\$890.50	10/22/2015	-\$355.91	\$90.80
2015897	08/20/2015	CARPENTER, SHIRLEY L	\$900.21	10/12/2015	-\$1.48	\$90.86
20141213	11/19/2014	CASE, MARIE A	\$863.17	10/29/2015	-\$25.00	\$75.00
20151030	09/23/2015	CLARK,BARBARA L	\$887.73	10/26/2015	-\$171.43	\$0.00
20151023	09/22/2015	COCHRAN, ASHLEY E	\$1,430.05	10/29/2015	-\$560.74	\$0.00
20151008	09/20/2015	COCKE, PATRICIA A	\$897.44	10/14/2015	-\$360.23	\$91.90
2015925	08/27/2015	CORDES, MARGARET A	\$879.41	10/07/2015	-\$349.00	\$89.04
2015925	08/27/2015	CORDES, MARGARET A	\$879.41	10/20/2015	-\$89.04	\$0.00
2015957	09/03/2015	CORDES,WILFRED	\$880.79	10/14/2015	-\$349.86	\$89.26
2015957	09/03/2015	CORDES,WILFRED	\$880.79	10/28/2015	-\$89.26	\$0.00
2014890	08/18/2014	CREAGER, MARY G	\$875.48	10/26/2015	-\$513.02	-\$513.02
2015443	05/01/2015	CRUZ,LINA B	\$582.42	10/28/2015	-\$250.00	\$0.00
2014787	07/24/2014	DAVIS,RANDALL L	\$856.33	10/08/2015	-\$50.00	\$456.33
20151069	09/30/2015	DIAZ, TAMMY	\$861.38	10/15/2015	-\$168.49	\$0.00
2015676	06/28/2015	DICKMAN,NORMA I	\$571.32	10/31/2015	-\$104.91	\$250.00
2015778	07/22/2015	DIETRICH, JAMES J	\$615.71	10/07/2015	-\$16.10	\$0.00
2015982	09/12/2015	DIXON,DAVID	\$579.64	10/14/2015	-\$293.21	\$74.81
2015991	09/14/2015	DIXON,DAVID	\$579.64	10/14/2015	-\$293.21	\$74.81
20151039	09/24/2015	DOAN, JAMES	\$878.02	10/26/2015	-\$348.14	\$88.82
2015792	07/26/2015	DONNELLY, HELEN	\$585.19	10/07/2015	-\$75.69	\$0.00
2015934	08/29/2015	DUNCAN, AILEEN	\$890.50	10/07/2015	-\$355.91	\$90.80
2015934	08/29/2015	DUNCAN,AILEEN	\$890.50	10/19/2015	-\$46.13	\$44.67
2015981	09/12/2015	DURHAM,KENNETH	\$939.05	10/14/2015	-\$386.12	\$98.51
2015981	09/12/2015	DURHAM, KENNETH	\$939.05	10/26/2015	-\$98.51	\$0.00
20151034	09/24/2015	DURHAM, LEONA B	\$578.26	10/20/2015	-\$350.83	\$14.92
20151022	09/22/2015	EBERLY, PATRICIA A	\$586.58	10/26/2015	-\$297.53	\$75.91
20151055	09/26/2015	ENGLAND, PATRICIA	\$590.74	10/26/2015	-\$300.12	\$76.57
2015516	05/18/2015	EVEARITT, KAIDYN	\$880.79	10/26/2015	-\$169.96	\$0.00
2015181	02/12/2015	FAUVER, PAMELA	\$908.53	10/19/2015	-\$440.99	-\$220.99
2015886	08/18/2015	FERGUSON, JAMES A	\$878.02	10/13/2015	-\$348.14	\$88.82
2015886	08/18/2015	FERGUSON, JAMES A	\$878.02	10/28/2015	-\$88.82	\$0.00

EXECUTIVE SUMMARY CITY OF NAPOLEON

ECUTIVE SUMIN	IARI				CITY	OF NAPOLEON
2015964	09/05/2015	FINN,CARA	\$1,221.36	10/21/2015	-\$417.89	\$190.21
2015667	06/26/2015	FLETCHER, JEFF	\$615.71	10/20/2015	-\$93.22	\$0.00
2015521	05/21/2015	FORNEY, NANCY	\$887.73	10/20/2015	-\$81.77	\$0.00
2015827	08/03/2015	FRAZIER, PAULINE	\$882.18	10/08/2015	-\$89.48	\$0.00
2015312	03/22/2015	FULLER III, CHANCY B	\$919.63	10/20/2015	-\$539.67	\$379.96
2015864	08/12/2015	GARROW, IRENE	\$889.12	10/07/2015	-\$90.58	\$0.00
2015581	06/04/2015	GOMEZ, LUZ	\$868.31	10/27/2015	-\$342.10	\$87.28
2015912	08/24/2015	GONZALES, TRENTON	\$880.79	10/31/2015	-\$847.15	\$33.64
2015258	03/07/2015	GUSTWILLER, RONALD R	\$872.47	10/13/2015	-\$87.94	\$0.00
2015970	09/08/2015	HARMON, MICHAEL	\$879.41	10/28/2015	-\$169.96	\$0.00
20141080-1	10/10/2014	HATFIELD, EUGENIA	\$577.11	10/14/2015	-\$577.11	\$0.00
2015121	01/28/2015	HAYWARD, CHRISTINE	\$862.76	10/09/2015	-\$50.00	\$268.74
2015121	01/28/2015	HAYWARD, CHRISTINE	\$862.76	10/28/2015	-\$50.00	\$218.74
2015664	06/25/2015	HECKEL, PATRICIA S	\$581.03	10/22/2015	-\$294.08	\$75.03
2015939	08/30/2015	HELBERG, MARY A	\$930.73	10/07/2015	-\$380.95	\$97.18
2015939	08/30/2015	HELBERG MARY A	\$930.73	10/19/2015	-\$97.18	\$0.00
2015939	08/30/2015	HELBERG, MARY A	\$930.73	10/26/2015	-\$97.18	-\$97.18
2015675	06/28/2015	HICKEY, LAUREEN E	\$583.81	10/22/2015	-\$295.80	\$75.47
2015852	08/10/2015	HILL, PEGGY R	\$841.96	10/20/2015	-\$50.00	\$248.20
2015729	07/10/2015	HOGREFE,BARBARA L	\$879.41	10/15/2015	-\$349.00	\$89.04
2014732	07/11/2014	HOLMES, THOMAS M	\$868.64	10/08/2015	-\$50.00	
20151032	09/23/2015	HOUSTON, RUTH	\$889.12	10/19/2015	-\$183.20	\$25.00
2015866	08/13/2015	HOWE, PAUL	\$883.57	10/13/2015	-\$351.60	\$250.00
20151010	09/20/2015	HUNKER, PATRICIA	\$865.54	10/14/2015		\$89.70
20151010	09/20/2015	HUNKER, PATRICIA	\$865.54	10/20/2015	-\$340.37	\$86.83
20151029	09/22/2015	HUNT, NICOLE		10/20/2015	-\$86.83	\$0.00
20151029	09/25/2015	JOSEPH, LESTER J	\$901.60		-\$172.90	\$0.00
20151044	08/08/2015	KAUR, BACHAN	\$880.79	10/26/2015	-\$349.86	\$89.26
2015905	08/22/2015		\$873.86	10/27/2015	-\$345.55	\$88.16
2015988	09/13/2015	KEECH, KATHRYN	\$864.15	10/07/2015	-\$331.74	\$82.93
2015870	08/14/2015	KEECH,KATHRYN	\$876.63	10/13/2015	-\$337.46	\$84.37
2015661	06/25/2015	KELSALL,CECILE	\$854.44	10/07/2015	-\$85.07	\$0.00
2015980	09/11/2015	KINDER, ASHLEY	\$576.87	10/20/2015	-\$90.28	\$0.00
2015980	09/11/2015	KLEINHENN, HAZEL	\$624.03	10/14/2015	-\$320.84	\$81.85
20151021	09/21/2015	KLEINHENN,HAZEL	\$624.03	10/28/2015	-\$81.85	\$0.00
		LANDRY,DONALD	\$882.18	10/26/2015	-\$350.73	\$89.48
20151021 20151058	09/21/2015 09/28/2015	LANDRY,DONALD	\$882.18	10/31/2015	-\$80.53	\$8.95
20151058	Colonia de la compania de la compania de la colonia de la	LANDRY, DONALD	\$872.47	10/26/2015	-\$344.69	\$87.94
20151056	09/28/2015	LANDRY, DONALD	\$872.47	10/31/2015	-\$79.14	\$8.80
	08/24/2015	LANGENHOP, LAWRENCE F	\$936.27	10/07/2015	-\$384.40	\$98.06
2015916	08/24/2015	LANGENHOP, LAWRENCE F	\$936.27	10/14/2015	-\$98.06	\$0.00
2015665	06/25/2015	LEAL,CRYSTAL	\$594.90	10/20/2015	-\$91.75	\$0.00
2015783	07/23/2015	LUDEMANN, CLARENCE	\$871.08	10/27/2015	-\$343.82	\$87.72
20141132	10/29/2014	LYDY,CHAD A	\$871.37	10/26/2015	-\$50.00	\$475.00
20141298	12/08/2014	MARTIN, JARVIS	\$876.85	10/29/2015	-\$25.00	\$751.00
2015941	08/31/2015	MENGERINK, JAMES	\$875.25	10/21/2015	-\$346.41	\$88.38
2015941	08/31/2015	MENGERINK, JAMES	\$875.25	10/31/2015	-\$88.38	\$0.00
20151002	09/18/2015	MERILLAT, DONALD D	\$1,063.71	10/22/2015	-\$433.99	\$110.71
20151046	09/25/2015	MEYER, AUSTIN J	\$1,752.58	10/27/2015	-\$316.82	\$579.21
2015882	08/17/2015	MILLER, GERALD W	\$897.44	10/12/2015	-\$438.63	\$16.35
2015958	09/03/2015	MILLER, BETTY	\$882.18	10/14/2015	-\$350.73	\$89.48
2015958	09/03/2015	MILLER, BETTY	\$882.18	10/21/2015	-\$89.48	\$0.00
20151025	09/22/2015	MILLER,LINDA L	\$851.67	10/26/2015	-\$331.74	\$84.63
2015924	08/27/2015	MILLER,LINDA L	\$571.32	10/07/2015	-\$288.04	\$73.48
2015997	09/17/2015	MILLER, LINDA L	\$569.94	10/14/2015	-\$287.18	\$73.26
2015465	05/06/2015	MORUA, JUDITH J	\$864.15	10/08/2015	-\$20.00	\$0.00
2015955	09/03/2015	MURDOCK,ALLAN	\$876.63	10/09/2015	-\$169.96	\$0.00
2015999	09/17/2015	MYERS, JOAN C	\$586.58	10/07/2015	-\$356.30	\$13.77
2015685	07/01/2015	OLSEN,BARBARA	\$891.89	10/09/2015	-\$579.73	\$312.16
20151027	09/22/2015	OVERMIER, DONELDA	\$876.63	10/26/2015	-\$347.27	\$88.60
20151053	09/26/2015	PARSONS, JENNIE	\$882.18	10/26/2015	-\$350.73	\$89.48
2015907	08/23/2015	PATTERSON, MARLENE	\$876.63	10/13/2015	-\$175.97	\$250.00
2015540	05/26/2015	PEARSON, SUSIE L	\$886.34	10/19/2015	-\$353.32	\$90.14
2015554	05/28/2015	PEARSON, SUSIE L	\$882.18	10/19/2015	-\$350.73	\$89.48
2015881	08/17/2015	PETERS,ALICE I	\$572.71	10/13/2015	-\$288.90	\$73.70
2015357	04/04/2015	PFAFF, CAROL A	\$862.76	10/13/2015	-\$338.65	\$86.39

EAL	2015743	07/14/2015	DEAEE CAROL A	#072 OC	10/12/2015		OF NAPOLEON
	2015743	09/12/2015	PFAFF,CAROL A PHILLIPS,ANGELA	\$873.86	10/13/2015	-\$345.55	\$88.16
	2015963	09/04/2015		\$861.38	10/26/2015	-\$168.49	\$0.00
	2015902	06/27/2015	POZARZYCKI,IAN M	\$898.82	10/09/2015	-\$172.90	\$0.00
	2015670-2	06/28/2015	PRIGGE, EVELYN	\$667.03	10/28/2015	-\$667.03	\$0.00
			QUINTERO, ANDREA	\$582.42	10/20/2015	-\$90.28	\$0.00
	20151050	09/25/2015	RAUCH, RUTH M	\$894.66	10/20/2015	-\$384.63	\$77.37
	20151004	09/18/2015	RAUCH, RUTH D	\$901.60	10/14/2015	-\$435.38	\$18.51
	20151052	09/25/2015	RAUCH, RUTH D	\$603.22	10/20/2015	-\$323.90	\$74.79
	2015994	09/16/2015	REBEAU, ANITA L	\$880.79	10/14/2015	-\$349.86	\$89.26
	2015910	08/23/2015	REX,RONALD	\$891.89	10/14/2015	-\$356.77	\$91.02
	2015910	08/23/2015	REX,RONALD	\$891.89	10/26/2015	-\$91.02	\$0.00
	2015306	03/20/2015	RIKER,MARY A	\$586.58	10/20/2015	-\$77.14	\$0.00
	20151042	09/24/2015	RILEY,O JUNE	\$1,402.31	10/26/2015	-\$487.29	\$124.31
	2013480	05/07/2013	ROBERTSON,LINDA	\$556.49	10/09/2015	-\$10.00	\$221.89
	20151014	09/21/2015	ROBERTSON,LINDA	\$569.94	10/22/2015	-\$287.18	\$73.26
	2015869	08/14/2015	RODENBERGER, EVELYN	\$590.74	10/29/2015	-\$76.57	\$0.00
	2015973	09/08/2015	RODENBERGER, EVELYN	\$590.74	10/14/2015	-\$300.12	\$76.57
	2015624-1	06/15/2015	RODRIGUEZ,JOE	\$583.81	10/08/2015	-\$583.81	\$0.00
	2015903	08/22/2015	ROOK-SLOAN, MARLENE	\$1,203.33	10/07/2015	-\$490.66	\$125.18
	20151056	09/27/2015	RUETZ, ALFRED	\$894.66	10/26/2015	-\$358.49	\$91.46
	2015915	08/24/2015	SAUNDERS, BERNICE M	\$568.55	10/07/2015	-\$286.32	\$73.04
	2015926	08/27/2015	SAUNDERS, BERNICE M	\$569.94	10/07/2015	-\$287.18	\$73.26
	2015640	06/19/2015	SCARBERRY,CLARA	\$872.47	10/22/2015	-\$344.69	\$87.94
	2015974	09/08/2015	SCHWIEBERT, SHERRIE	\$876.63	10/09/2015	-\$169.96	\$0.00
	2015782	07/23/2015	SHORT,IRENE	\$873.86	10/27/2015	-\$345.55	\$88.16
	2015733	07/11/2015	SIGG,DONALD	\$589.35	10/21/2015	-\$299.25	\$76.35
	2015436	04/29/2015	SMITH,CHAD	\$861.38	10/27/2015	-\$418.74	\$0.00
	20151009	09/20/2015	SMITH, BETTY L	\$875.25	10/13/2015	-\$875.25	\$0.00
	2015798	07/27/2015	SONNENBERG, FRANCES	\$882.18	10/19/2015	-\$443.85	\$0.00
	2015772	07/21/2015	SONNENBERG, VICTOR W	\$882.18	10/19/2015	-\$17.89	
	20141038	10/02/2014	SPEARS, NANCY M	\$871.37	10/26/2015	-\$423.69	\$0.00
	2015475	05/08/2015	SPURLOCK, JAMES W				\$0.00
	2015475	06/17/2015		\$883.57	10/19/2015	-\$351.60	\$89.70
			STAHL, JOYCE E	\$873.86	10/26/2015	-\$433.05	\$0.00
	20141384	12/29/2014	TAJKLIK,WILMA	\$879.58	10/09/2015	-\$25.00	\$0.00
	2015992	09/14/2015	THAYER, SUSANNE E	\$866.92	10/22/2015	-\$168.74	\$250.00
	20151038	09/24/2015	THOMPSON,RYDER	\$873.86	10/26/2015	-\$169.96	\$0.00
	2015995	09/17/2015	TIMBS,ALVIN	\$871.08	10/14/2015	-\$412.60	\$17.54
	20151065	09/28/2015	TREVINO,BEATRICE	\$594.90	10/28/2015	-\$378.39	\$0.00
	2015904	08/22/2015	VANDENBROEK, JACQUELINE M	\$894.66	10/21/2015	-\$358.49	\$91.46
	2015885	08/17/2015	VON DEYLEN, CONNIE R	\$859.99	10/07/2015	-\$176.15	\$250.00
	2015996	09/17/2015	VON DEYLEN, CONNIE R	\$873.86	10/20/2015	-\$431.94	\$0.00
	2015520	05/21/2015	VONDEYLEN, HAROLD H	\$884.95	10/15/2015	-\$352.46	\$89.92
	2014226	02/27/2014	WEIRAUCH, CHRIS	\$556.49	10/31/2015	-\$25.00	\$56.49
	20141333	12/14/2014	WELLINGTON, ROBERT	\$856.33	10/08/2015	-\$848.99	\$7.34
	2015732	07/10/2015	WENNER, RODNEY	\$585.19	10/14/2015	-\$25.00	\$225.00
	2015807	07/28/2015	WESCHE, GREGORY L	\$875.25	10/19/2015	-\$84.37	\$0.00
	20151017	09/21/2015	WULF, JAMES M	\$887.73	10/28/2015	-\$887.73	\$0.00
	2015797	07/26/2015	YARNELL, JANE	\$893.28	10/07/2015	-\$81.77	\$0.00
	2015832	08/04/2015	ZELLERS, JEAN A	\$882.18	10/08/2015	-\$90.58	\$0.00
	Total Re	ceipt Count:	174	Net Receipt	Amount:	-\$46,795.07	Management control
	TOTAL RE	cerpt count.	117	Met Meceipt	Amount.	-940,135.01	

## 6 Month Charge/Receipt Summary by Payer

		CHA	RGES						GRO	SS RECEI	PTS		
May	Jun	Jul	Aug	Sep	Oct	Average	May	Jun	Jul	Aug	Sep	Oct	Averag
MEDICARE													
\$11,792	\$46,721	\$24,561	\$33,405	\$40,473	\$37,688	\$32,440	\$21,881	\$9,239	\$11,700	\$10,795	\$13,130	\$24,518	\$15,210
MEDICAID :	нмо					0.77257.1726		LEKER BEST		\$10,775	\$15,150	324,316	313,210
\$4,374	\$5,560	\$13,171	\$13,331	\$8,080	\$15,398	\$9,986	\$2,755	\$1,537	\$1,137	\$2,759	\$2,471	\$1,447	\$2,018
MEDICARE	нмо					The Septiment Land	A District Control of the Control of	ALL PROPERTY.		02,137	42,171	31,447	32,010
\$1,910	\$7,964	\$8,479	\$11,563	\$12,009	\$11,873	\$8,966	\$2,605	\$4,739	\$1,683	\$4,278	\$2,752	\$6,519	\$3,763
SELF PAY									delication.	41,270	WAA	90,517	33,703
\$1,949	\$6,384	-\$638	\$7,145	\$6,451	\$5,558	\$4,475	\$1,083	\$3,325	\$4,156	\$542	\$3,045	\$2,466	\$2,436
ANTHEM										9342	40,010	32,400	32,430
\$0	\$4,462	\$2,491	\$3,514	\$0	\$8,089	\$3,093	\$80	\$524	\$1,357	\$1,844	\$1,197	\$1,072	\$1,012
COMMERCI	IAL PAPER										Marie Salan		01,012
\$162	\$2,692	\$4,726	\$1,830	\$6,426	\$1,104	\$2,823	\$1,620	\$564	\$196	\$1,325	\$1,352	\$1,465	\$1,087
MEDICAL N	IUTUAL									,			0.,00
\$0	\$4,163	-\$290	\$5,306	\$2,962	\$4,764	\$2,817	\$300	\$0	\$1,311	-\$88	\$1,539	\$2,250	\$885
MEDICAID													
\$1,150	\$1,795	\$2,653	\$4,195	\$3,560	\$1,145	\$2,416	\$190	\$721	\$170	\$260	\$0	\$1,078	\$403
AETNA LIFE	3											24 Liverage	and the same
\$0	-\$27	\$1,763	\$2,987	\$3,181	\$592	\$1,416	\$1,817	\$0	\$1,210	\$505	\$408	\$1,387	\$888
AUTO INSUI	RANCE												
\$0	\$0	\$1,750	\$1,765	\$0	\$2,721	\$1,039	\$0	\$0	\$0	\$1,180	\$878	\$2,382	\$740
Others											STATE OF THE	DOZ SANIVARIA	
\$1,528	\$4,973	\$3,235	\$2,678	\$5,867	-\$674	\$2,934	\$1,170	\$1,977	\$3,334	\$2,361	\$1,204	\$2,212	\$2,043
tals	\$84,688		\$87,719		\$88,257			\$22,626		\$25,761		\$46,795	
\$22,865		\$61,902		\$89,009		\$72,407	\$33,502		\$26,252		\$27,976		\$30,485

## EMS Runs by Post Date

			01	D			
	_		Chg	Base	N. 4.11	T-1-1	
Run Date	Run#	Patient Name	Code	Charge	Mileage	Total	
09/02/2015	2015952	DIAZ,JOEL	ALS1	\$833.64	\$452.16	\$1,285.80	
09/14/2015	2015989	ANDRZEJAK, CINDY K	ALS1	\$833.64	\$454.93	\$1,288.57	
09/21/2015	20151021	LANDRY,DONALD	ALS1	\$833.64	\$48.54	\$882.18	
09/22/2015	20151022	EBERLY, PATRICIA A	BLS	\$542.20	\$44.38	\$586.58	
09/22/2015	20151029	HUNT, NICOLE	ALS1	\$833.64	\$67.96	\$901.60	
09/22/2015	20151027	OVERMIER, DONELDA	ALS1	\$833.64	\$42.99	\$876.63	
09/22/2015	20151028	SMITH, KAREN	BLS	\$542.20	\$13.87	\$556.07	
09/22/2015	20151023	COCHRAN, ASHLEY E	BLS	\$833.64	\$596.41	\$1,430.05	
09/22/2015	20151025	MILLER, LINDA L	ALS1	\$833.64	\$18.03	\$851.67	
09/23/2015	20151030	CLARK, BARBARA L	ALS1	\$833.64	\$54.09	\$887.73	
09/23/2015	20151032	HOUSTON,RUTH	ALS1	\$833.64	\$55.48	\$889.12	
09/23/2015	20151031	BECHTOL, MELANIE	BLS	\$542.20	\$443.84	\$986.04	
09/24/2015	20151031	BEARD, RON	ALS1	\$833.64	\$58.25	\$891.89	
		•	BLS	\$542.20	\$38.83	\$581.03	
09/24/2015	20151037	MYERS, JOAN C	BLS	\$833.64	\$550.63	\$1,384.27	
09/24/2015	20151036	LASLEY, BRITTNEY			\$61.02		
09/24/2015	20151035	MARCH, GARY L	ALS1	\$833.64		\$894.66	
09/24/2015	20151042	RILEY,O JUNE	ALS1	\$833.64	\$568.67	\$1,402.31	
09/24/2015	20151041	HUNKER,PATRICIA	BLS	\$542.20	\$305.14	\$847.34	
09/24/2015	20151039	DOAN,JAMES	ALS1	\$833.64	\$44.38	\$878.02	
09/24/2015	20151038	THOMPSON, RYDER	ALS1	\$833.64	\$40.22	\$873.86	
09/24/2015	20151034	DURHAM, LEONA B	BLS	\$542.20	\$36.06	\$578.26	
09/25/2015	20151044	JOSEPH, LESTER J	ALS1	\$833.64	\$47.15	\$880.79	
09/25/2015	20151050	RAUCH, RUTH M	ALS1	\$833.64	\$61.02	\$894.66	
09/25/2015	20151046	MEYER, AUSTIN J	ALS2	\$1,160.34	\$592.24	\$1,752.58	
09/25/2015	20151048	JOHNSON, RALPH	ALS1	\$833.64	\$33.28	\$866.92	
09/25/2015	20151051	JOHNSON,RALPH	ALS1	\$833.64	\$567.28	\$1,400.92	
09/25/2015	20151052	RAUCH,RUTH_D	BLS	\$542.20	\$61.02	\$603.22	
09/26/2015	20151055	ENGLAND, PATRICIA	BLS	\$542.20	\$48.54	\$590.74	
	20151053	HOGREFE, MARCELLA J	BLS	\$542.20	\$47.15	\$589.35	
09/26/2015			ALS1	\$833.64	\$48.54	\$882.18	
09/26/2015	20151053	PARSONS, JENNIE	BLS		\$41.61	\$583.81	
09/27/2015	20151057	VALLIER, DANIELLE C		\$542.20			
09/27/2015	20151056	RUETZ,ALFRED	ALS1	\$833.64	\$61.02	\$894.66	
09/28/2015	20151061	DUNCAN,AILEEN	ALS1	\$833.64	\$471.58	\$1,305.22	
09/28/2015	20151058	LANDRY,DONALD	ALS1	\$833.64	\$38.83	\$872.47	
09/28/2015	20151059	PHILLIPS,ZACHARIAH	ALS1	\$833.64	\$29.12	\$862.76	
09/28/2015	20151060	AYERS,LOWELL D	ALS1	\$833.64	\$589.47	\$1,423.11	
09/28/2015	20151064	STITES,ALICE	ALS1	\$833.64	\$84.60	\$918.24	
09/28/2015	20151065	TREVINO, BEATRICE	BLS	\$542.20	\$52.70	\$594.90	
09/28/2015	20151063	GILBERT, SHAWN M	BLS	\$833.64	\$735.11	\$1,568.75	
09/29/2015	20151066	SKIVER,SCOTT	BLS	\$542.20	\$710.14	\$1,252.34	
09/29/2015	20151067	IFFLAND, JODI	ALS1	\$833.64	\$47.15	\$880.79	
09/30/2015	20151070	BADEN, TERRY	BLS	\$542.20	\$80.44	\$622.64	
09/30/2015	20151074	BADEN, TERRY	BLS	\$542.20	\$460.48	\$1,002.68	
09/30/2015	20151075	BADENHOP, DELORES M	ALS1	\$833.64	\$98.47	\$932.11	
09/30/2015	20151069	DIAZ,TAMMY	ALS1	\$833.64	\$27.74	\$861.38	
09/30/2015	20151071	DIAZ,TAMMY	ALS1	\$833.64	\$249.66	\$1,083.30	
09/30/2015	20151068	DARR, ADALENE	ALS1	\$833.64	\$51.31	\$884.95	
09/30/2015	20151073	WESTHOVEN, MATTHEW	ALS1	\$833.64	\$518.73	\$1,352.37	
		RODENBERGER, EVELYN	BLS	\$542.20	\$47.15	\$589.35	
10/01/2015	20151076				\$576.99	\$1,410.63	
10/01/2015	20151079	RODENBERGER, EVELYN	BLS	\$833.64 \$833.64	\$61.02	\$894.66	
10/01/2015	20151077	HEATH, DEREK	ALS1			( * 1000 OF - 1000 OF 1200	
10/01/2015	20151081	GALLAGHER, DOROTHY A	ALS1	\$833.64	\$38.83	\$872.47	
10/02/2015	20151087	BRENNEMAN, CHESTER L	ALS1	\$833.64	\$41.61	\$875.25	
10/02/2015	20151085	PAYNE,MARK E	ALS1	\$833.64	\$586.70	\$1,420.34	
10/02/2015	20151086	DURHAM, LEONA B	BLS	\$542.20	\$41.61	\$583.81	
10/03/2015	20151095	DYER,PAUL A	ALS1	\$833.64	\$58.25	\$891.89	
10/03/2015	20151088	PHILLIPS,ZACHARIAH	ALS1	\$833.64	\$31.90	\$865.54	
10/03/2015	20151091	BELCHER, ROBBEN	ALS1	\$833.64	\$48.54	\$882.18	
Page 7 of 10			11/6/2015			E47	
			5				

EXECUTIVE	E SUMMARY					CITY OF NAPOLEON
10/03/2015	20151096	BACON, ARLYCE	ALS2	\$1,160.34	\$44.38	\$1,204.72
10/03/2015	20151092	MILLER, LINDA L	BLS	\$542.20	\$27.74	\$569.94
10/04/2015	20151104	GOSS, JUDITH A	ALS1	\$833.64	\$48.54	\$882.18
10/04/2015	20151102	YOUNG, CAROLYN J	ALS1	\$833.64	\$72.12	\$905.76
.0/04/2015	20151103	BRANDT, NORBERT H	BLS	\$542.20	\$47.15	\$589.35
10/04/2015	20151098	TREVINO, BEATRICE	ALS1	\$833.64	\$38.83	\$872.47
10/04/2015	20151100	CLINE, ANTHONY	BLS	\$542.20	\$31.90	\$574.10
10/04/2015	20151099	RAY, CASANDRA	ALS1	\$833.64	\$42.99	\$876.63
10/04/2015	20151105	BUCHHOLZ, MELISSA	ALS1	\$833.64	\$38.83	\$872.47
10/04/2015	20151097	MILLER, LINDA L	ALS1	\$833.64	\$27.74	\$861.38
10/05/2015	20151110	LATTA, SUSAN	ALS1	\$833.64	\$73.51	\$907.15
10/05/2015	20151108	THOMPSON, RYDER	BLS	\$542.20	\$30.51	\$572.71
10/05/2015	20151109	BEHNFELDT, CHRISTINE	ALS1	\$833.64	\$97.09	\$930.73
10/06/2015	20151111	SCHWIEBERT, LORIE	ALS1	\$833.64	\$54.09	\$887.73
10/06/2015	20151115	CREAGER, RALPH J	ALS1	\$833.64	\$47.15	\$880.79
10/07/2015	20151124	OVERMIER, DONELDA	ALS1	\$833.64	\$44.38	\$878.02
10/07/2015	20151121	TIETJE,ROBERT	ALS1	\$833.64	\$73.51	\$907.15
10/07/2015	20151119	JOHNSON, TIMOTHY T	BLS	\$542.20	\$38.83	\$581.03
10/07/2015	20151120	PEREZ, ESPERANZA	ALS1	\$833.64	\$61.02	\$894.66
10/07/2015	20151116	HAHN, RUTH A	ALS1	\$833.64	\$54.09	\$887.73
10/08/2015	20151126	GUSTWILLER, RONALD R	BLS	\$542.20	\$67.96	\$610.16
10/08/2015	20151125	SUBER, JOHN R	BLS	\$542.20	\$540.93	\$1,083.13
10/09/2015	20151131	FARQUHARSON, RUBY J	BLS	\$542.20	\$48.54	\$590.74
10/09/2015	20151128	GUSTWILLER, RONALD R	BLS	\$542.20	\$41.61	\$583.81
10/09/2015	20151129	GUSTWILLER, RONALD R	ALS1	\$833.64	\$65.18	\$898.82
10/09/2015	20151137	ALVARADO, TAMMY S	BLS	\$542.20	\$52.70	\$594.90
10/09/2015	20151136	MUNCY, WILLIAM	ALS1	\$833.64	\$54.09	\$887.73
10/09/2015	20151135	DOAN, JAMES	ALS1	\$833.64	\$41.61	\$875.25
10/09/2015	20151132	GUBERNATH, KATHLEEN	ALS1	\$833.64	\$65.18	\$898.82
10/09/2015	20151127	TREVINO, BEATRICE	ALS1	\$833.64	\$40.22	\$873.86
10/09/2015	20151130	HINTZ,EMMA K	BLS	\$542.20	\$565.89	\$1,108.09
10/09/2015	20151134	GRANT, TONY J	ALS1	\$833.64	\$33.28	\$866.92
0/10/2015	20151141	EKSTRAND, JAMES M	ALS1	\$833.64	\$59.64	\$893.28
10/10/2015	20151139	VALLIER, DANIELLE C	BLS	\$542.20	\$37.44	\$579.64
10/10/2015	20151140	PHILLIPS, ZACHARIAH	BLS	\$542.20	\$16.64	\$558.84
10/10/2015	20151138	HUFF,ANELLA J	ALS1	\$833.64	\$55.48	\$889.12
10/11/2015	20151144	LAMMY, CAROLYN	ALS1	\$833.64	\$58.25	\$891.89
10/11/2015	20151146	BROWN,LOIS	BLS	\$542.20	\$48.54	\$590.74
10/11/2015	20151148	SPEAKS,LAURA	BLS	\$542.20	\$37.44	\$579.64
10/11/2015	20151142-1	MOTTER, JAMIE L	BLS	\$542.20	\$51.31	\$593.51
10/11/2015	20151143	MILLER, SUZETTE R	ALS1	\$833.64	\$40.22	\$873.86

Mileage Charges and Receipts Summary

\$73,857.68

\$14,399.41

		Month	to Date		
Charges	<u>ALS1</u> \$9,604.70	<u>ALS2</u> \$636.62	<u>BLS</u> \$4,158.09	<u>Other</u> \$0.00	<u>Totals</u> <b>\$14,399.41</b>
Receipts	\$3,369.69	\$287.73	\$1,147.76	\$547.55	\$5,352.73
		Year to	<u>Date</u>		
Charges	<u>ALS1</u> \$36,537.30	<u>ALS2</u> \$1,515.92	<u>BLS</u> \$18,169.64	<u>Other</u> \$0.00	<u>Totals</u> \$56,222.86
Receipts	\$16,185.56	\$563.31	\$7,796.76	\$635.43	\$25,181.06

\$88,257.09

## Summary of Adjustments/Write-Offs/Discounts/Refunds

djustment Code	Description	MTD	YTD
djustments/Write-Of	ffs		
9925	REFUND REQUEST PT	\$0.00	\$876.85
9928	MEDICARE INT DEBIT	\$0.00	\$2.17
9929	INSURANCE INT DEBIT	\$1.23	\$2.57
992D	BAD DEBT RECOVERY	\$418.98	\$5,837.75
9936	DEBIT ADJUSTMENT	\$0.00	\$5,140.47
9937	SMALL BALANCE DEBIT	\$0.00	\$19.03
9940	CREDIT ADJUSTMENT	\$0.00	-\$5,117.45
9948	BAD DEBT WRITEOFF	-\$7,122.73	-\$64,876.27
9952	W/O SMALL BALANCE	\$0.00	\$0.35
9955	W/O BEYOND FILE LMT	\$0.00	-\$1,741.36
		-\$6,702.52	-\$59,855.89
iscounts			
9906	DISALLOW, MEDICAID	-\$3,598.82	-\$28,579.43
9907	DISALLOW, ANTHEM	-\$3,331.82	-\$24,749.30
9908	DISALLOW, MEDICARE	-\$27,188.94	-\$148,509.16
9909	DISALLOW, MCR 2%	-\$622.71	-\$3,399.30
9911	DISALLOW, U.H.C.	\$0.00	-\$10,687.26
9912	DISALLOW, INSURANCE	-\$10,622.83	-\$80,845.01
9917	DISALLOW, WORK COMP	\$0.00	-\$1,504.89
991H	DISALLOW, AETNA	-\$430.66	-\$6,258.71
9911	DISALLOW, MMO	-\$2,386.85	-\$9,492.58
		-\$48,182.63	-\$314,025.64
Refunds		00.00	¢2 517 04
0051	REFUND PATIENT	\$0.00	\$3,517.84
0052	REFUND INSURANCE CO	\$0.00	\$2,023.74
		\$0.00	\$5,541.58

		Alte	Aging Sur	mmary				
	0-30	31-60	61-90	91-120	121-150	151-180	181+	Tot
AETNA LIFE (AE)	\$2,886.32	\$878.02	\$882.18	\$0.00	\$0.00	\$0.00	\$3,641.80	\$8,288
ANTHEM (AM)	\$4,579.94	\$110.71	\$924.14	\$0.00	\$0.00	\$0.00	\$3,771.41	\$9,386
AUTO INSURANCE (AU)	\$583.81	\$0.00	\$0.00	\$872.47	\$0.00	-\$332.42	\$4,446.54	\$5,570
COMMERCIAL ELECTRONIC (CE)	\$0.00	\$826.87	\$0.00	\$0.00	\$0.00	\$0.00	\$919.80	\$1,746
CIGNA (CG)	\$0.00	\$0.00	-\$891.89	\$0.00	\$179.62	\$0.00	\$292.28	-\$419
COMMERCIAL PAPER (CP)	\$4,971.16	\$6,719.27	\$1,847.86	\$759.98	\$1,069.95	\$0.00	\$12,315.55	\$27,683
MEDICAID HMO (DH)	\$14,219.46	\$1,489.56	\$2,611.87	\$0.00	\$0.00	\$0.00	\$2,895.53	\$21,216
MEDICAID (DO)	\$1,801.35	\$930.73	\$2,935.28	\$1,526.33	\$1,318.31	\$174.42	\$4,926.21	\$13,612
MEDICARE HMO (MH)	\$8,668.61	\$651.76	\$250.00	\$58.25	\$90.58	\$0.00	\$5,256.65	\$14,975
MEDICAL MUTUAL (MM)	\$3,460.71	\$0.00	\$0.00	\$0.00	\$2.86	\$0.00	\$176.54	\$3,640
MEDICARE (MO)	\$25,152.50	\$9,416.58	\$1,941.07	\$166.49	\$1,140.32	\$160.32	\$27,865.17	\$65,842.
MEDICARE RAILROAD (MR)	\$0.00	\$0.00	\$0.00	\$0.00	\$0.00	\$0.00	\$7,429.38	\$7,429
NURSING HOME MEDICAID (NH)	\$0.00	\$0.00	\$0.00	\$0.00	\$0.00	\$0.00	\$557.95	\$557.
SELF PAY (SP)	\$11,703.36	\$10,485.10	\$13,072.37	\$4,119.66	\$7,623.38	\$893.28	\$8,150.97	\$56,048.
SUMMACARE (SU)	\$0.00	\$880.79	\$0.00	\$0.00	\$0.00	\$0.00	\$53.63	\$934.
RICARE (TR)	\$89.26	\$0.00	\$0.00	\$0.00	\$179.62	\$0.00	\$0.00	\$268.
UNITED HEALTH CARE (UH)	\$1,108.09	\$0.00	\$0.00	\$0.00	\$0.00	\$0.00	\$0.00	\$1,108.
VORKERS COMPENSATION (WC)	\$0.00	\$0.00	\$0.00	\$0.00	\$0.00	\$0.00	\$2,171.34	\$2,171
	\$79,224.57	\$32,389.39	\$23,572.88	\$7,503.18	\$11,604.64	\$895.60	\$84,870.75	\$240,061.



CITY OF NAPOLEON

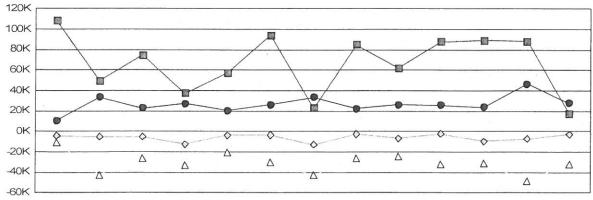
FIRE/EMS FINANCE OFFICER SUMMARY

November 2015

EFO1

#### Client Summary

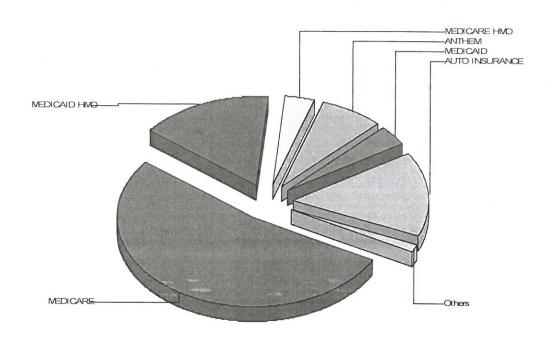
Post Month	Gross Charges	Gross Receipts	Refunds	Net Receipts	Adjustments /	Aging Balance	Transports
November 2014	\$108,230.18	\$10,926.54	\$0.00	\$10,926.54	-\$14,584.77	\$223,911.10	141
December 2014	\$49,597.33	\$33,641.21	\$0.00	\$33,641.21	-\$47,416.53	\$192,450.69	64
January 2015	\$74,564.80	\$22,977.38	\$0.00	\$22,977.38	-\$30,421.53	\$213,616.58	96
February 2015	\$37,236.28	\$28,660.86	\$1,278.08	\$27,382.78	-\$41,296.06	\$182,174.02	46
March 2015	\$57,005.50	\$20,291.50	\$0.00	\$20,291.50	-\$24,397.17	\$194,490.85	72
April 2015	\$93,818.09	\$26,272.41	\$0.00	\$26,272.41	-\$35,034.56	\$227,001.97	119
May 2015	\$22,865.05	\$33,502.12	\$0.00	\$33,502.12	-\$55,554.46	\$160,810.44	31
June 2015	\$84,687.51	\$22,626.41	\$0.00	\$22,626.41	-\$27,839.77	\$195,031.77	105
July 2015	\$61,901.85	\$26,252.03	\$0.00	\$26,252.03	-\$29,382.53	\$201,299.06	79
August 2015	\$87,719.48	\$25,761.06	\$0.00	\$25,761.06	-\$34,305.20	\$228,952.28	108
September 2015	\$89,009.49	\$27,976.03	\$4,263.50	\$23,712.53	-\$40,765.10	\$253,484.14	111
October 2015	\$88,257.09	\$46,795.07	\$0.00	\$46,795.07	-\$54,885.15	\$240,061.01	99
November 2015	\$17,164.26	\$27,634.02 DK	\$0.00	\$27,634.02	-\$33,992.47	\$195,598.78	20
Total	\$763,826.73	\$342,390.10 MM	\$5,541.58	\$336,848.52	-\$455,290.53		950
Avg / Month	\$63,652.23	\$28,532.51	\$461.80				
Avg / Transport	\$804.03	\$360.41					



△ Sum of @Discounts

11/2014 1/2014 1/2015 2/2015 3/2015 4/2015 5/2015 6/2015 7/2015 8/2015 9/2015 10/2015 11/2015

## Top 10 Insurance Payers



	ļ	CHAR	GES			GROSS R	ECEIPTS	
	MONTH TO DA	ATE	YEAR TO I	DATE	MONTH T	O DATE	YEAR TO	DATE
COUNTER TYPE	Total	Percent	Total	Percent	Total	Percent	Total	Percent
MEDICARE	\$12,538	73.0%	\$336,964	47.2%	\$12,528	45.3%	\$153,413	49.7%
MEDICAID HMO	\$3,789	22.1%	\$104,394	14.6%	\$1,661	6.0%	\$19,814	6.4%
MEDICARE HMO	\$900	5.2%	\$102,243	14.3%	\$2,490	9.0%	\$39,632	12.8%
ANTHEM	\$1,762	10.3%	\$29,924	4.2%	\$1,635	5.9%	\$11,211	3.6%
MEDICAL MUTUAL	\$0	0.0%	\$26,956	3.8%	\$995	3.6%	\$9,175	3.0%
MEDICAID	\$864	5.0%	\$22,091	3.1%	\$168	0.6%	\$4,696	1.5%
COMMERCIAL PAPER	-\$1,058	-6.2%	\$21,879	3.1%	\$2,299	8.3%	\$11,359	3.7%
SELF PAY	-\$4,714	-27.5%	\$20,163	2.8%	\$3,441	12.5%	\$28,995	9.4%
AETNA LIFE	-\$878	-5.1%	\$15,674	2.2%	\$1,110	4.0%	\$7,141	2.3%
AUTO INSURANCE	\$3,635	21.2%	\$9,576	1.3%	\$947	3.4%	\$6,459	2.1%
Others	\$326	1.9%	\$24,364	3.4%	\$359	1.3%	\$16,854	5.5%
Total	\$1	7,164	\$71	4,229	s	27,634	\$30	8,749

## EMS Receipts for the Month

	**#					1992
Run Number	Sve Dt	Patient Name	Chg Amnt	Payment Dt	Rct/Ref Amnt	Transp Bal
2015434	04/28/2015	ALLEN, AUDREY	\$594.90	11/09/2015	-\$91.75	\$0.00
2015453	05/03/2015	ALLEN, JOHN D	\$872.47	11/10/2015	-\$344.69	\$87.94
2015453	05/03/2015	ALLEN, JOHN D	\$872.47	11/23/2015	-\$87.94	\$0.00
20151137	10/09/2015	ALVARADO, TAMMY S	\$594.90	11/20/2015	-\$302.71	\$77.23
2015979	09/11/2015	ANDERSON, NANCY	\$592.13	11/10/2015	-\$76.79	\$0.00
2015891	08/18/2015	ARMBRUSTER, MAVIS	\$590.74	11/17/2015	-\$76.57	\$0.00
20151060	09/28/2015	AYERS,LOWELL D	\$1,423.11	11/09/2015	-\$126.51	\$0.00
2015975	09/09/2015	BABCOCK, SALLY L	\$883.57	11/17/2015	-\$18.11	\$0.00
20151070	09/30/2015	BADEN, TERRY	\$622.64	11/30/2015	-\$81.63	\$0.00
2015620	06/15/2015	BADEN, TERRY	\$610.16	11/30/2015	-\$79.65	\$0.00
2015679	06/29/2015	BADEN, TERRY	\$635.12	11/30/2015	-\$83.61	\$0.00
20151075	09/30/2015	BADENHOP, DELORES M	\$932.11	11/23/2015	-\$250.00	\$0.00
2015914	08/24/2015	BADERTSCHER, JENNIE M	\$872.47	11/30/2015	-\$344.69	\$87.94
2015614-1	06/13/2015	BAUER, EMILY	\$955.69	11/30/2015	-\$946.71	\$8.98
2015497	05/14/2015	BEARLY, ESTHER	\$880.79	11/10/2015	-\$89.26	\$0.00
20151031	09/23/2015	BECHTOL, MELANIE	\$986.04	11/25/2015	-\$439.83	\$0.00
20151109	10/05/2015	BEHNFELDT, CHRISTINE	\$930.73	11/18/2015	-\$409.40	\$45.49
2015793	07/26/2015	BOSTLEMAN,LORNA	\$585.19	11/23/2015	-\$68.86	\$0.00
2015937	08/30/2015	BOSTLEMAN,LORNA	\$590.74	11/23/2015	-\$77.68	\$0.00
20151103	10/04/2015	BRANDT, NORBERT H	\$589.35	11/24/2015	-\$299.25	\$76.35
2015943	08/31/2015	BRANDT,NORBERT H	\$880.79	11/10/2015	-\$89.26	\$0.00
2015961	09/04/2015	BRANDT,NORBERT H	\$590.74	11/10/2015	-\$50.75	\$0.00
20151087	10/02/2015	BRENNEMAN, CHESTER L	\$875.25	11/20/2015	-\$346.41	\$88.38
20151146	10/11/2015	BROWN,LOIS	\$590.74	11/20/2015	-\$300.12	\$76.57
20151105	10/04/2015	BUCHHOLZ,MELISSA	\$872.47	11/20/2015	-\$169.96	\$0.00
20151015	09/21/2015	BUCKMASTER, BRUCE	\$883.57	11/09/2015	-\$1.44	\$88.26
20151019	09/21/2015	BUCKMASTER, BRUCE	\$1,031.81	11/17/2015	-\$1.72	\$105.62
2015662	06/25/2015	BUCKMASTER, BRUCE	\$890.50	11/09/2015	-\$1.46	\$89.34
2015897	08/20/2015	CARPENTER, SHIRLEY L	\$900.21	11/30/2015	-\$90.86	\$0.00
20151100	10/04/2015	CLINE, ANTHONY	\$574.10	11/30/2015	-\$90.28	\$31.90
20151115	10/06/2015	CREAGER, RALPH J	\$880.79	11/20/2015	-\$349.86	\$89.26
20141382	12/29/2014	CREPS, SHIRLEY	\$868.64	11/09/2015	-\$86.82	-\$86.82
2014787	07/24/2014	DAVIS,RANDALL L DIAZ,JOEL	\$856.33	11/13/2015 11/18/2015	-\$56.33	\$400.00
2015952 2015952	09/02/2015 09/02/2015	DIAZ,JOEL DIAZ,JOEL	\$1,285.80 \$1,285.80	11/30/2015	-\$438.95 -\$83.98	\$111.97
20151071	09/30/2015	DIAZ,TAMMY	\$1,083.30	11/16/2015	-\$03.90 -\$112.33	\$27.99 \$0.00
20151071	06/29/2015	DONLEY, REGINIA	\$876.63	11/25/2015	-\$425.97	\$0.00
20151061	09/28/2015	DUNCAN,AILEEN	\$1,305.22	11/18/2015	-\$447.01	\$114.03
20151086	10/02/2015	DURHAM,LEONA B	\$583.81	11/23/2015	-\$233.52	\$9.93
20151095	10/03/2015	DYER,PAUL A	\$891.89	11/24/2015	-\$356.77	\$91.02
20151022	09/22/2015	EBERLY,PATRICIA A	\$586.58	11/18/2015	-\$75.91	\$0.00
20151022	09/22/2015	EBERLY, PATRICIA A	\$586.58	11/20/2015	-\$75.91	-\$75.91
20151141	10/10/2015	EKSTRAND, JAMES M	\$893.28	11/23/2015	-\$429.17	\$18.24
2015917	08/25/2015	FACKLER, MARGARET J	\$894.66	11/09/2015	-\$81.77	\$61.02
2015917	08/25/2015	FACKLER, MARGARET J	\$894.66	11/30/2015	-\$34.64	\$8.82
20151131	10/09/2015	FARQUHARSON, RUBY J	\$590.74	11/20/2015	-\$300.12	\$76.57
2015964	09/05/2015	FINN,CARA	\$1,221.36	11/17/2015	-\$190.21	\$0.00
2015972	09/08/2015	FORCE, JULIE	\$1,421.72	11/23/2015	-\$648.95	\$772.77
20151081	10/01/2015	GALLAGHER, DOROTHY A	\$872.47	11/24/2015	-\$344.69	\$87.94
2015274	03/12/2015	GARIEPY,LINDA R	\$936.27	11/23/2015	-\$100.00	\$318.98
2015799	07/27/2015	GERMANN, FREDERICK H	\$590.74	11/09/2015	-\$15.31	\$0.00
2015888	08/18/2015	GERMANN, FREDERICK H	\$590.74	11/30/2015	-\$382.82	\$207.92
20151063	09/28/2015	GILBERT, SHAWN M	\$1,568.75	11/30/2015	-\$163.78	\$0.00
20151104	10/04/2015	GOSS, JUDITH A	\$882.18	11/20/2015	-\$350.73	\$89.48
20151132	10/09/2015	GUBERNATH, KATHLEEN	\$898.82	11/16/2015	-\$454.65	\$0.00
20151126	10/08/2015	GUSTWILLER, RONALD R	\$610.16	11/20/2015	-\$312.21	\$79.65
20151128	10/09/2015	GUSTWILLER, RONALD R	\$583.81	11/20/2015	-\$194.59	\$49.65
20151129	10/09/2015	GUSTWILLER, RONALD R	\$898.82	11/20/2015	-\$361.09	\$92.12
20151116	10/07/2015	HAHN,RUTH A	\$887.73	11/16/2015	-\$171.43	\$0.00
20151077	10/01/2015	HEATH,DEREK	\$894.66	11/25/2015	-\$428.99	\$0.00

Page 3 of 8 12/5/2015 E47

EXEC	CUTIVE SUMN	MARY				CITY	OF NAPOLEON
	2015852	08/10/2015	HILL,PEGGY R	\$841.96	11/20/2015	-\$50.00	\$198.20
	2015729	07/10/2015	HOGREFE,BARBARA L	\$879.41	11/10/2015	-\$89.04	\$0.00
	2014732	07/11/2014	HOLMES, THOMAS M	\$868.64	11/10/2015	-\$25.00	\$0.00
	2015866	08/13/2015	HOWE, PAUL	\$883.57	11/10/2015	-\$89.70	\$0.00
	20151138	10/10/2015	HUFF, ANELLA J	\$889.12	11/16/2015	-\$363.72	\$81.77
	20151041	09/24/2015	HUNKER, PATRICIA	\$847.34	11/18/2015	-\$344.22	\$87.81
	20151041	09/24/2015	HUNKER, PATRICIA	\$847.34	11/25/2015	-\$87.81	\$0.00
	20151067	09/29/2015	IFFLAND, JODI	\$880.79	11/10/2015	-\$170.35	\$255.62
	20151119	10/07/2015	JOHNSON, TIMOTHY T	\$581.03	11/30/2015	-\$90.28	\$0.00
	20151048	09/25/2015	JOHNSON, RALPH	\$866.92	11/30/2015	-\$341.24	\$87.05
	20151051	09/25/2015	JOHNSON, RALPH	\$1,400.92	11/18/2015	-\$486.72	\$124.16
	20151044	09/25/2015	JOSEPH, LESTER J	\$880.79	11/10/2015	-\$89.26	\$0.00
	2015844	08/08/2015	KERN,EMERY	\$590.74	11/13/2015	-\$300.12	\$76.57
	2015629	06/17/2015	KUTZLI,KEVIN K	\$902.99	11/30/2015	-\$277.88	\$625.11
	2015674	06/28/2015	LAGESSE, TEMPERANCE R	\$581.03	11/23/2015	-\$302.13	\$278.90
	2014870	08/11/2014	LAMBERT, MARSHA	\$589.43	11/13/2015	-\$589.43	-\$589.43
	20151144	10/11/2015	LAMMY, CAROLYN	\$891.89	11/20/2015	-\$356.77	\$91.02
	20151144	10/11/2015	LAMMY, CAROLYN	\$891.89	11/30/2015	-\$91.02	\$0.00
	20141132	10/29/2014	LYDY,CHAD A	\$871.37	11/30/2015	-\$25.00	\$450.00
	20141298	12/08/2014	MARTIN, JARVIS	\$876.85	11/17/2015	-\$25.00	\$726.00
	2015511	05/18/2015	MARTINEZ, CRYSTAL	\$864.15	11/30/2015	-\$168.49	\$0.00
	2015689	07/02/2015	MCCRAY, NANCY	\$597.68	11/30/2015	-\$304.44	\$77.67
	2015602	06/09/2015	MENGERINK, MARY L	\$891.89	11/16/2015	-\$41.64	\$1.76
	20151002	09/18/2015	MERILLAT, DONALD D	\$1,063.71	11/09/2015	-\$110.71	\$0.00
	2015882	08/17/2015	MILLER, GERALD W	\$897.44	11/20/2015	-\$16.35	\$0.00
	20151143	10/11/2015	MILLER, SUZETTE R	\$873.86	11/20/2015	-\$345.55	\$88.16
	20151143	10/11/2015	MILLER, SUZETTE R	\$873.86	11/30/2015	-\$88.16	\$0.00
	20151092	10/03/2015	MILLER, LINDA L	\$569.94	11/24/2015	-\$287.18	\$73.26
	20151097	10/04/2015	MILLER, LINDA L	\$861.38	11/24/2015	-\$337.79	\$86.17
	20151136	10/09/2015	MUNCY, WILLIAM	\$887.73	11/16/2015	-\$171.43	\$0.00
	2015929	08/28/2015	NORDEN,MARK L	\$934.89	11/30/2015	-\$383.53	
	2015685	07/01/2015	OLSEN,BARBARA	\$891.89	11/30/2015	-\$312.16	\$97.84 \$0.00
	20151027	09/22/2015	OVERMIER, DONELDA	\$876.63	11/09/2015	-\$88.60	
	20151124	10/07/2015	OVERMIER, DONELDA	\$878.02	11/20/2015	-\$348.14	\$0.00
	20151053	09/26/2015	PARSONS, JENNIE	\$882.18	11/10/2015	-\$89.48	\$88.82
	2015540	05/26/2015	PEARSON, SUSIE L	\$886.34	11/10/2015	-\$90.14	\$0.00
	2015554	05/28/2015	PEARSON, SUSIE L	\$882.18	11/10/2015	-\$89.48	\$0.00 \$0.00
	20151120	10/07/2015	PEREZ,ESPERANZA	\$894.66	11/30/2015	-\$171.43	\$0.00
	20151050	09/25/2015	RAUCH, RUTH M	\$894.66	11/30/2015	-\$16.35	\$61.02
	20151099	10/04/2015	RAY,CASANDRA	\$876.63	11/24/2015	-\$340.77	\$85.20
	20151076	10/01/2015	RODENBERGER, EVELYN	\$589.35	11/24/2015	-\$299.25	\$76.35
	20151079	10/01/2015	RODENBERGER,EVELYN	\$1,410.63	11/24/2015	-\$490.74	\$125.19
	2015973	09/08/2015	RODENBERGER,EVELYN	\$590.74	11/30/2015	-\$76.57	\$0.00
	2015656	06/24/2015	SCHAFER, CASSANDRA R	\$880.79	11/09/2015	-\$169.96	\$0.00
	2015631	06/17/2015	SCHORN, DIANA K	\$873.86	11/18/2015	-\$79.34	\$8.82
	2015931	08/28/2015	SELF,ROBERT D	\$871.08	11/09/2015	-\$81.77	
	2015945	09/01/2015	SELF,ROBERT D	\$871.08	11/09/2015	-\$81.77	\$0.00
	2015733	07/11/2015	SIGG,DONALD	\$589.35	11/09/2015		\$0.00
	20151066	09/29/2015	SKIVER,SCOTT	\$1,252.34	11/23/2015	-\$76.35 -\$814.02	\$0.00
	2015666	06/26/2015	SPANGLER,LINDA	\$624.03	11/13/2015	***************************************	\$438.32
	2015475	05/08/2015	SPURLOCK, JAMES W	\$883.57	11/09/2015	-\$320.84	\$81.85
	2015927	08/27/2015	STACKHOUSE,ALLEN	\$886.34		-\$89.70	\$0.00
	20151057	09/27/2015	SZYMANSKI,DANIELLE C		11/30/2015	-\$353.32	\$90.14
	20151139	10/10/2015	SZYMANSKI,DANIELLE C	\$583.81 \$570.64	11/10/2015	-\$295.80	\$75.47
	20151159	06/25/2015		\$579.64	11/20/2015	-\$293.21	\$74.81
	2015682	06/30/2015	SZYMANSKI, DANIELLE C	\$583.81	11/10/2015	-\$295.80	\$75.47
	2015654	06/24/2015	SZYMANSKI,DANIELLE C TEIG,LEIF	\$594.90	11/10/2015	-\$302.71	\$77.23
	20151108	10/05/2015	THOMPSON,RYDER	\$610.16	11/09/2015	-\$312.21	\$79.65
	20151108	10/05/2015		\$572.71	11/20/2015	-\$88.81	\$0.00
	20151098		TREVINO BEATRICE	\$872.47	11/30/2015	-\$430.86	\$0.00
	20151127	10/09/2015	TREVINO,BEATRICE	\$873.86	11/30/2015	-\$431.94	\$0.00
	2015812	07/28/2015	URBINA,KIRSTEN	\$869.70	11/10/2015	-\$169.96	\$0.00
		10/11/2014	WARD, STEVEN A	\$897.37	11/30/2015	-\$127.99	\$0.00
	2014226	02/27/2014	WEIRAUCH, CHRIS	\$556.49	11/30/2015	-\$56.49	\$0.00
	2015684	07/01/2015	WESTFALL,KATHLEEN	\$882.18	11/10/2015	-\$8.95	\$0.00
	2015613	06/13/2015	WHITNEY,LINDA	\$582.42	11/09/2015	-\$377.34	\$205.08

20151102

10/04/2015

YOUNG, CAROLYN J

\$905.76

11/24/2015

-\$365.40

\$93.22

**Total Receipt Count:** 

126

Net Receipt Amount:

-\$27,634.02

## 6 Month Charge/Receipt Summary by Payer

		CHAI	RGES						GRO	SS RECEI	PTS		
Jun	Jul	Aug	Sep	Oct	Nov	Average	Jun	Jul	Aug	Sep	Oct	Nov	Average
						l							
MEDICARE													
\$46,721	\$24,561	\$33,405	\$40,473	\$37,688	\$12,538	\$32,564	\$9,239	\$11,700	\$10,795	\$13,130	\$24,518	\$12,528	\$13,652
MEDICAID I	НМО					(E)29.65							
\$5,560	\$13,171	\$13,331	\$8,080	\$15,398	\$3,789	\$9,888	\$1,537	\$1,137	\$2,759	\$2,471	\$1,447	\$1,661	\$1,835
MEDICARE	нмо												
\$7,964	\$8,479	\$11,563	\$12,009	\$11,873	\$900	\$8,798	\$4,739	\$1,683	\$4,278	\$2,752	\$6,519	\$2,490	\$3,744
ANTHEM													
\$4,462	\$2,491	\$3,514	\$0	\$8,089	\$1,762	\$3,386	\$524	\$1,357	\$1,844	\$1,197	\$1,072	\$1,635	\$1,272
SELF PAY													
\$6,384	-\$638	\$7,145	\$6,451	\$5,558	-\$4,714	\$3,364	\$3,325	\$4,156	\$542	\$3,045	\$2,466	\$3,441	\$2,829
MEDICAL M	IUTUAL												
\$4,163	-\$290	\$5,306	\$2,962	\$4,764	\$0	\$2,817	\$0	\$1,311	-\$88	\$1,539	\$2,250	\$995	\$1,001
COMMERCI	AL PAPER												
\$2,692	\$4,726	\$1,830	\$6,426	\$1,104	-\$1,058	\$2,620	\$564	\$196	\$1,325	\$1,352	\$1,465	\$2,299	\$1,200
MEDICAID													
\$1,795	\$2,653	\$4,195	\$3,560	\$1,145	\$864	\$2,369	\$721	\$170	\$260	\$0	\$1,078	\$168	\$400
AUTO INSUI	RANCE												
\$0	\$1,750	\$1,765	\$0	\$2,721	\$3,635	\$1,645	\$0	\$0	\$1,180	\$878	\$2,382	\$947	\$898
TNA LIFE	3												
-\$27	\$1,763	\$2,987	\$3,181	\$592	-\$878	\$1,270	\$0	\$1,210	\$505	\$408	\$1,387	\$1,110	\$770
Others													
\$4,973	\$3,235	\$2,678	\$5,867	-\$674	\$326	\$2,734	\$1,977	\$3,334	\$2,361	\$1,204	\$2,212	\$359	\$1,908
otals	\$61,902		\$89,009		\$17,164			\$26,252		\$27,976		\$27,634	
\$84,688		\$87,719		\$88,257		\$71,457	\$22,626		\$25,761		\$46,795		\$29,507

## EMS Runs by Post Date

			Chg	Base			
) Date	Run#	Patient Name	Code	Charge	Mileage	Total	
10/24/2015	20151202	NYE,HILDA A	ALS1	\$833.64	\$51.31	\$884.95	
10/24/2015	20151201	MILLER, LINDA L	ALS1	\$833.64	\$31.90	\$865.54	
10/26/2015	20151208	FISHER, JONATHAN P	BLS	\$542.20	\$69.35	\$611.55	
10/26/2015	20151210	TAJBLIK,WILMA	ALS1	\$833.64	\$63.80	\$897.44	
10/26/2015	20151207	MEDINA, SIERRA	ALS1	\$833.64	\$83.22	\$916.86	
10/26/2015	20151209	DEYARMOND, JOHNATHON C	ALS1	\$833.64	\$51.31	\$884.95	
10/26/2015	20151204	MILLER, SUZETTE R	BLS	\$542.20	\$40.22	\$582.42	
10/27/2015	20151215	ATKINSON, ROGER A	BLS	\$833.64	\$485.45	\$1,319.09	
10/27/2015	20151212	BROWN, NANCY	ALS1	\$833.64	\$72.12	\$905.76	
10/27/2015	20151213	BROWN, CHRISTOPHER M	ALS1	\$833.64	\$69.35	\$902.99	
10/27/2015	20151214	BROWN, CHRISTOPHER M	ALS1	\$833.64	\$527.06	\$1,360.70	
10/27/2015	20151216	BARRETT, ANTHONY J	BLS	\$542.20	\$47.15	\$589.35	
10/28/2015	20151218	BORCK, GLENDA M	ALS1	\$833.64	\$66.57	\$900.21	
10/29/2015	20151223	HORNUNG, JACQUELYN K	ALS1	\$833.64	\$36.06	\$869.70	
10/29/2015	20151220	BORSTELMAN, ELIZABETH	ALS1	\$833.64	\$58.25	\$891.89	
10/30/2015	20151224	WHITFIELD, MYRISSA	BLS	\$542.20	\$37.44	\$579.64	
10/31/2015	20151230	DIXON,DAVID	BLS	\$542.20	\$40.22	\$582.42	
10/31/2015	20151229	CARR,PATRICIA	ALS1	\$833.64	\$42.99	\$876.63	
11/01/2015	20151233	BATHURST,LINDA	ALS1	\$833.64	\$38.83	\$872.47	
11/01/2015	20151232	HEISLER,BERLYN	ALS1	\$833.64	\$36.06	\$869.70	
				\$15,215.60	\$1,948.66	\$17,164.26	

## Mileage Charges and Receipts Summary

#### Month to Date

Charges	ALS1 \$1,714.28	<u>ALS2</u> \$0.00	<u>BLS</u> \$234.38	<u>Other</u> \$0.00	<u>Totals</u> <b>\$1,948.66</b>
Receipts	\$2,985.51	\$16.37	\$724.26	\$1,044.38	\$4,770.52
		Year to	<u>Date</u>		
Charges	ALS1 \$38,251.58	<u>ALS2</u> \$1,515.92	<u>BLS</u> \$18,404.02	<u>Other</u> \$0.00	<u>Totals</u> \$58,171.52
Receipts	\$19,171.07	\$579.68	\$8,521.02	\$1,679.81	\$29,951.58

## Summary of Adjustments/Write-Offs/Discounts/Refunds

Adjustment Code	Description	MTD	YTD
ustments/Write-C	offs		
1125	REFUND REQUEST PT	\$0.00	\$876.85
99928	MEDICARE INT DEBIT	\$0.00	\$2.17
99929	INSURANCE INT DEBIT	\$4.67	\$7.24
9992D	BAD DEBT RECOVERY	\$589.43	\$6,427.18
99936	DEBIT ADJUSTMENT	\$0.00	\$5,140.47
99937	SMALL BALANCE DEBIT	\$0.00	\$19.03
99940	CREDIT ADJUSTMENT	\$0.00	-\$5,117.45
99948	BAD DEBT WRITEOFF	-\$2,883.56	-\$67,759.83
99952	W/O SMALL BALANCE	-\$1.76	-\$1.41
99955	W/O BEYOND FILE LMT	\$0.00	-\$1,741.36
		-\$2,291.22	-\$62,147.11
Discounts			
99906	DISALLOW, MEDICAID	-\$3,571.99	-\$32,151.42
99907	DISALLOW, ANTHEM	-\$1,831.98	-\$26,581.28
99908	DISALLOW, MEDICARE	-\$14,301.64	-\$162,810.80
99909	DISALLOW, MCR 2%	-\$305.70	-\$3,705.00
99911	DISALLOW, U.H.C.	-\$1,861.30	-\$12,548.56
99912	DISALLOW, INSURANCE	-\$8,370.47	-\$89,215.48
99917	DISALLOW, WORK COMP	\$0.00	-\$1,504.89
9991H	DISALLOW, AETNA	-\$446.29	-\$6,705.00
99911	DISALLOW, MMO	-\$1,011.88	-\$10,504.46
		-\$31,701.25	-\$345,726.89
Refunds			
00051	REFUND PATIENT	\$0.00	\$3,517.84
52	REFUND INSURANCE CO	\$0.00	\$2,023.74
		\$0.00	\$5,541.58

Page 7 of 8 12/5/2015 E47

							0111 01	NAI OLLON
			Aging Su	mmary				
NA LIFE (AE)	<b>0-30</b> \$0.00	<b>31-60</b> \$882.18	<b>61-90</b> \$0.00	<b>91-120</b> \$0.00	121-150 \$0.00	151-180 \$0.00	181+ \$3,641.80	<b>Totals</b> \$4,523.98
ANTHEM (AM)	\$884.95	\$2,113.21	\$0.00	\$834.44	\$0.00	\$100.55	\$3,771.41	\$7,704.56
AUTO INSURANCE (AU)	\$2,679.36	\$583.81	\$0.00	\$0.00	\$872.47	\$0.00	\$4,114.12	\$8,249.76
COMMERCIAL ELECTRONIC (CE)	\$0.00	\$0.00	\$0.00	\$0.00	\$0.00	\$0.00	\$919.80	\$919.80
CIGNA (CG)	\$902.99	\$0.00	\$0.00	-\$891.89	\$0.00	\$89.92	\$205.46	\$306.48
COMMERCIAL PAPER (CP)	\$4,807.09	\$2,725.37	\$875.25	\$1,847.86	\$162.30	\$980.69	\$12,315.55	\$23,714.11
MEDICAID HMO (DH)	\$3,789.18	\$4,858.73	\$887.67	\$1,742.17	\$0.00	\$0.00	\$2,895.53	\$14,173.28
MEDICAID (DO)	\$0.00	\$1,275.02	\$1,212.37	\$2,611.09	\$862.47	\$166.49	\$4,674.71	\$10,802.15
MEDICARE HMO (MH)	\$900.21	\$3,657.25	\$0.00	\$250.00	\$0.00	\$90.58	\$5,256.65	\$10,154.69
MEDICAL MUTUAL (MM)	\$0.00	\$88.38	\$0.00	\$0.00	\$0.00	-\$0.03	\$176.54	\$264.89
MEDICARE (MO)	\$11,073.14	\$3,600.28	\$4,707.46	\$1,350.33	\$0.00	\$962.46	\$27,543.47	\$49,237.14
MEDICARE RAILROAD (MR)	\$0.00	\$0.00	\$0.00	\$0.00	\$0.00	\$0.00	\$7,429.38	\$7,429.38
NURSING HOME MEDICAID (NH)	\$0.00	\$0.00	\$0.00	\$0.00	\$0.00	\$0.00	\$557.95	\$557.95
SELF PAY (SP)	\$1,541.54	\$12,675.42	\$8,804.71	\$13,968.55	\$3,789.89	\$4,853.11	\$7,713.54	\$53,346.76
SUMMACARE (SU)	\$0.00	\$0.00	\$880.79	\$0.00	\$0.00	\$0.00	\$53.63	\$934.42
UNITED HEALTH CARE (UH)	\$0.00	\$1,108.09	\$0.00	\$0.00	\$0.00	\$0.00	\$0.00	\$1,108.09
WORKERS COMPENSATION (WC)	\$0.00	\$0.00	\$0.00	\$0.00	\$0.00	\$0.00	\$2,171.34	
(.	\$26,578.46	\$33,567.74	\$17,368.25	\$21,712.55	\$5,687.13	\$7,243.77	\$83,440.88	\$2,171.34 \$195,598.78

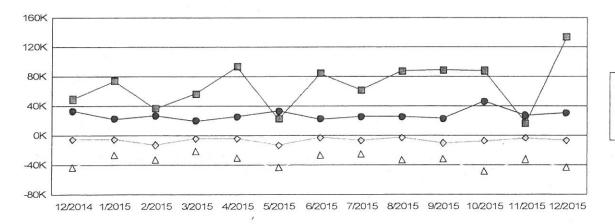


# CITY OF NAPOLEON FIRE/EMS FINANCE OFFICER SUMMARY December 2015

EFO1


#### Client Summary

	Gross	Gross		Net	Adjustments	Aging	
Post Month	Charges	Receipts	Refunds	Receipts	- /	Balance	Transports
December 2014	\$49,597.33	\$33,641.21	\$0.00	\$33,641.21	-\$47,416.53	\$192,450.69	64
January 2015	\$74,564.80	\$22,977.38	\$0.00	\$22,977.38	-\$30,421.53	\$213,616.58	96
February 2015	\$37,236.28	\$28,660.86	\$1,278.08	\$27,382.78	-\$41,296.06	\$182,174.02	46
March 2015	\$57,005.50	\$20,291.50	\$0.00	\$20,291.50	-\$24,397.17	\$194,490.85	72
April 2015	\$93,818.09	\$26,272.41	\$0.00	\$26,272.41	-\$35,034.56	\$227,001.97	119
May 2015	\$22,865.05	\$33,502.12	\$0.00	\$33,502.12	-\$55,554.46	\$160,810.44	31
June 2015	\$84,687.51	\$22,626.41	\$0.00	\$22,626.41	-\$27,839.77	\$195,031.77	105
July 2015	\$61,901.85	\$26,252.03	\$0.00	\$26,252.03	-\$29,382.53	\$201,299.06	79
August 2015	\$87,719.48	\$25,761.06	\$0.00	\$25,761.06	-\$34,305.20	\$228,952.28	108
September 2015	\$89,009.49	\$27,976.03	\$4,263.50	\$23,712.53	-\$40,765.10	\$253,484.14	111
October 2015	\$88,257.09	\$46,795.07	\$0.00	\$46,795.07	-\$54,885.15	\$240,061.01	99
November 2015	\$17,164.26	\$27,634.02	\$0.00	\$27,634.02	-\$33,992.47	\$195,598.78	20
December 2015	\$133,466.00	\$31,879.16	\$688.50	\$31,190.66	-\$49,985.84	\$247,888.28	159
Total	\$847,695.40	\$340,628.05	\$6,230.08	\$334,397.97	-\$457,859.84	8	1,045
Avg / Month	\$70,641.28	\$28,385.67	\$519.17				
Avg / Transport	\$811.19	\$325.96	*				





## Top 10 Insurance Payers



		CHAR	GES		GROSS RECEIPTS			
	MONTH TO DA	TE	YEAR TO D	DATE	MONTH T	O DATE	YEAR TO	DATE
ENCOUNTER TYPE	Total	Percent	Total	Percent	Total	Percent	Total	Percent
MEDICARE	\$56,206	42.1%	\$393,170	46.4%	\$16,720	52.4%	\$170,133	49.9%
MEDICAID HMO	\$15,226	11.4%	\$119,621	14.1%	\$1,732	5.4%	\$21,546	6.3%
MEDICARE HMO	\$6,986	5.2%	\$109,230	12.9%	\$2,963	9.3%	\$42,595	12.5%
SELF PAY	\$27,576	20.7%	\$47,738	5.6%	\$3,609	11.3%	\$32,604	9.6%
COMMERCIAL PAPER	\$9,068	6.8%	\$30,947	3.7%	\$1,595	5.0%	\$12,954	3.8%
MEDICAID	\$8,621	6.5%	\$30,712	3.6%	\$1,145	3.6%	\$5,841	1.7%
ANTHEM	\$668	0.5%	\$30,593	3.6%	\$354	1.1%	\$11,565	3.4%
MEDICAL MUTUAL	\$1,785	1.3%	\$28,741	3.4%	\$88	0.3%	\$9,263	2.7%
AETNA LIFE	\$4,057	3.0%	\$19,732	2.3%	\$1,266	4.0%	\$8,407	2.5%
AUTO INSURANCE	\$0	0.0%	\$9,576	1.1%	\$542	1.7%	\$7,001	2.1%
Others	\$3,272	2.5%	\$27,636	3.3%	\$1,864	5.8%	\$18,718	5.5%
Total	\$133,466		\$84	17,695	S	31,879	\$34	0,628

#### EMS Receipts for the Month

	1					
Run Number	Svc Dt	Patient Name	Chg Amnt	Payment Dt	Rct/Ref Amnt	Transp Bal
2015830	08/04/2015	ADERMAN, RICHARD J	\$1,215.82	12/11/2015	-\$1,215.82	\$0.00
20151321	11/23/2015	ALEXANDER, LUELLA M	\$866.92	12/24/2015	-\$422.25	\$0.00
2015453	05/03/2015	ALLEN, JOHN D	\$872.47	12/11/2015	-\$1.41	-\$1.41
20151319	11/22/2015	ALVARADO, TAMMY S	\$886.34	12/31/2015	-\$353.32	\$90.14
20151256	11/07/2015	ALVAREZ,NANO	\$586.58	12/24/2015	-\$90.28	\$0.00
2015759	07/18/2015	ANTEAU, ELIZABETH	\$872.47	12/29/2015	-\$169.96	\$0.00
2015509	05/17/2015	ARMSTRONG, JOHN B	\$879.41	12/17/2015	-\$50.00	\$150.00
2015646	06/21/2015	AUSTIN, KARIL	\$843.34	12/28/2015	-\$326.57	\$83.31
20151096	10/03/2015	BACON, ARLYCE	\$1,204.72	12/14/2015	-\$491.53	\$125.40
20151096	10/03/2015	BACON, ARLYCE	\$1,204.72	12/24/2015	-\$125.40	\$0.00
20151074	09/30/2015	BADEN, TERRY	\$1,002.68	12/28/2015	-\$408.66	\$104.26
20151279	11/12/2015	BADENHOP, ELMER W	\$879.41	12/31/2015	-\$349.00	\$89.04
2015914	08/24/2015	BADERTSCHER, JENNIE M	\$872.47	12/28/2015	-\$87.94	\$0.00
20151216	10/27/2015	BARRETT, ANTHONY J	\$589.35	12/17/2015	-\$90.28	\$0.00
20151233	11/01/2015	BATHURST,LINDA	\$872.47	12/09/2015	-\$169.96	\$0.00
20151238	11/04/2015	BEACH, CHRISTOPHER S	\$583.81	12/24/2015	-\$90.28	\$0.00
20151109	10/05/2015	BEHNFELDT, CHRISTINE	\$930.73	12/24/2015	-\$45.49	\$0.00
20151218	10/28/2015	BORCK, GLENDA M	\$900.21	12/11/2015	-\$454.60	\$0.00
2015987	09/13/2015	BORCK, GLENDA M	\$898.82	12/17/2015	-\$18.42	\$0.00
20151220	10/29/2015	BORSTELMAN, ELIZABETH	\$891.89	12/14/2015	-\$356.77	\$91.02
20151220	10/29/2015	BORSTELMAN, ELIZABETH	\$891.89	12/23/2015	-\$91.02	\$0.00
20151103	10/04/2015	BRANDT, NORBERT H	\$589.35	12/16/2015	-\$76.35	\$0.00
20151277	11/11/2015	BRANDT,NORBERT H	\$590.74	12/31/2015	-\$300.12	\$76.57
20151087	10/02/2015	BRENNEMAN, CHESTER L	\$875.25	12/16/2015	-\$88.38	\$0.00
20151282	11/13/2015	BRENNEMAN,LINDA S	\$569.94	12/31/2015	-\$287.18	\$73.26
20151146	10/11/2015	BROWN,LOIS	\$590.74	12/11/2015	-\$76.57	\$0.00
20151212	10/27/2015	BROWN, NANCY	\$905.76	12/14/2015	-\$365.40	\$93.22
20151315	11/21/2015	CARPENTER, SHIRLEY L	\$912.69	12/31/2015	-\$369.73	\$94.32
20141213	11/19/2014	CASE,MARIE A	\$863.17	12/24/2015	-\$25.00	\$50.00
20151304	11/18/2015	CAVAZOS,ALICE	\$861.38	12/31/2015	-\$337.79	\$86.17
20151307	11/18/2015	COLLINS, DOROTHY L	\$873.86	12/31/2015	-\$345.55	\$88.16 \$0.00
20151115	10/06/2015	CREAGER, RALPH J	\$880.79	12/16/2015	-\$89.26 \$86.82	\$0.00
20141382	12/29/2014	CREPS, SHIRLEY	\$868.64 \$872.47	12/31/2015 12/31/2015	-\$344.69	\$87.94
20151331	11/26/2015	CROACH,GLADYS M	\$1,285.80	12/29/2015	-\$27.99	\$0.00
2015952	09/02/2015	DIAZ,JOEL	\$582.42	12/14/2015	-\$294.94	\$75.25
20151230	10/31/2015 10/03/2015	DIXON,DAVID DYER,PAUL A	\$891.89	12/16/2015	-\$91.02	\$0.00
20151095	09/22/2015	EBERLY, PATRICIA A	\$586.58	12/31/2015	\$4.09	-\$71.82
20151022	10/10/2015	EKSTRAND, JAMES M	\$893.28	12/31/2015	-\$18.24	\$0.00
20151141	11/07/2015	ELLINGSWORTH, JEAN	\$891.89	12/31/2015	-\$356.77	\$91.02
20151253 20151131	10/09/2015	FARQUHARSON, RUBY J	\$590.74	12/16/2015	-\$76.57	\$0.00
20151131	02/12/2015	FAUVER, PAMELA	\$908.53	12/31/2015	\$220.99	\$0.00
2015972	09/08/2015	FORCE, JULIE	\$1,421.72	12/11/2015	-\$70.65	\$700.67
20151003	09/18/2015	FRITCH, CHELSEY	\$1,355.15	12/29/2015	-\$141.73	\$0.00
20151081	10/01/2015	GALLAGHER, DOROTHY A	\$872.47	12/29/2015	-\$87.94	\$0.00
2015274	03/12/2015	GARIEPY, LINDA R	\$936.27	12/23/2015	-\$75.00	\$243.98
20151271	11/10/2015	GIESIGESCHROEN,LORI A	\$582.42	12/31/2015	-\$193.73	\$49.43
20151310	11/19/2015	GILLESPIE, MILDRED	\$882.18	12/31/2015	-\$350.73	\$89.48
20151311	11/19/2015	GILLESPIE, MILDRED	\$1,069.43	12/31/2015	-\$349.19	\$89.07
20151320	11/23/2015	GILLESPIE, MILDRED	\$882.18	12/31/2015	-\$350.73	\$89.48
20151335	11/27/2015	GILLESPIE, MILDRED	\$597.68	12/31/2015	-\$203.23	\$51.85
2015670-1	06/27/2015	GOOD, RACHEL	\$662.86	12/17/2015	-\$530.29	\$132.57
20151104	10/04/2015	GOSS, JUDITH A	\$882.18	12/16/2015	-\$89.48	\$0.00
2015580	06/04/2015	GRIFFIN, RUTH K	\$579.64	12/11/2015	-\$100.55	\$0.00
2015764	07/20/2015	HASTICK,KATHY	\$882.18	12/11/2015	-\$748.54	\$133.64
20151265	11/09/2015	HAYMAN,KATHY S	\$902.99	12/31/2015	-\$363.68	\$92.78
2015121	01/28/2015	HAYWARD, CHRISTINE	\$862.76	12/16/2015	-\$218.74	\$0.00
20151260	11/09/2015	HEFFLINGER,MARY L	\$879.41	12/31/2015	-\$441.89	\$437.52
20151232	11/01/2015	HEISLER, BERLYN	\$869.70	12/16/2015	-\$169.96	\$0.00 \$77.67
20151284	11/13/2015	HICKEY,LAUREEN E	\$597.68	12/31/2015	-\$304.44	\$77.67

Page 3 of 10 1/9/2016 E47

EXECUTIVE SUMMARY	CITY OF NAPOLEON

31 KA3 (	O I I I B G G I KI I K						
	20151298	11/17/2015	HICKEY, LAUREEN E	\$592.13	12/31/2015	-\$199.78	\$50.97
	2015852	08/10/2015	HILL PEGGY R	\$841.96	12/23/2015	-\$50.00	\$148.20
	20151328	11/25/2015	HILLS, CAROLYN V	\$873.86	12/31/2015	-\$345.55	\$88.16
	20151130	10/09/2015	HINTZ,EMMA K	\$1,108.09	12/21/2015	-\$983.00	\$125.09
	20151223	10/29/2015	HORNUNG, JACQUELYN K	\$869.70	12/14/2015	-\$342.96	\$87.50
	20151223	10/29/2015	HORNUNG, JACQUELYN K	\$869.70	12/23/2015	-\$87.50	\$0.00
	20151032	09/23/2015	HOUSTON, RUTH	\$889.12	12/17/2015	-\$125.00	\$125.00
			, and a second s	\$889.12	12/23/2015	-\$81.77	\$0.00
	20151138	10/10/2015	HUFF,ANELLA J				
	20151222	10/29/2015	HUSTON,MARILYN	\$1,209.51	12/31/2015	-\$407.30	\$103.90
	20151048	09/25/2015	JOHNSON,RALPH	\$866.92	12/24/2015	-\$87.05	\$0.00
	20151051	09/25/2015	JOHNSON, RALPH	\$1,400.92	12/16/2015	-\$124.16	\$0.00
	20151250	11/06/2015	JOHNSTON, DOLORIS	\$884.95	12/31/2015	-\$352.46	\$89.92
		11/08/2015	JOHNSTON, DOLORIS	\$593.51	12/31/2015	-\$301.85	\$77.01
	20151258						
	2015844	08/08/2015	KERN, EMERY	\$590.74	12/16/2015	-\$76.57	\$0.00
	2015813	07/29/2015	KINDER, ASHLEY	\$869.70	12/29/2015	-\$169.96	\$0.00
	20151021	09/21/2015	LANDRY, DONALD	\$882.18	12/17/2015	-\$8.95	\$0.00
	20151058	09/28/2015	LANDRY, DONALD	\$872.47	12/17/2015	-\$8.80	\$0.00
	20151036	09/24/2015	LASLEY,BRITTNEY	\$1,384.27	12/29/2015	-\$144.67	\$0.00
							\$443.22
	20151110	10/05/2015	LATTA,SUSAN	\$907.15	12/16/2015	-\$463.93	
	20151261	11/09/2015	LEUCK,RUTH	\$880.79	12/31/2015	-\$349.86	\$89.26
	20141132	10/29/2014	LYDY,CHAD A	\$871.37	12/24/2015	-\$25.00	\$425.00
	20151244	11/04/2015	MCCOLLEY, SUZANNE	\$893.28	12/31/2015	-\$357.63	\$91.24
	2015791	07/25/2015	MEIENBURG, DEREK	\$622.64	12/31/2015	\$376.60	\$0.00
					12/31/2015	-\$299.25	\$76.35
	20151192	10/20/2015	MEYER, HILDEGARDE M	\$589.35			
	20151007	09/19/2015	MEYER, ELAINE H	\$878.02	12/23/2015	-\$348.14	\$88.82
	20151007	09/19/2015	MEYER, ELAINE H	\$878.02	12/29/2015	-\$88.82	\$0.00
	20151046	09/25/2015	MEYER, AUSTIN J	\$1,752.58	12/17/2015	-\$25.00	\$554.21
	20151046	09/25/2015	MEYER, AUSTIN J	\$1,752.58	12/23/2015	-\$25.00	\$529.21
	20151204	10/26/2015	MILLER, SUZETTE R	\$582.42	12/14/2015	-\$294.94	\$75.25
						-\$75.25	\$0.00
	20151204	10/26/2015	MILLER, SUZETTE R	\$582.42	12/28/2015		
	20151206	10/26/2015	MILLER, SUZETTE R	\$1,131.67	12/31/2015	-\$462.18	\$117.91
	20151201	10/24/2015	MILLER, LINDA L	\$865.54	12/14/2015	-\$340.37	\$86.83
	20151236	11/03/2015	MILLER, LINDA L	\$568.55	12/31/2015	-\$286.32	\$73.04
	20151266	11/10/2015	MILLER, LINDA L	\$861.38	12/31/2015	-\$337.79	\$86.17
						-\$879.41	\$0.00
	2015860	08/11/2015	MORRIS,GLENN	\$879.41	12/30/2015		
	2015614-2	06/13/2015	MYERS,BRIAN E	\$542.20	12/17/2015	-\$542.20	\$0.00
	20151243	11/04/2015	NEWELL, JAMES	\$884.95	12/31/2015	-\$452.91	\$432.04
	20151202	10/24/2015	NYE, HILDA A	\$884.95	12/14/2015	-\$352.46	\$89.92
	20151202	10/24/2015	NYE,HILDA A	\$884.95	12/24/2015	-\$89.92	\$0.00
		02/06/2015	OBERHAUS.ALYCE R	\$932.11	12/18/2015	-\$381.81	\$97.40
	2015158						
	2015158	02/06/2015	OBERHAUS, ALYCE R	\$932.11	12/31/2015	-\$97.40	\$0.00
	2015946	09/01/2015	OEHLER, MATTHEW	\$608.77	12/17/2015	-\$93.22	\$0.00
	20151242	11/04/2015	ONWELLER, ARLENE M	\$1,341.28	12/23/2015	-\$580.51	\$0.00
	20151124	10/07/2015	OVERMIER.DONELDA	\$878.02	12/16/2015	-\$88.82	\$0.00
		11/06/2015	PANNING, ALMEDA E	\$950.14	12/23/2015	-\$487.05	\$0.00
	20151252						
	20151085	10/02/2015	PAYNE,MARK E	\$1,420.34	12/29/2015	-\$147.61	\$0.00
	20151016	09/21/2015	PIATT, BEVERLY	\$880.79	12/11/2015	-\$169.96	\$0.00
	20151323	11/24/2015	PORTER, MANFORD L	\$889.12	12/31/2015	-\$355.05	\$90.58
	20151004	09/18/2015	RAUCH, RUTH D	\$901.60	12/16/2015	-\$18.51	\$0.00
	20151052	09/25/2015	RAUCH, RUTH D	\$603.22	12/16/2015	-\$13.77	\$61.02
				\$592.13	12/31/2015	-\$91.75	\$0.00
	20151371	12/04/2015	REED, DONNA L				
	20151153	10/12/2015	RENTZ, JEFF R	\$594.90	12/31/2015	-\$201.50	\$51.41
	20151297	11/17/2015	RENTZ, JEFF R	\$882.18	12/31/2015	-\$350.73	\$89.48
	20151076	10/01/2015	RODENBERGER, EVELYN	\$589.35	12/28/2015	-\$76.35	\$0.00
	20151079	10/01/2015	RODENBERGER, EVELYN	\$1,410.63	12/28/2015	-\$125.19	\$0.00
			SCHIFFER, DAVID	\$861.38	12/31/2015	-\$337.79	\$86.17
	20151288	11/13/2015					
	2015657	06/25/2015	SIFUENTES, ESTEFANA	\$597.68	12/11/2015	-\$304.44	\$77.67
	20151235	11/02/2015	SNOW,JAMES	\$898.82	12/31/2015	-\$371.14	\$527.68
	20151262	11/09/2015	SWITZER, PATRICK B	\$875.25	12/29/2015	-\$169.96	\$0.00
	20151264	11/09/2015	SWITZER, PATRICK B	\$1,277.48	12/29/2015	-\$132.91	\$0.00
	20151210	10/26/2015	TAJBLIK, WILMA	\$897.44	12/14/2015	-\$360.23	\$91.90
						-\$250.00	\$0.00
	2015992	09/14/2015	THAYER, SUSANNE E	\$866.92	12/16/2015		
	20151121	10/07/2015	TIETJE,ROBERT	\$907.15	12/21/2015	-\$440.43	\$0.00
							avv
	2015995	09/17/2015	TIMBS,ALVIN	\$871.08	12/23/2015	-\$17.54	\$0.00
	2015995 2015673	09/17/2015 06/28/2015	TIMBS,ALVIN VALLIER,DANIELLE C	\$871.08 \$876.63	12/23/2015	-\$17.54 -\$347.27	\$88.60

Page 4 of 10 1/9/2016 E47

EXEC	UTIVE SUMM	IARY				CITY	F NAPOLEON
	2015904	08/22/2015	VANDENBROEK, JACQUELINE M	\$894.66	12/11/2015	-\$91.46	\$0.00
	20151291	11/14/2015	VON DEYLEN, CONNIE R	\$568.55	12/31/2015	-\$113.97	\$250.00
	20151254	11/07/2015	WAINSCOTT, NICKOLAUS R	\$578.26	12/31/2015	-\$184.27	\$184.88
	20151274	11/11/2015	WARDLOW, CAROL	\$569.94	12/31/2015	-\$287.18	\$73.26
	2015658	06/25/2015	WATERS, JHALIL	\$1,246.33	12/21/2015	-\$174.37	\$0.00
	20151073	09/30/2015	WESTHOVEN, MATTHEW	\$1,352.37	12/29/2015	-\$140.26	\$0.00
	2015613	06/13/2015	WHITNEY, LINDA	\$582.42	12/22/2015	-\$205.08	\$0.00
	20151234	11/02/2015	WILCOX, KENNETH W	\$872.47	12/31/2015	-\$169.96	\$702.51
	20151312	11/19/2015	YODER, CORRINA	\$875.25	12/29/2015	-\$169.96	\$0.00
	20151318	11/21/2015	YODER, CORRINA	\$583.81	12/29/2015	-\$90.28	\$0.00
	20151322	11/24/2015	YODER, CORRINA	\$586.58	12/29/2015	-\$90.28	\$0.00
	20151102	10/04/2015	YOUNG, CAROLYN J	\$905.76	12/23/2015	-\$93.22	\$0.00
	2015598	06/08/2015	ZENDE JR., WILLIAM A	\$579.64	12/09/2015	-\$293.21	-\$11.60

**Total Receipt Count:** 

138

Net Receipt Amount:

-\$31,190.66

# 6 Month Charge/Receipt Summary by Payer

		CHAI	RGES						GRO	SS RECEIR	PTS		
Jul	Aug	Sep	Oct	Nov	Dec	Average	Jul	Aug	Sep	Oct	Nov	Dec	Average
MEDICARE													
\$24,561	\$33,405	\$40,473	\$37,688	\$12,538	\$56,206	\$34,145	\$11,700	\$10,795	\$13,130	\$24,518	\$12,528	\$16,720	\$14,898
MEDICAID	нмо					A 1 1 1 1 1 1 1 1 1 1 1 1 1 1 1 1 1 1 1							
\$13,171	\$13,331	\$8,080	\$15,398	\$3,789	\$15,226	\$11,499	\$1,137	\$2,759	\$2,471	\$1,447	\$1,661	\$1,732	\$1,868
MEDICARE	нмо												
\$8,479	\$11,563	\$12,009	\$11,873	\$900	\$6,986	\$8,635	\$1,683	\$4,278	\$2,752	\$6,519	\$2,490	\$2,963	\$3,447
SELF PAY													
-\$638	\$7,145	\$6,451	\$5,558	-\$4,714	\$27,576	\$6,896	\$4,156	\$542	\$3,045	\$2,466	\$3,441	\$3,609	\$2,876
COMMERC	IAL PAPER												
\$4,726	\$1,830	\$6,426	\$1,104	-\$1,058	\$9,068	\$3,683	\$196	\$1,325	\$1,352	\$1,465	\$2,299	\$1,595	\$1,372
MEDICAID													
\$2,653	\$4,195	\$3,560	\$1,145	\$864	\$8,621	\$3,506	\$170	\$260	\$0	\$1,078	\$168	\$1,145	\$470
ANTHEM													
\$2,491	\$3,514	\$0	\$8,089	\$1,762	\$668	\$2,754	\$1,357	\$1,844	\$1,197	\$1,072	\$1,635	\$354	\$1,243
MEDICAL N	<b>IUTUAL</b>												
-\$290	\$5,306	\$2,962	\$4,764	\$0	\$1,785	\$2,421	\$1,311	-\$88	\$1,539	\$2,250	\$995	\$88	\$1,016
AETNA LIF	E												
\$1,763	\$2,987	\$3,181	\$592	-\$878	\$4,057	\$1,950	\$1,210	\$505	\$408	\$1,387	\$1,110	\$1,266	\$981
AUTO INSU	RANCE												
\$1,750	\$1,765	\$0	\$2,721	\$3,635	\$0	\$1,645	\$0	\$1,180	\$878	\$2,382	\$947	\$542	\$988
Others													
\$3,235	\$2,678	\$5,867	-\$674	\$326	\$3,272	\$2,451	\$3,334	\$2,361	\$1,204	\$2,212	\$359	\$1,864	\$1,889
otals	\$87,719		\$88,257		\$133,466			\$25,761		\$46,795		\$31,879	
\$61,902		\$89,009		\$17,164		\$79,586	\$26,252		\$27,976		\$27,634	-200	\$31,050

CITY OF NAPOLEON

# EMS Runs by Post Date

					,		
	_		Chg	Base			
Run Date	Run#	Patient Name	Code	Charge	Mileage	Total	
10/12/2015	20151152	ELLINGSWORTH, JEAN	ALS1	\$833.64	\$58.25	\$891.89	
10/12/2015	20151153	RENTZ,JEFF R	BLS	\$542.20	\$52.70	\$594.90	
10/12/2015	20151157	RENTZ,JEFF R	ALS1	\$833.64	\$48.54	\$882.18	
10/12/2015	20151158	PHILLIPS,ZACHARIAH	ALS1	\$833.64	\$37.44	\$871.08	
10/12/2015	20151147	RADEL, RICHARD R	ALS1	\$833.64	\$54.09	\$887.73	
10/12/2015	20151155	FRANZ, DONOVAN	ALS1	\$833.64	\$62.41	\$896.05	
10/12/2015	20151159	GRIFFITH, JEANETTE	ALS1	\$833.64	\$55.48	\$889.12	
10/13/2015	20151161	STEWARDEVANS, QUINNILAN F	ALS1	\$833.64	\$58.25	\$891.89	
10/13/2015	20151160	ANDERSON, THERESA M	ALS1	\$833.64	\$40.22	\$873.86	
10/14/2015	20151165	VALLIER, DANIELLE C	BLS	\$542.20	\$42.99	\$585.19	
10/15/2015	20151168	ILIFF, MARY ANN	ALS1	\$833.64	\$49.93	\$883.57	
10/15/2015	20151172	DENNIE, PHILLIP J	ALS1	\$833.64	\$42.99	\$876.63	
10/16/2015	20151177	BATHURST, LINDA	ALS1	\$833.64	\$38.83	\$872.47	
10/17/2015	20151178	GREGORY, MARGIE N	ALS1	\$833.64	\$48.54	\$882.18	
10/17/2015	20151179	WILCOX,KENNETH W	ALS1	\$833.64	\$40.22	\$873.86	
10/17/2015	20151179		ALS1	\$833.64	\$56.86	\$890.50	
		HAHN,RUTH A	ALS1	\$833.64	\$27.74		
10/17/2015	20151180	MILLER, LINDA L				\$861.38	
10/18/2015	20151183	MARTINEZ,AMY J	BLS	\$542.20	\$54.09	\$596.29	
10/20/2015	20151192	MEYER,HILDEGARDE M	BLS	\$542.20	\$47.15	\$589.35	
10/20/2015	20151187	MENGERINK, JIM	BLS	\$542.20	\$42.99	\$585.19	
10/20/2015	20151190	PAYTAS, JOSEPH	BLS	\$542.20	\$18.03	\$560.23	
10/22/2015	20151195	HELMS,WAYNE E	ALS1	\$833.64	\$51.31	\$884.95	
10/22/2015	20151197	SCHMITZ,ANDREW	BLS	\$542.20	\$40.22	\$582.42	
10/22/2015	20151198	OEHLER,TERESA D	ALS1	\$833.64	\$69.35	\$902.99	
10/23/2015	20151199	MCCULLOH,LINDSAY	ALS1	\$833.64	\$41.61	\$875.25	
10/23/2015	20151200	WARD,ADAN	ALS1	\$833.64	\$617.21	\$1,450.85	
0/26/2015	20151211	ANDREWS,LISA M	ALS1	\$833.64	\$786.42	\$1,620.06	
10/26/2015	20151206	MILLER, SUZETTE R	BLS	\$542.20	\$589.47	\$1,131.67	
10/29/2015	20151222	HUSTON, MARILYN	BLS	\$833.64	\$375.87	\$1,209.51	
10/29/2015	20151219	GREGORY, NOAH	BLS	\$542.20	\$568.67	\$1,110.87	
11/02/2015	20151234	WILCOX, KENNETH W	ALS1	\$833.64	\$38.83	\$872.47	
11/02/2015	20151235	SNOW, JAMES	ALS1	\$833.64	\$65.18	\$898.82	
11/03/2015	20151237	DURBIN, LINDSAY	ALS2	\$1,160.34	\$44.38	\$1,204.72	
11/03/2015	20151236	MILLER, LINDA L	BLS	\$542.20	\$26.35	\$568.55	
11/04/2015	20151243	NEWELL, JAMES	ALS1	\$833.64	\$51.31	\$884.95	
11/04/2015	20151238	BEACH, CHRISTOPHER S	BLS	\$542.20	\$41.61	\$583.81	
11/04/2015	20151241	ZIMMERMAN, FELESHA A	BLS	\$542.20	\$45.77	\$587.97	
11/04/2015	20151242	ONWELLER, ARLENE M	BLS	\$833.64	\$507.64	\$1,341.28	
11/04/2015	20151244	MCCOLLEY, SUZANNE	ALS1	\$833.64	\$59.64	\$893.28	
11/05/2015	20151246	TAJBLIK, WILMA	ALS1	\$833.64	\$40.22	\$873.86	
11/05/2015	20151247	TAJBLIK, WILMA	BLS	\$542.20	\$49.93	\$592.13	
11/05/2015	20151247	SHANK, JASON L	BLS	\$833.64	\$395.29	\$1,228.93	
11/06/2015	20151252	PANNING, ALMEDA E	ALS1	\$833.64	\$116.50	\$950.14	
11/06/2015	20151232	ARMSTRONG, JOSHUA A	ALS1	\$833.64	\$34.67	\$868.31	
	20151249	JOHNSTON DOLORIS	ALS1	\$833.64	\$51.31	\$884.95	
11/06/2015		MARTINEZ, JOHN P	ALS1	\$833.64	\$76.28	\$909.92	
11/06/2015	20151251		ALS1	\$833.64	\$58.25	\$891.89	
11/07/2015	20151253	ELLINGSWORTH, JEAN					
11/07/2015	20151256	ALVAREZ,NANO	BLS	\$542.20	\$44.38	\$586.58 \$578.36	
11/07/2015	20151254	WAINSCOTT, NICKOLAUS R	BLS	\$542.20	\$36.06	\$578.26	
11/08/2015	20151259	MUNCY, WILLIAM L	ALS1	\$833.64	\$40.22	\$873.86	
11/08/2015	20151258	JOHNSTON, DOLORIS	BLS	\$542.20	\$51.31	\$593.51	
11/09/2015	20151265	HAYMAN,KATHY S	ALS1	\$833.64	\$69.35	\$902.99	
11/09/2015	20151260	HEFFLINGER, MARY L	ALS1	\$833.64	\$45.77	\$879.41	
11/09/2015	20151262	SWITZER, PATRICK B	ALS1	\$833.64	\$41.61	\$875.25	
11/09/2015	20151264	SWITZER, PATRICK B	ALS1	\$833.64	\$443.84	\$1,277.48	
11/09/2015	20151261	LEUCK,RUTH	ALS1	\$833.64	\$47.15	\$880.79	
11/10/2015	20151273	BURKE, JOHN	ALS1	\$833.64	\$131.76	\$965.40	
11/10/2015	20151271	GIESIGESCHROEN,LORI A	BLS	\$542.20	\$40.22	\$582.42	
Page 6 of 10			1/9/2016			E47	

•						CITY OF NAPOLEON
EXECUTIVE	SUMMARY				407.71	
11/10/2015	20151266	MILLER, LINDA L	ALS1	\$833.64	\$27.74	\$861.38
11/11/2015	20151277	BRANDT, NORBERT H	BLS	\$542.20	\$48.54	\$590.74
11/11/2015	20151276	WEBER, CHARLEEN	BLS	\$833.64	\$453.54	\$1,287.18 \$908.53
1/11/2015	20151278	MACK,ROBERTA K	ALS1	\$833.64	\$74.89	\$569.94
, 1/11/2015	20151274	WARDLOW, CAROL	BLS	\$542.20	\$27.74 \$45.77	\$879.41
11/12/2015	20151279	BADENHOP, ELMER W	ALS1	\$833.64 \$833.64	\$31.90	\$865.54
11/12/2015	20151281	WHITE, ROBERT L	ALS1	\$833.64	\$27.74	\$861.38
11/13/2015	20151288	SCHIFFER, DAVID	ALS1 BLS	\$542.20	\$55.48	\$597.68
11/13/2015	20151284	HICKEY,LAUREEN E	ALS1	\$833.64	\$42.99	\$876.63
11/13/2015	20151283	KEECH, KATHERINE	ALS1	\$833.64	\$37.44	\$871.08
11/13/2015	20151285	TALIKKA, CARISSA A	BLS	\$542.20	\$27.74	\$569.94
11/13/2015	20151282	BRENNEMAN, LINDA S	BLS	\$542.20	\$26.35	\$568.55
11/14/2015	20151291	VON DEYLEN, CONNIE R	ALS1	\$833.64	\$110.96	\$944.60
11/15/2015	20151294	REYNOLDS, ANTHONY	ALS1	\$833.64	\$33.28	\$866.92
11/16/2015	20151295	MCBRIDE, JEFFREY PRIGGIE, ALFRED W	ALS1	\$833.64	\$527.06	\$1,360.70
11/17/2015	20151299	HICKEY, LAUREEN E	BLS	\$542.20	\$49.93	\$592.13
11/17/2015	20151298	TIETJE,ROBERT	BLS	\$542.20	\$48.54	\$590.74
11/17/2015	20151300		ALS1	\$833.64	\$48.54	\$882.18
11/17/2015	20151297	RENTZ, JEFF R	ALS1	\$833.64	\$38.83	\$872.47
11/18/2015	20151308	BEARD, RONALD E	ALS1	\$833.64	\$27.74	\$861.38
11/18/2015	20151304	CAVAZOS,ALICE	ALS1	\$833.64	\$40.22	\$873.86
11/18/2015	20151307	COLLINS, DOROTHY L	ALS1	\$833.64	\$13.87	\$847.51
11/18/2015	20151309	SAALAH,OMAR	BLS	\$542.20	\$457.71	\$999.91
11/18/2015	20151303	YOUNG,MARY	ALS1	\$833.64	\$48.54	\$882.18
11/19/2015	20151310	GILLESPIE,MILDRED	ALS1	\$833.64	\$235.79	\$1,069.43
11/19/2015	20151311	GILLESPIE,MILDRED	ALS1	\$833.64	\$41.61	\$875.25
11/19/2015	20151312	YODER,CORRINA CARPENTER,SHIRLEY L	ALS1	\$833.64	\$79.05	\$912.69
11/21/2015	20151315		BLS	\$542.20	\$41.61	\$583.81
11/21/2015	20151318	YODER,CORRINA REED,JASON D	ALS1	\$833.64	\$41.61	\$875.25
11/21/2015	20151313		BLS	\$542.20	\$38.83	\$581.03
11/21/2015	20151316	LUST,ISAAC ALVARADO,TAMMY S	ALS1	\$833.64	\$52.70	\$886.34
11/22/2015	20151319	ALEXANDER, LUELLA M	ALS1	\$833.64	\$33.28	\$866.92
.1/23/2015	20151321	GILLESPIE,MILDRED	ALS1	\$833.64	\$48.54	\$882.18
11/23/2015	20151320	PORTER, MANFORD L	ALS1	\$833.64	\$55.48	\$889.12
11/24/2015	20151323	YODER, CORRINA	BLS	\$542.20	\$44.38	\$586.58
11/24/2015	20151322	HILLS, CAROLYN V	ALS1	\$833.64	\$40.22	\$873.86
11/25/2015	20151328 20151324	BAKER, DOUGLAS	ALS1	\$833.64	\$55.48	\$889.12
11/25/2015	20151324	HORNER,LIBERTTI S	ALS1	\$833.64	\$54.09	\$887.73
11/25/2015 11/25/2015	20151327	JONES, DERRICK	ALS1	\$833.64	\$97.09	\$930.73
11/26/2015	20151323	CROACH,GLADYS M	ALS1	\$833.64	\$38.83	\$872.47
11/26/2015	20151331	HOWELL, EILEEN R	ALS1	\$833.64	\$44.38	\$878.02
11/27/2015	20151332	CUPP,DONNA	BLS	\$542.20	\$42.99	\$585.19
11/27/2015	20151337	FISHER, JONATHAN P	ALS1	\$833.64	\$48.54	\$882.18
11/27/2015	20151335	GILLESPIE, MILDRED	BLS	\$542.20	\$55.48	\$597.68
11/27/2015	20151340	HUMMEL,ERIC	BLS	\$542.20	\$65.18	\$607.38
11/27/2015	20151333	KURTZ,GERTRUDE M	ALS1	\$833.64	\$48.54	\$882.18
11/27/2015	20151334	RILEY,O JUNE	ALS1	\$833.64	\$40.22	\$873.86
11/27/2015	20151338	RILEY,O JUNE	ALS1	\$833.64	\$388.36	\$1,222.00
11/27/2015	20151336	ZIMMERMANFRETZ, MARILYN	ALS1	\$833.64	\$76.28	\$909.92
11/28/2015	20151347	BRUBAKER, KENNETH H	ALS1	\$833.64	\$40.22	\$873.86
11/28/2015	20151344	ELDER, CHRISTOPHER	ALS1	\$833.64	\$56.86	\$890.50
11/28/2015	20151342	CORDES,HILDEGARD	BLS	\$542.20	\$51.31	\$593.51
11/28/2015	20151349	DOAN, JAMES A	ALS1	\$833.64	\$45.77	\$879.41
11/28/2015	20151345	KESSLER,MARK A	ALS1	\$833.64	\$67.96	\$901.60
11/28/2015	20151348	SHULTZ, ROBERT	ALS1	\$833.64	\$41.61	\$875.25
11/28/2015	20151343	MILLER, LINDA L	BLS	\$542.20	\$27.74	\$569.94
11/29/2015	20151353	ANDERSON, NANCY P	ALS1	\$833.64	\$47.15	\$880.79
11/29/2015	20151351	HANSON,NORMA L	BLS	\$542.20	\$27.74	\$569.94
11/29/2015	20151352	DOAN, JAMES A	ALS1	\$833.64	\$54.09	\$887.73
11/29/2015	20151350	BADERTSCHER, JENNIE M	ALS2	\$1,160.34	\$40.22	\$1,200.56
11/30/2015	20151355	PATTERSON, PEGGY	ALS1	\$833.64	\$37.44	\$871.08 \$1.201.95
12/01/2015	20151356	BARRETT, ANTHONY J	ALS2	\$1,160.34	\$41.61	\$1,201.95

Page 7 of 10 1/9/2016 E47

12/02/2015   20151367	EXECUTIVE	SUMMARY					CITY OF NAPOLEON
12/04/2015   20151361   MENCERINK, JIM   ALS1   \$833,64   \$42.99   \$876.63   2/04/2015   20151364   LUST, ISAAC   BLS   \$542.20   \$27.74   \$569.94   2/04/2015   20151370   KESSLER, MARK A   BLS   \$542.20   \$7.73   \$512.93   2/04/2015   20151362-1   IRVING, MARTIN   BLS   \$542.20   \$70.73   \$512.93   2/04/2015   20151367   SMITH, PEYTON R   BLS   \$833.64   \$560.34   \$1,393.98   2/04/2015   20151371   REED, DONNA L   BLS   \$542.20   \$49.93   \$5592.13   2/05/2015   20151371   REED, DONNA L   BLS   \$542.20   \$49.93   \$5592.13   2/05/2015   20151377   LUST, ISAAC   ALS1   \$833.64   \$445.77   \$879.41   2/05/2015   20151377   LUST, ISAAC   ALS1   \$833.64   \$42.99   \$876.63   2/05/2015   20151373   DAVIS, RICHAE   ALS1   \$833.64   \$42.99   \$876.63   2/05/2015   20151373   DAVIS, RICHAE   ALS1   \$833.64   \$42.99   \$876.63   2/07/2015   20151373   DAVIS, RICHAE   ALS1   \$833.64   \$447.15   \$880.79   2/07/2015   20151380   HARTMAN, MARGARET   ALS1   \$833.64   \$445.77   \$589.95   2/07/2015   20151382   HOGREFE, MARYLYN   ALS1   \$833.64   \$48.54   \$882.18   2/07/2015   20151381   BRODMAN, ANNA L   ALS1   \$833.64   \$48.54   \$89.35   \$902.99   2/07/2015   20151381   BRODMAN, ANNA L   ALS1   \$833.64   \$45.40   \$55.48   \$889.12   2/09/2015   20151386   REX, RONALD   ALS1   \$833.64   \$55.48   \$889.12   2/09/2015   20151387   ELLERBROCK, ANGELA K   ALS1   \$833.64   \$40.22   \$558.42   2/09/2015   20151389   BATHURST, LINDA   ALS1   \$833.64   \$40.22   \$568.55   3/07/2015   20151392   HELMS, WAYNE E   BLS   \$542.20   \$40.22   \$568.55   3/07/2015   20151396   WATCHMAN, LAWRENCE   ALS1   \$833.64   \$44.02   \$873.86   3/07/2015   20151396   WATCHMAN, LAWRENCE   ALS1   \$833.64   \$44.02   \$873.86   3/07/2015   20151399   WILCON, RICHARD   ALS1   \$833.64   \$44.02   \$873.86   3/07/2015   20151399   WATCHMAN, LAWRENCE   ALS1   \$833.64   \$44.02   \$873.86   3/07/2015   20151399   WATCHMAN, LAWRENCE   ALS1   \$833.64   \$44.57   \$879.94   3/07/2015   20151400   FRY, BERNADINE   ALS1   \$833.64   \$44.57   \$879.94   3/07/2015   20151400   FRY, BER	12/02/2015	20151357	PHILLIPS, ZACHARIAH	ALS1	\$833.64	\$48.54	\$882.18
2004/2015   20151376   LUST,ISAAC   BLS   \$542.20   \$27.74   \$569.94	12/03/2015	20151365	LUDEMAN, CLARENCE	ALS1	\$833.64	\$41.61	\$875.25
2004/2015   20151370   KESSLER,MARK A   BLS   \$542.20   \$83.22   \$625.42	12/04/2015	20151361	MENGERINK, JIM	ALS1	\$833.64	\$42.99	\$876.63
12/04/2015   20151362-1   IRVING,MARTIN   BLS   \$542.20   \$70.73   \$612.93     12/04/2015   20151371   REED,DONNA L   BLS   \$833.64   \$560.34   \$1,393.98     12/05/2015   20151371   REED,DONNA L   BLS   \$5542.20   \$49.93   \$592.13     12/05/2015   20151374   GREENBLATT,DIANE   ALS1   \$833.64   \$45.77   \$879.41     12/05/2015   20151373   DAVIS,RICHAE   ALS1   \$833.64   \$42.99   \$876.63     12/05/2015   20151373   DAVIS,RICHAE   ALS1   \$833.64   \$42.99   \$876.63     12/05/2015   20151373   DAVIS,RICHAE   ALS1   \$833.64   \$442.99   \$876.63     12/05/2015   20151376   FAHY,JULIE   BLS   \$542.20   \$47.15   \$589.35     12/07/2015   20151380   HARTIMAN,MARGARET   ALS1   \$833.64   \$48.54   \$882.18     12/07/2015   20151382   HOGREFE,MARYLYN   ALS1   \$833.64   \$69.35   \$902.99     12/07/2015   20151384   GRUBB,AMBER   BLS   \$542.20   \$27.74   \$569.94     12/07/2015   20151385   REX,RONALD   ALS1   \$833.64   \$77.67   \$911.31     12/07/2015   20151386   YODER,CORRINA   BLS   \$542.20   \$40.22   \$582.42     12/09/2015   20151386   YODER,CORRINA   BLS   \$542.20   \$40.22   \$582.42     12/09/2015   20151389   BATHURST,LINDA   ALS1   \$833.64   \$37.44   \$871.08     12/09/2015   20151389   BATHURST,LINDA   ALS1   \$833.64   \$37.44   \$871.08     12/10/2015   20151392   HELMS,WAYNE E   BLS   \$542.20   \$38.83   \$581.03     12/10/2015   20151394   OBERHAUS,RYAN M   ALS1   \$833.64   \$63.80   \$897.44     12/12/2015   20151394   OBERHAUS,RYAN M   ALS1   \$833.64   \$63.80   \$897.44     12/12/2015   20151399   WILSON,RICHARD   ALS1   \$833.64   \$84.60   \$918.24     12/12/2015   20151398-1   STEINER,MICHAELE   BLS   \$542.20   \$26.35   \$568.55     12/12/2015   20151398-1   STEINER,MICHAELE   BLS   \$833.64   \$45.77   \$879.41     12/12/2015   20151398-1   STEINER,MICHAELE   BLS   \$833.64   \$45.77   \$879.41     12/12/2015   20151398-1   STEINER,MICHELE   BLS   \$542.20   \$22.19   \$564.39     12/12/2015   20151404   GRAY,MARY E   ALS1   \$833.64   \$48.54   \$882.18     12/16/2015   20151413   JOHNSON,SANDRA   ALS1   \$833.64   \$48.54   \$882.18	2/04/2015	20151364	LUST,ISAAC	BLS	\$542.20	\$27.74	\$569.94
12/04/2015   20151367   REED,DONNA L   BLS   \$833.64   \$560.34   \$1,393.98   12/04/2015   20151374   REED,DONNA L   BLS   \$542.20   \$49.93   \$592.13   12/05/2015   20151374   GREENBLATT,DIANE   ALS1   \$833.64   \$445.77   \$879.41   12/05/2015   20151377   LUST,ISAAC   ALS1   \$833.64   \$447.15   \$880.79   12/05/2015   20151373   DAVIS,RICHAE   ALS1   \$833.64   \$47.15   \$880.79   12/05/2015   20151376   FAHY,JULIE   BLS   \$542.20   \$47.15   \$589.35   12/07/2015   20151380   HARTMAN,MARGARET   ALS1   \$833.64   \$48.54   \$882.18   12/07/2015   20151382   HOGREFE,MARYLYN   ALS1   \$833.64   \$69.35   \$902.99   12/07/2015   20151381   BRODMAN,ANNA L   ALS1   \$833.64   \$69.35   \$902.99   12/07/2015   20151381   BRODMAN,ANNA L   ALS1   \$833.64   \$77.67   \$911.31   12/07/2015   20151385   REX,RONALD   ALS1   \$833.64   \$75.67   \$911.31   12/07/2015   20151385   REX,RONALD   ALS1   \$833.64   \$75.67   \$911.31   12/07/2015   20151387   ELLERBROCK,ANGELA K   ALS1   \$833.64   \$77.67   \$911.31   12/09/2015   20151387   ELLERBROCK,ANGELA K   ALS1   \$833.64   \$37.44   \$871.08   12/09/2015   20151389   BATHURST,LINDA   ALS1   \$833.64   \$40.22   \$873.86   12/10/2015   20151392   HELMS,WAYNE E   BLS   \$542.20   \$340.22   \$873.86   12/10/2015   20151394   OBERHAUS,RYAN M   ALS1   \$833.64   \$63.80   \$897.44   12/12/2015   20151394   OBERHAUS,RYAN M   ALS1   \$833.64   \$63.80   \$897.44   12/12/2015   20151399   WATCHMAN,LAWRENCE   ALS1   \$833.64   \$63.80   \$897.44   12/12/2015   20151399   WATCHMAN,LAWRENCE   ALS1   \$833.64   \$44.22   \$879.81   12/12/2015   20151399   WALCOM,RICHARD   ALS1   \$833.64   \$44.577   \$879.41   12/12/2015   20151398   DRIVER,ANDREW   BLS   \$542.20   \$551.31   \$893.51   12/12/2015   20151398   DRIVER,ANDREW   BLS   \$542.20   \$551.31   \$893.64   \$44.577   \$879.41   12/12/2015   20151398   DRIVER,ANDREW   BLS   \$542.20   \$52.19   \$564.39   12/12/2015   20151398   DRIVER,ANDREW   BLS   \$542.20   \$45.77   \$886.34   12/12/2015   20151404   GRAY,MARY   E   ALS1   \$833.64   \$44.54   \$882.18   12/12/2015   20151404   GR	.2/04/2015	20151370	KESSLER,MARK A	BLS	\$542.20	\$83.22	\$625.42
12/04/2015   20151371   REED,DONNA L   BLS   \$\$42.20   \$49.93   \$592.13   12/05/2015   20151374   GREENBLATT,DIANE   ALS1   \$833.64   \$42.99   \$876.63   12/05/2015   20151373   DAVIS,RICHAE   ALS1   \$833.64   \$42.99   \$876.63   12/05/2015   20151373   DAVIS,RICHAE   ALS1   \$833.64   \$47.15   \$880.79   12/05/2015   20151376   FAHY,JULIE   BLS   \$542.20   \$47.15   \$569.35   12/07/2015   20151380   HARTMAN,MARGARET   ALS1   \$833.64   \$48.54   \$882.18   12/07/2015   20151380   HARTMAN,MARGARET   ALS1   \$833.64   \$48.54   \$882.18   12/07/2015   20151380   HARTMAN,MARGARET   BLS   \$542.20   \$27.74   \$569.94   12/07/2015   20151384   GRUBB,AMBER   BLS   \$542.20   \$27.74   \$569.94   12/07/2015   20151381   BRODMAN,ANNA L   ALS1   \$833.64   \$77.67   \$911.31   12/07/2015   20151385   REX,RONALD   ALS1   \$833.64   \$55.48   \$889.12   12/08/2015   20151386   YODER,CORRINA   BLS   \$542.20   \$40.22   \$562.42   12/09/2015   20151386   YODER,CORRINA   BLS   \$542.20   \$40.22   \$562.42   12/09/2015   20151389   BATHURST,LINDA   ALS1   \$833.64   \$37.44   \$871.08   12/09/2015   20151392   HELMS,WAYNE E   BLS   \$542.20   \$38.83   \$581.03   12/10/2015   20151394   OBERHAUS,RYAN M   ALS1   \$833.64   \$63.80   \$897.44   12/12/2015   20151394   OBERHAUS,RYAN M   ALS1   \$833.64   \$63.80   \$897.44   12/12/2015   20151402   PALAMARA,BONNIE   ALS1   \$833.64   \$63.80   \$897.44   12/12/2015   20151402   PALAMARA,BONNIE   ALS1   \$833.64   \$64.00   \$918.24   12/12/2015   20151399   WILSON,RICHARD   ALS1   \$833.64   \$64.577   \$879.41   12/12/2015   20151398   WATCHMAN,LAWRENCE   ALS1   \$833.64   \$44.577   \$879.41   12/12/2015   20151398   WATCHMAN,LAWRENCE   ALS1   \$833.64   \$44.577   \$879.41   12/12/2015   20151398   DRIVER,ANDREW   BLS   \$542.20   \$51.31   \$593.51   12/12/2015   20151398   DRIVER,ANDREW   BLS   \$542.20   \$22.19   \$564.39   12/12/2015   20151398   DRIVER,ANDREW   BLS   \$542.20   \$22.19   \$564.39   12/12/2015   20151400   FRY,BERNADINE   ALS1   \$833.64   \$44.577   \$879.41   12/12/2015   20151398   DRIVER,ANDREW   BLS   \$542.20	12/04/2015	20151362-1	IRVING, MARTIN	BLS	\$542.20	\$70.73	\$612.93
12/05/2015   20151374   GREENBLATT, DIANE   ALS1   \$833.64   \$45.77   \$879.41   12/05/2015   20151373   DAVIS, RICHAE   ALS1   \$833.64   \$47.15   \$880.79   12/05/2015   20151376   FAHY, JULIE   BLS   \$542.20   \$47.15   \$880.79   12/05/2015   20151376   FAHY, JULIE   BLS   \$542.20   \$47.15   \$589.35   12/07/2015   20151380   HARTMAN, MARGARET   ALS1   \$833.64   \$48.54   \$882.18   12/07/2015   20151382   HOGREFE, MARYLYN   ALS1   \$833.64   \$69.35   \$902.99   12/07/2015   20151384   GRUBB, AMBER   BLS   \$542.20   \$27.74   \$569.94   12/07/2015   20151385   REX, RONALD   ALS1   \$833.64   \$77.67   \$911.31   12/07/2015   20151385   REX, RONALD   ALS1   \$833.64   \$77.67   \$911.31   12/07/2015   20151385   REX, RONALD   ALS1   \$833.64   \$55.48   \$889.12   12/08/2015   20151386   YODER, CORRINA   BLS   \$542.20   \$40.22   \$582.42   12/09/2015   20151387   ELLERBROCK, ANGELA K   ALS1   \$833.64   \$37.44   \$871.08   12/09/2015   20151389   BATHURST, LINDA   ALS1   \$833.64   \$40.22   \$873.86   12/10/2015   20151392   HELMS, WAYNE E   BLS   \$542.20   \$38.83   \$581.03   12/10/2015   20151394   OBERHAUS, RYAN M   ALS1   \$833.64   \$63.80   \$897.44   12/12/2015   20151396   WATCHMAN, LAWRENCE   ALS1   \$833.64   \$63.80   \$897.44   12/12/2015   20151399   WILSON, RICHARD   ALS1   \$833.64   \$64.60   \$918.24   12/12/2015   20151399   WILSON, RICHARD   ALS1   \$833.64   \$64.60   \$918.24   12/12/2015   20151399   WILSON, RICHARD   ALS1   \$833.64   \$45.77   \$879.41   12/12/2015   20151399   WILSON, RICHARD   ALS1   \$833.64   \$45.77   \$879.41   12/12/2015   20151398-1   STEINER, MICHELE   BLS   \$542.20   \$22.19   \$564.39   12/12/2015   20151404   GRAY, MARY E   ALS1   \$833.64   \$44.38   \$878.02   12/14/2015   20151404   GRAY, MARY E   ALS1   \$833.64   \$44.38   \$878.02   12/14/2015   20151404   GRAY, MA	12/04/2015	20151367	SMITH, PEYTON R	BLS	\$833.64	\$560.34	\$1,393.98
12/05/2015         20151377         LUST,ISAAC         ALS1         \$833.64         \$42.99         \$876.63           12/05/2015         20151373         DAVIS,RICHAE         ALS1         \$833.64         \$47.15         \$880.79           12/05/2015         20151376         FAHY,JULIE         BLS         \$542.20         \$47.15         \$589.35           12/07/2015         20151380         HARTMAN,MARGARET         ALS1         \$833.64         \$48.54         \$882.18           12/07/2015         20151384         GRUBB,AMBER         BLS         \$542.20         \$27.74         \$569.94           12/07/2015         20151384         GRUBB,AMBER         BLS         \$542.20         \$27.74         \$569.94           12/07/2015         20151385         BRODMAN,ANNA L         ALS1         \$833.64         \$77.67         \$911.31           12/07/2015         20151386         PODER, CORRINA         BLS         \$55.48         \$889.12           12/09/2015         20151386         YODER, CORRINA         BLS         \$542.20         \$40.22         \$582.42           12/09/2015         20151389         BATHURST, LINDA         ALS1         \$833.64         \$37.44         \$871.08           12/10/2015         20151399         HE	12/04/2015	20151371	REED, DONNA L	BLS	\$542.20	\$49.93	\$592.13
12/05/2015         20151373         DAVIS,RICHAE         ALS1         \$833.64         \$47.15         \$880.79           12/05/2015         20151376         FAHY, JULIE         BLS         \$542.20         \$47.15         \$589.35           12/07/2015         20151380         HARTMAN,MARGARET         ALS1         \$833.64         \$48.54         \$882.18           12/07/2015         20151382         HOGREFE,MARYLYN         ALS1         \$833.64         \$69.95         \$902.99           12/07/2015         20151384         GRUBB,AMBER         BLS         \$542.20         \$27.74         \$569.94           12/07/2015         20151381         BRODMAN,ANNA L         ALS1         \$833.64         \$77.67         \$911.31           12/07/2015         20151386         BRODMAN,ANNA L         ALS1         \$833.64         \$55.48         \$889.12           12/08/2015         20151386         YODER,CORRINA         BLS         \$542.20         \$40.22         \$582.42           12/09/2015         20151387         ELLERBROCK,ANGELA K         ALS1         \$833.64         \$37.44         \$871.08           12/10/2015         20151393         BATHURST,LINDA         ALS1         \$833.64         \$40.22         \$873.86           12/10/2015	12/05/2015	20151374	GREENBLATT, DIANE	ALS1	\$833.64	\$45.77	\$879.41
12/05/2015         20151376         FAHY,JULIE         BLS         \$542.20         \$47.15         \$589.35           12/07/2015         20151380         HARTMAN,MARGARET         ALS1         \$833.64         \$48.54         \$882.18           12/07/2015         20151382         HOGREFE,MARYLYN         ALS1         \$833.64         \$69.35         \$902.99           12/07/2015         20151384         GRUBB,AMBER         BLS         \$542.20         \$27.74         \$569.94           12/07/2015         20151381         BRODMAN,ANNA L         ALS1         \$833.64         \$77.67         \$911.31           12/07/2015         20151385         REX,RONALD         ALS1         \$833.64         \$55.48         \$889.12           12/08/2015         20151386         YODER,CORRINA         BLS         \$542.20         \$40.22         \$582.42           12/09/2015         20151387         ELLERBROCK,ANGELA K         ALS1         \$833.64         \$37.44         \$871.08           12/09/2015         20151389         BATHURST,LINDA         ALS1         \$833.64         \$40.22         \$873.86           12/10/2015         20151392         HELMS,WAYNE E         BLS         \$542.20         \$26.35         \$568.55           12/11/2015	12/05/2015	20151377	LUST,ISAAC	ALS1	\$833.64	\$42.99	\$876.63
12/07/2015         20151380         HARTMAN,MARGARET         ALS1         \$833.64         \$48.54         \$882.18           12/07/2015         20151382         HOGREFE,MARYLYN         ALS1         \$833.64         \$69.35         \$902.99           12/07/2015         20151384         GRUBB,AMBER         BLS         \$542.20         \$27.74         \$569.94           12/07/2015         20151381         BRODMAN,ANNA L         ALS1         \$833.64         \$77.67         \$911.31           12/07/2015         20151386         REX,RONALD         ALS1         \$833.64         \$55.48         \$889.12           12/08/2015         20151386         YODER,CORRINA         BLS         \$542.20         \$40.22         \$582.42           12/09/2015         20151386         YODER,CORRINA         BLS         \$542.20         \$40.22         \$582.42           12/09/2015         20151389         BATHURST,LINDA         ALS1         \$833.64         \$37.44         \$871.08           12/10/2015         20151392         HELMS,WAYNE E         BLS         \$542.20         \$38.83         \$581.03           12/11/2015         20151393         ISAKSEN,JOHN         BLS         \$542.20         \$38.83         \$581.03           12/10/2015 <td< td=""><td>12/05/2015</td><td>20151373</td><td>DAVIS,RICHAE</td><td>ALS1</td><td>\$833.64</td><td>\$47.15</td><td>\$880.79</td></td<>	12/05/2015	20151373	DAVIS,RICHAE	ALS1	\$833.64	\$47.15	\$880.79
12/07/2015         20151382         HOGREFE,MARYLYN         ALS1         \$833.64         \$69.35         \$902.99           12/07/2015         20151384         GRUBB,AMBER         BLS         \$542.20         \$27.74         \$569.94           12/07/2015         20151381         BRODMAN,ANNA L         ALS1         \$833.64         \$77.67         \$911.31           12/07/2015         20151385         REX,RONALD         ALS1         \$833.64         \$55.48         \$889.12           12/08/2015         20151386         YODER,CORRINA         BLS         \$542.20         \$40.22         \$582.42           12/09/2015         20151387         ELLERBROCK,ANGELA K         ALS1         \$833.64         \$37.44         \$871.08           12/10/2015         20151389         BATHURST,LINDA         ALS1         \$833.64         \$40.22         \$873.86           12/10/2015         20151399         BALS,WAYNE E         BLS         \$542.20         \$38.83         \$581.03           12/10/2015         20151393         ISAKSEN,JOHN         BLS         \$542.20         \$38.83         \$581.03           12/11/2015         20151394         OBERHAUS,RYAN M         ALS1         \$833.64         \$63.80         \$897.44           12/12/2015	12/05/2015	20151376	FAHY,JULIE	BLS	\$542.20	\$47.15	\$589.35
12/07/2015         20151384         GRUBB,AMBER         BLS         \$542.20         \$27.74         \$569.94           12/07/2015         20151381         BRODMAN,ANNA L         ALS1         \$833.64         \$77.67         \$911.31           12/07/2015         20151385         REX,RONALD         ALS1         \$833.64         \$55.48         \$889.12           12/08/2015         20151386         YODER,CORRINA         BLS         \$542.20         \$40.22         \$582.42           12/09/2015         20151387         ELLERBROCK,ANGELA K         ALS1         \$833.64         \$37.44         \$871.08           12/09/2015         20151389         BATHURST,LINDA         ALS1         \$833.64         \$40.22         \$873.86           12/10/2015         20151392         HELMS,WAYNE E         BLS         \$542.20         \$38.83         \$581.03           12/11/2015         20151393         ISAKSEN,JOHN         BLS         \$542.20         \$38.83         \$581.03           12/11/2015         20151394         OBERHAUS,RYAN M         ALS1         \$833.64         \$61.31         \$884.60           12/12/2015         20151402         PALAMARA,BONNIE         ALS1         \$833.64         \$61.31         \$884.95           12/12/2015	12/07/2015	20151380	HARTMAN, MARGARET	ALS1	\$833.64	\$48.54	\$882.18
12/07/2015         20151381         BRODMAN,ANNA L         ALS1         \$833.64         \$77.67         \$911.31           12/07/2015         20151385         REX,RONALD         ALS1         \$833.64         \$55.48         \$889.12           12/08/2015         20151386         YODER,CORRINA         BLS         \$542.20         \$40.22         \$582.42           12/09/2015         20151387         ELLERBROCK,ANGELA K         ALS1         \$833.64         \$37.44         \$871.08           12/09/2015         20151389         BATHURST,LINDA         ALS1         \$833.64         \$40.22         \$873.86           12/10/2015         20151392         HELMS,WAYNE E         BLS         \$542.20         \$38.83         \$581.03           12/10/2015         20151393         ISAKSEN,JOHN         BLS         \$542.20         \$26.35         \$568.55           12/11/2015         20151394         OBERHAUS,RYAN M         ALS1         \$833.64         \$63.80         \$897.44           12/12/2015         20151402         PALAMARA,BONNIE         ALS1         \$833.64         \$61.31         \$884.95           12/12/2015         20151403         BROWN,DUSTIN         BLS         \$542.20         \$51.31         \$593.51           12/12/2015	12/07/2015	20151382	HOGREFE, MARYLYN	ALS1	\$833.64	\$69.35	\$902.99
12/07/2015         20151385         REX,RONALD         ALS1         \$833.64         \$55.48         \$889.12           12/08/2015         20151386         YODER,CORRINA         BLS         \$542.20         \$40.22         \$582.42           12/09/2015         20151387         ELLERBROCK,ANGELA K         ALS1         \$833.64         \$37.44         \$871.08           12/09/2015         20151389         BATHURST,LINDA         ALS1         \$833.64         \$40.22         \$873.86           12/10/2015         20151392         HELMS,WAYNE E         BLS         \$542.20         \$38.83         \$581.03           12/10/2015         20151393         ISAKSEN,JOHN         BLS         \$542.20         \$26.35         \$568.55           12/11/2015         20151394         OBERHAUS,RYAN M         ALS1         \$833.64         \$63.80         \$897.44           12/12/2015         20151402         PALAMARA,BONNIE         ALS1         \$833.64         \$51.31         \$884.95           12/12/2015         20151403         BROWN,DUSTIN         BLS         \$542.20         \$51.31         \$593.51           12/12/2015         20151403         BROWN,DUSTIN         BLS         \$542.20         \$51.31         \$593.51           12/12/2015	12/07/2015	20151384	GRUBB, AMBER	BLS	\$542.20	\$27.74	\$569.94
12/08/2015         20151386         YODER,CORRINA         BLS         \$542.20         \$40.22         \$582.42           12/09/2015         20151387         ELLERBROCK,ANGELA K         ALS1         \$833.64         \$37.44         \$871.08           12/09/2015         20151389         BATHURST,LINDA         ALS1         \$833.64         \$40.22         \$873.86           12/10/2015         20151392         HELMS,WAYNE E         BLS         \$542.20         \$38.83         \$581.03           12/10/2015         20151393         ISAKSEN,JOHN         BLS         \$542.20         \$26.35         \$568.55           12/11/2015         20151394         OBERHAUS,RYAN M         ALS1         \$833.64         \$63.80         \$897.44           12/12/2015         20151396         WATCHMAN,LAWRENCE         ALS1         \$833.64         \$51.31         \$884.95           12/12/2015         20151396         WATCHMAN,LAWRENCE         ALS1         \$833.64         \$84.60         \$918.24           12/12/2015         20151399         WILSON,RICHARD         ALS1         \$833.64         \$45.77         \$879.41           12/12/2015         20151399         WILCOX,KENNETH W         ALS1         \$833.64         \$48.54         \$882.18           12/12/	12/07/2015	20151381	BRODMAN,ANNA L	ALS1	\$833.64	\$77.67	\$911.31
12/09/2015         20151387         ELLERBROCK,ANGELA K         ALS1         \$833.64         \$37.44         \$871.08           12/09/2015         20151389         BATHURST,LINDA         ALS1         \$833.64         \$40.22         \$873.86           12/10/2015         20151392         HELMS,WAYNE E         BLS         \$542.20         \$38.83         \$581.03           12/10/2015         20151393         ISAKSEN,JOHN         BLS         \$542.20         \$26.35         \$568.55           12/11/2015         20151394         OBERHAUS,RYAN M         ALS1         \$833.64         \$63.80         \$897.44           12/12/2015         20151402         PALAMARA,BONNIE         ALS1         \$833.64         \$51.31         \$884.95           12/12/2015         20151396         WATCHMAN,LAWRENCE         ALS1         \$833.64         \$84.60         \$918.24           12/12/2015         20151402         BROWN,DUSTIN         BLS         \$542.20         \$51.31         \$593.51           12/12/2015         20151399         WILSON,RICHARD         ALS1         \$833.64         \$45.77         \$879.41           12/12/2015         20151397         WILCOX,KENNETH W         ALS1         \$833.64         \$48.54         \$882.18           12/12/201	12/07/2015	20151385	REX,RONALD	ALS1	\$833.64	\$55.48	\$889.12
12/09/2015       20151389       BATHURST,LINDA       ALS1       \$833.64       \$40.22       \$873.86         12/10/2015       20151392       HELMS,WAYNE E       BLS       \$542.20       \$38.83       \$581.03         12/10/2015       20151393       ISAKSEN,JOHN       BLS       \$542.20       \$26.35       \$568.55         12/11/2015       20151394       OBERHAUS,RYAN M       ALS1       \$833.64       \$63.80       \$897.44         12/12/2015       20151402       PALAMARA,BONNIE       ALS1       \$833.64       \$51.31       \$884.95         12/12/2015       20151396       WATCHMAN,LAWRENCE       ALS1       \$833.64       \$84.60       \$918.24         12/12/2015       20151403       BROWN,DUSTIN       BLS       \$542.20       \$51.31       \$593.51         12/12/2015       20151399       WILSON,RICHARD       ALS1       \$833.64       \$45.77       \$879.41         12/12/2015       20151399       WILCOX,KENNETH W       ALS1       \$833.64       \$48.54       \$882.18         12/12/2015       20151397       WILCOX,KENNETH W       ALS1       \$833.64       \$52.70       \$886.34         12/12/2015       20151398-1       STEINER,MICHELLE       BLS       \$542.20       \$22.19	12/08/2015	20151386	YODER, CORRINA	BLS	\$542.20	\$40.22	\$582.42
12/10/2015       20151392       HELMS,WAYNE E       BLS       \$542.20       \$38.83       \$581.03         12/10/2015       20151393       ISAKSEN,JOHN       BLS       \$542.20       \$26.35       \$568.55         12/11/2015       20151394       OBERHAUS,RYAN M       ALS1       \$833.64       \$63.80       \$897.44         12/12/2015       20151402       PALAMARA,BONNIE       ALS1       \$833.64       \$51.31       \$884.95         12/12/2015       20151396       WATCHMAN,LAWRENCE       ALS1       \$833.64       \$84.60       \$918.24         12/12/2015       20151403       BROWN,DUSTIN       BLS       \$542.20       \$51.31       \$593.51         12/12/2015       20151399       WILSON,RICHARD       ALS1       \$833.64       \$45.77       \$879.41         12/12/2015       20151400       FRY,BERNADINE       ALS1       \$833.64       \$48.54       \$882.18         12/12/2015       20151397       WILCOX,KENNETH W       ALS1       \$833.64       \$52.70       \$886.34         12/12/2015       20151398-1       STEINER,MICHELLE       BLS       \$542.20       \$22.19       \$564.39         12/13/2015       20151404       GRAY,MARY E       ALS1       \$833.64       \$44.38       \$8	12/09/2015	20151387	ELLERBROCK, ANGELA K	ALS1	\$833.64	\$37.44	\$871.08
12/10/2015         20151393         ISAKSEN, JOHN         BLS         \$542.20         \$26.35         \$568.55           12/11/2015         20151394         OBERHAUS, RYAN M         ALS1         \$833.64         \$63.80         \$897.44           12/12/2015         20151402         PALAMARA, BONNIE         ALS1         \$833.64         \$51.31         \$884.95           12/12/2015         20151396         WATCHMAN, LAWRENCE         ALS1         \$833.64         \$84.60         \$918.24           12/12/2015         20151403         BROWN, DUSTIN         BLS         \$542.20         \$51.31         \$593.51           12/12/2015         20151399         WILSON, RICHARD         ALS1         \$833.64         \$45.77         \$879.41           12/12/2015         20151400         FRY, BERNADINE         ALS1         \$833.64         \$48.54         \$882.18           12/12/2015         20151397         WILCOX, KENNETH W         ALS1         \$833.64         \$52.70         \$886.34           12/12/2015         20151398-1         STEINER, MICHELLE         BLS         \$542.20         \$22.19         \$564.39           12/13/2015         20151398-2         DRIVER, ANDREW         BLS         \$542.20         \$22.19         \$564.39	12/09/2015	20151389	BATHURST, LINDA	ALS1	\$833.64	\$40.22	\$873.86
12/11/2015         20151394         OBERHAUS,RYAN M         ALS1         \$833.64         \$63.80         \$897.44           12/12/2015         20151402         PALAMARA,BONNIE         ALS1         \$833.64         \$51.31         \$884.95           12/12/2015         20151396         WATCHMAN,LAWRENCE         ALS1         \$833.64         \$84.60         \$918.24           12/12/2015         20151403         BROWN,DUSTIN         BLS         \$542.20         \$51.31         \$593.51           12/12/2015         20151399         WILSON,RICHARD         ALS1         \$833.64         \$45.77         \$879.41           12/12/2015         20151400         FRY,BERNADINE         ALS1         \$833.64         \$48.54         \$882.18           12/12/2015         20151397         WILCOX,KENNETH W         ALS1         \$833.64         \$52.70         \$886.34           12/12/2015         20151398-1         STEINER,MICHELLE         BLS         \$542.20         \$22.19         \$564.39           12/13/2015         20151398-2         DRIVER,ANDREW         BLS         \$542.20         \$22.19         \$564.39           12/13/2015         20151404         GRAY,MARY E         ALS1         \$833.64         \$44.38         \$878.02           .2/14/2015	12/10/2015	20151392	HELMS, WAYNE E	BLS	\$542.20	\$38.83	\$581.03
12/12/2015       20151402       PALAMARA,BONNIE       ALS1       \$833.64       \$51.31       \$884.95         12/12/2015       20151396       WATCHMAN,LAWRENCE       ALS1       \$833.64       \$84.60       \$918.24         12/12/2015       20151403       BROWN,DUSTIN       BLS       \$542.20       \$51.31       \$593.51         12/12/2015       20151399       WILSON,RICHARD       ALS1       \$833.64       \$45.77       \$879.41         12/12/2015       20151400       FRY,BERNADINE       ALS1       \$833.64       \$48.54       \$882.18         12/12/2015       20151397       WILCOX,KENNETH W       ALS1       \$833.64       \$52.70       \$886.34         12/12/2015       20151398-1       STEINER,MICHELLE       BLS       \$542.20       \$22.19       \$564.39         12/12/2015       20151398-2       DRIVER,ANDREW       BLS       \$542.20       \$22.19       \$564.39         12/13/2015       20151404       GRAY,MARY E       ALS1       \$833.64       \$44.38       \$878.02         .2/14/2015       20151407       CARR,ZARIN A       BLS       \$542.20       \$45.77       \$587.97         12/15/2015       20151413       JOHNSON,SANDRA S       ALS1       \$833.64       \$48.54 <td< td=""><td>12/10/2015</td><td>20151393</td><td>ISAKSEN, JOHN</td><td>BLS</td><td>\$542.20</td><td>\$26.35</td><td>\$568.55</td></td<>	12/10/2015	20151393	ISAKSEN, JOHN	BLS	\$542.20	\$26.35	\$568.55
12/12/2015       20151396       WATCHMAN, LAWRENCE       ALS1       \$833.64       \$84.60       \$918.24         12/12/2015       20151403       BROWN, DUSTIN       BLS       \$542.20       \$51.31       \$593.51         12/12/2015       20151399       WILSON, RICHARD       ALS1       \$833.64       \$45.77       \$879.41         12/12/2015       20151400       FRY, BERNADINE       ALS1       \$833.64       \$48.54       \$882.18         12/12/2015       20151397       WILCOX, KENNETH W       ALS1       \$833.64       \$52.70       \$886.34         12/12/2015       20151398-1       STEINER, MICHELLE       BLS       \$542.20       \$22.19       \$564.39         12/12/2015       20151398-2       DRIVER, ANDREW       BLS       \$542.20       \$22.19       \$564.39         12/13/2015       20151404       GRAY, MARY E       ALS1       \$833.64       \$44.38       \$878.02         .2/14/2015       20151407       CARR, ZARIN A       BLS       \$542.20       \$45.77       \$587.97         12/15/2015       20151409       MYERS, ARDITH       ALS1       \$833.64       \$48.54       \$882.18         12/16/2015       20151413       JOHNSON, SANDRA S       ALS1       \$833.64       \$48.54	12/11/2015	20151394	OBERHAUS, RYAN M	ALS1	\$833.64	\$63.80	\$897.44
12/12/2015       20151403       BROWN,DUSTIN       BLS       \$542.20       \$51.31       \$593.51         12/12/2015       20151399       WILSON,RICHARD       ALS1       \$833.64       \$45.77       \$879.41         12/12/2015       20151400       FRY,BERNADINE       ALS1       \$833.64       \$48.54       \$882.18         12/12/2015       20151397       WILCOX,KENNETH W       ALS1       \$833.64       \$52.70       \$886.34         12/12/2015       20151398-1       STEINER,MICHELLE       BLS       \$542.20       \$22.19       \$564.39         12/12/2015       20151398-2       DRIVER,ANDREW       BLS       \$542.20       \$22.19       \$564.39         12/13/2015       20151404       GRAY,MARY E       ALS1       \$833.64       \$44.38       \$878.02         .2/14/2015       20151407       CARR,ZARIN A       BLS       \$542.20       \$45.77       \$587.97         12/15/2015       20151409       MYERS,ARDITH       ALS1       \$833.64       \$48.54       \$882.18         12/16/2015       20151413       JOHNSON,SANDRA S       ALS1       \$833.64       \$48.54       \$882.18         12/16/2015       20151412       BRESSLER,BEVERLY M       ALS1       \$833.64       \$48.54       \$	12/12/2015	20151402	PALAMARA, BONNIE	ALS1	\$833.64	\$51.31	\$884.95
12/12/2015       20151399       WILSON,RICHARD       ALS1       \$833.64       \$45.77       \$879.41         12/12/2015       20151400       FRY,BERNADINE       ALS1       \$833.64       \$48.54       \$882.18         12/12/2015       20151397       WILCOX,KENNETH W       ALS1       \$833.64       \$52.70       \$886.34         12/12/2015       20151398-1       STEINER,MICHELLE       BLS       \$542.20       \$22.19       \$564.39         12/12/2015       20151398-2       DRIVER,ANDREW       BLS       \$542.20       \$22.19       \$564.39         12/13/2015       20151404       GRAY,MARY E       ALS1       \$833.64       \$44.38       \$878.02         .2/14/2015       20151407       CARR,ZARIN A       BLS       \$542.20       \$45.77       \$587.97         12/15/2015       20151409       MYERS,ARDITH       ALS1       \$833.64       \$48.54       \$882.18         12/16/2015       20151413       JOHNSON,SANDRA S       ALS1       \$833.64       \$40.22       \$873.86         12/16/2015       20151412       BRESSLER,BEVERLY M       ALS1       \$833.64       \$48.54       \$882.18	12/12/2015	20151396	WATCHMAN, LAWRENCE	ALS1	\$833.64	\$84.60	\$918.24
12/12/2015       20151400       FRY,BERNADINE       ALS1       \$833.64       \$48.54       \$882.18         12/12/2015       20151397       WILCOX,KENNETH W       ALS1       \$833.64       \$52.70       \$886.34         12/12/2015       20151398-1       STEINER,MICHELLE       BLS       \$542.20       \$22.19       \$564.39         12/12/2015       20151398-2       DRIVER,ANDREW       BLS       \$542.20       \$22.19       \$564.39         12/13/2015       20151404       GRAY,MARY E       ALS1       \$833.64       \$44.38       \$878.02         .2/14/2015       20151407       CARR,ZARIN A       BLS       \$542.20       \$45.77       \$587.97         12/15/2015       20151409       MYERS,ARDITH       ALS1       \$833.64       \$48.54       \$882.18         12/16/2015       20151413       JOHNSON,SANDRA S       ALS1       \$833.64       \$40.22       \$873.86         12/16/2015       20151412       BRESSLER,BEVERLY M       ALS1       \$833.64       \$48.54       \$882.18	12/12/2015	20151403	BROWN, DUSTIN	BLS	\$542.20	\$51.31	\$593.51
12/12/2015       20151397       WILCOX,KENNETH W       ALS1       \$833.64       \$52.70       \$886.34         12/12/2015       20151398-1       STEINER,MICHELLE       BLS       \$542.20       \$22.19       \$564.39         12/12/2015       20151398-2       DRIVER,ANDREW       BLS       \$542.20       \$22.19       \$564.39         12/13/2015       20151404       GRAY,MARY E       ALS1       \$833.64       \$44.38       \$878.02         .2/14/2015       20151407       CARR,ZARIN A       BLS       \$542.20       \$45.77       \$587.97         12/15/2015       20151409       MYERS,ARDITH       ALS1       \$833.64       \$48.54       \$882.18         12/16/2015       20151413       JOHNSON,SANDRA S       ALS1       \$833.64       \$40.22       \$873.86         12/16/2015       20151412       BRESSLER,BEVERLY M       ALS1       \$833.64       \$48.54       \$882.18	12/12/2015	20151399	WILSON, RICHARD	ALS1	\$833.64	\$45.77	\$879.41
12/12/2015         20151398-1         STEINER,MICHELLE         BLS         \$542.20         \$22.19         \$564.39           12/12/2015         20151398-2         DRIVER,ANDREW         BLS         \$542.20         \$22.19         \$564.39           12/13/2015         20151404         GRAY,MARY E         ALS1         \$833.64         \$44.38         \$878.02           .2/14/2015         20151407         CARR,ZARIN A         BLS         \$542.20         \$45.77         \$587.97           12/15/2015         20151409         MYERS,ARDITH         ALS1         \$833.64         \$48.54         \$882.18           12/16/2015         20151413         JOHNSON,SANDRA S         ALS1         \$833.64         \$40.22         \$873.86           12/16/2015         20151412         BRESSLER,BEVERLY M         ALS1         \$833.64         \$48.54         \$882.18	12/12/2015	20151400	FRY,BERNADINE	ALS1	\$833.64	\$48.54	\$882.18
12/12/2015       20151398-2       DRIVER,ANDREW       BLS       \$542.20       \$22.19       \$564.39         12/13/2015       20151404       GRAY,MARY E       ALS1       \$833.64       \$44.38       \$878.02         .2/14/2015       20151407       CARR,ZARIN A       BLS       \$542.20       \$45.77       \$587.97         12/15/2015       20151409       MYERS,ARDITH       ALS1       \$833.64       \$48.54       \$882.18         12/16/2015       20151413       JOHNSON,SANDRA S       ALS1       \$833.64       \$40.22       \$873.86         12/16/2015       20151412       BRESSLER,BEVERLY M       ALS1       \$833.64       \$48.54       \$882.18	12/12/2015	20151397	WILCOX, KENNETH W	ALS1	\$833.64	\$52.70	\$886.34
12/13/2015       20151404       GRAY,MARY E       ALS1       \$833.64       \$44.38       \$878.02         .2/14/2015       20151407       CARR,ZARIN A       BLS       \$542.20       \$45.77       \$587.97         12/15/2015       20151409       MYERS,ARDITH       ALS1       \$833.64       \$48.54       \$882.18         12/16/2015       20151413       JOHNSON,SANDRA S       ALS1       \$833.64       \$40.22       \$873.86         12/16/2015       20151412       BRESSLER,BEVERLY M       ALS1       \$833.64       \$48.54       \$882.18	12/12/2015	20151398-1	STEINER, MICHELLE	BLS	\$542.20	\$22.19	\$564.39
.2/14/2015     20151407     CARR,ZARIN A     BLS     \$542.20     \$45.77     \$587.97       12/15/2015     20151409     MYERS,ARDITH     ALS1     \$833.64     \$48.54     \$882.18       12/16/2015     20151413     JOHNSON,SANDRA S     ALS1     \$833.64     \$40.22     \$873.86       12/16/2015     20151412     BRESSLER,BEVERLY M     ALS1     \$833.64     \$48.54     \$882.18	12/12/2015	20151398-2	DRIVER,ANDREW	BLS	\$542.20	\$22.19	\$564.39
12/15/2015       20151409       MYERS,ARDITH       ALS1       \$833.64       \$48.54       \$882.18         12/16/2015       20151413       JOHNSON,SANDRA S       ALS1       \$833.64       \$40.22       \$873.86         12/16/2015       20151412       BRESSLER,BEVERLY M       ALS1       \$833.64       \$48.54       \$882.18	12/13/2015	20151404	GRAY, MARY E	ALS1	\$833.64	\$44.38	\$878.02
12/16/2015       20151413       JOHNSON,SANDRA S       ALS1       \$833.64       \$40.22       \$873.86         12/16/2015       20151412       BRESSLER,BEVERLY M       ALS1       \$833.64       \$48.54       \$882.18	.2/14/2015	20151407	CARR, ZARIN A	BLS	\$542.20	\$45.77	\$587.97
12/16/2015 20151412 BRESSLER,BEVERLY M ALS1 \$833.64 \$48.54 \$882.18	12/15/2015	20151409	MYERS, ARDITH	ALS1	\$833.64	\$48.54	\$882.18
그런 가장 하면 하면 가장 하면 가장 하면	12/16/2015	20151413	JOHNSON, SANDRA S	ALS1	\$833.64	\$40.22	\$873.86
	12/16/2015	20151412	BRESSLER, BEVERLY M	ALS1	\$833.64	\$48.54	\$882.18
72/1//2015	12/17/2015	20151421	FISHER, JONATHAN P	ALS1	\$833.64	\$48.54	\$882.18
12/17/2015 20151416 BERNICKE,ROBERT R BLS \$542.20 \$63.80 \$606.00	12/17/2015	20151416	BERNICKE, ROBERT R	BLS	\$542.20	\$63.80	\$606.00

Mileage Charges and Receipts Summary

\$119,539.74

\$13,926.26

		Month	to Date		
Charges	<u>ALS1</u> \$10,253.65	<u>ALS2</u> \$126.21	<u>BLS</u> \$3,546.40	Other \$0.00	<u>Totals</u> \$13,926.26
Receipts	\$2,678.63	\$104.33	\$512.34	\$1,189.88	\$4,485.18
		Year to	Date		
Charges	<u>ALS1</u> \$48,505.23	<u>ALS2</u> \$1,642.13	<u>BLS</u> \$21,950.42	<u>Other</u> \$0.00	<u>Totals</u> <b>\$72,097.78</b>
Receipts	\$21,849.70	\$684.01	\$9,033.36	\$2,869.69	\$34,436.76

\$133,466.00

# Summary of Adjustments/Write-Offs/Discounts/Refunds

djustment Code	Description	MTD	YTD
Adjustments/Write-O	ffs		
99925	REFUND REQUEST PT	\$0.00	\$876.85
9928	MEDICARE INT DEBIT	\$0.00	\$2.17
9929	INSURANCE INT DEBIT	\$0.00	\$7.24
992D	BAD DEBT RECOVERY	\$0.00	\$6,427.18
9936	DEBIT ADJUSTMENT	-\$508.49	\$4,631.98
9937	SMALL BALANCE DEBIT	\$1.41	\$20.44
99940	CREDIT ADJUSTMENT	-\$86.41	-\$5,203.86
9948	BAD DEBT WRITEOFF	-\$6,092.51	-\$73,852.34
994D	COVERAGE TERMINATED	\$594.90	\$594.90
99952	W/O SMALL BALANCE	\$0.00	-\$1.41
99955	W/O BEYOND FILE LMT	\$0.00	-\$1,741.36
9995X	W/O NON-RES P2P	-\$923.79	-\$923.79
		-\$7,014.89	-\$69,162.00
Discounts			010.176.60
99906	DISALLOW, MEDICAID	-\$11,305.18	-\$43,456.60
99907	DISALLOW, ANTHEM	-\$700.57	-\$27,281.85
99908	DISALLOW, MEDICARE	-\$20,323.73	-\$183,134.53
99909	DISALLOW, MCR 2%	-\$373.72	-\$4,078.72
99911	DISALLOW, U.H.C.	\$0.00	-\$12,548.56
99912	DISALLOW, INSURANCE	-\$10,267.75	-\$99,483.23
99917	DISALLOW, WORK COMP	\$0.00	-\$1,504.89
9991H	DISALLOW, AETNA	\$0.00	-\$6,705.00
9991I	DISALLOW, MMO	\$0.00	-\$10,504.46
3		-\$42,970.95	-\$388,697.84
?efunds		0/00 50	\$4,206.34
J0051	REFUND PATIENT	\$688.50	
00052	REFUND INSURANCE CO	\$0.00	\$2,023.74
		\$688.50	\$6,230.08

1/9/2016

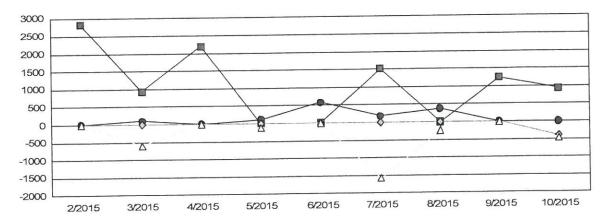
			Aging Su	mmary				
AETNA LIFE (AE)	<b>0-30</b> \$1,443.41	<b>31-60</b> \$0.00	<b>61-90</b> \$882.18	91-120 \$0.00	121-150 \$0.00	151-180 \$0.00	<b>181</b> + \$3,641.80	<b>Totals</b> \$5,967.39
ANTHEM (AM)	\$2,442.12	\$0.00	\$221.42	\$0.00	\$834.44	\$0.00	\$3,771.41	\$7,269.39
AUTO INSURANCE (AU)	\$0.00	\$593.51	\$583.81	\$0.00	\$0.00	\$872.47	\$4,114.12	\$6,163.91
COMMERCIAL ELECTRONIC (CE)	\$88.16	\$0.00	\$0.00	\$0.00	\$0.00	\$0.00	\$919.80	\$1,007.96
CIGNA (CG)	\$1,071.38	\$902.99	\$0.00	\$0.00	-\$891.89	\$0.00	\$382.20	\$1,464.68
COMMERCIAL PAPER (CP)	\$9,900.97	\$4,149.08	\$708.42	\$875.25	\$1,771.29	\$162.30	\$13,296.24	\$30,863.55
MEDICAID HMO (DH)	\$13,233.37	\$0.00	\$31.90	\$278.90	\$0.00	\$0.00	\$2,895.53	\$16,439.70
MEDICAID (DO)	\$1,929.76	\$255.30	\$0.00	\$199.79	\$489.08	\$596.01	\$4,667,53	\$8,137.47
MEDICARE HMO (MH)	\$3,259.47	\$0.00	\$2,286.17	\$0.00	\$250.00	\$0.00	\$5,347.23	\$11,142.87
MEDICAL MUTUAL (MM)	\$1,926.05	\$0.00	\$0.00	\$0.00	\$0.00	\$0.00	\$176.51	\$2,102.56
MEDICARE (MO)	\$31,190.55	\$1,930.64	\$1,404.05	\$2,765.82	\$250.00	\$0.00	\$27,573.82	\$65,114.88
MEDICARE RAILROAD (MR)	\$0.00	\$0.00	\$0.00	\$0.00	\$0.00	\$0.00	\$7,429.38	\$7,429.38
NURSING HOME MEDICAID (NH)	\$0.00	\$0.00	\$0.00	\$0.00	\$0.00	\$0.00	\$557.95	\$557.95
SELF PAY (SP)	\$34,485.49	\$4,097.62	\$12,069.48	\$7,120.80	\$12,419.17	\$1,440.19	\$7,730.42	\$79,363.17
SUMMACARE (SU)	\$607.38	\$0.00	\$0.00	\$880.79	\$0.00	\$0.00	\$53.63	\$1,541.80
WORKERS COMPENSATION (WC)	\$1,775.45	\$0.00	-\$625.17	\$0.00	\$0.00	\$0.00	\$2,171.34	\$3,321.62
	\$103,353.56	\$11,929.14	\$17,562.26	\$12,121.35	\$15,122.09	\$3,070.97	\$84,728.91	\$247,888.28



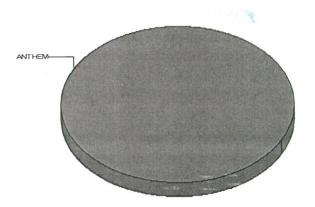
EFO2

# MED3000

EXECUTIVE SUM	MARY	CITY OF NAP	OLEON FREEDOM	TOWNSHIP (12)		CITY OF NAPOLE	
			Client Sur	mmary			
Post Month	Gross Charges	Gross Receipts	Refunds	Net Receipts	Adjustments /	Aging Balance	Transports
February 2015	\$2,831.59	\$0.00	\$0.00	\$0.00	\$0.00	\$3,648.78	4
March 2015	\$932.11	\$103.53	\$0.00	\$103.53	-\$599.56	\$3,877.80	1
April 2015	\$2,199.24	\$0.00	\$0.00	\$0.00	\$0.00	\$6,077.04	2
May 2015	\$0.00	\$112.71	\$0.00	\$112.71	-\$112.71	\$5,851.62	0
June 2015	\$0.00	\$585.19	\$0.00	\$585.19	\$0.00	\$5,266.43	0
July 2015	\$1,514.53	\$180.25	\$0.00	\$180.25	-\$2,021.77	\$4,578.94	2
August 2015	\$0.00	\$376.60	\$0.00	\$376.60	-\$240.49	\$3,961.85	0
September 2015	\$1,246.33	\$0.00	\$0.00	\$0.00	\$0.00	\$5,208.18	1
October 2015	\$930.73	\$0.00	\$0.00	\$0.00	-\$861.46	\$5,277.45	1
Total	\$9,654.53	\$1,358.28	\$0.00	\$1,358.28	-\$3,835.99		11
Avg / Month	\$1,072.73	\$150.92	\$0.00				
Avg / Transport	\$877.68	\$123.48					



- Sum of @Receipt -Q-Sum of @Collect △ Sum of @D socunts



		CHAR	GES			GROSS R	ECEIPTS	
	MONTH TO	DATE	YEAR TO I	DATE	MONTH I	ODATE	YEAR TO	DATE
ENCOUNTER TYPE	Total	Percent	Total	Percent	Total	Percent	Total	Percent
ANTHEM	\$931	100.0%	\$3,340	34.6%	\$0	0.0%	\$377	27.7%
MEDICAID HMO	\$0	0.0%	\$2,008	20.8%	\$0	0.0%	\$284	20.9%
MEDICARE	\$0	0.0%	\$1,850	19.2%	\$0	0.0%	\$0	0.0%
SELF PAY	\$0	0.0%	\$1,246	12.9%	\$0	0.0%	\$585	43.1%
COMMERCIAL ELECTRON	\$0	0.0%	\$625	6.5%	\$0	0.0%	\$113	8.3%
COMMERCIAL PAPER	\$0	0.0%	\$585	6.1%	\$0	0.0%	\$0	0.0%
Total		\$931		\$9,655		\$0	S	1,358

EMS Receipts for the Month

Run Number

Svc Dt

Patient Name

Chg Amnt

Payment Dt

Rct/Ref Amnt

Transp Bal

**Total Receipt Count:** 

0

Net Receipt Amount:

\$0.00

## 6 Month Charge/Receipt Summary by Payer

		CHARG	GES						GROS	S RECEIPT	rs		
May	Jun	Jul	Aug	Sep	Oct	Average	May	Jun	Jul	Aug	Sep	Oct	Average
ANTHEM							-		60		60	\$0	\$63
\$0	\$895	\$1,515	\$0	\$0	\$931	\$557	\$0	\$0	\$0	\$377	\$0	30	303
SELF PAY													
\$0	-\$895	\$0	\$0	\$1,246	\$0	\$59	\$0	\$585	\$0	\$0	\$0	\$0	\$98
COMMERCIA	AL ELECTI	RONIC											
\$0	\$0	\$0	\$0	\$0	\$0	80	\$113	\$0	\$0	\$0	\$0	\$0	\$19
COMMERCIA	AL PAPER					I meeting							
\$0	\$0	\$0	\$0	\$0	\$0	\$0	\$0	\$0	\$0	\$0	\$0	\$0	\$0
MEDICAID H	MO												
\$0	\$0	\$0	\$0	\$0	\$0	\$0	\$0	\$0	\$180	\$0	\$0	\$0	\$30
otals	\$0		\$0		\$931			\$585		\$377		\$0	
\$0		\$1,515		\$1,246		\$615	\$113		\$180		\$0		\$209

#### EMS Runs by Post Date

Run Date	Run#	Patient Name	Chg Code	Base Charge	Mileage	Total	
10/05/2015	20151109	BEHNFELDT, CHRISTINE	ALS1	\$833.64	\$97.09	\$930.73	
				\$833.64	\$97.09	\$930.73	

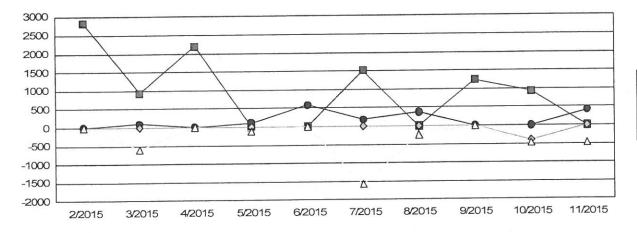
# Summary of Adjustments/Write-Offs/Discounts

Adjustment Code	Description	MTD	YTD
Adjustments/Write-O	Offs		
99929	INSURANCE INT DEBIT	\$0.00	\$0.02
99940	CREDIT ADJUSTMENT	\$0.00	-\$440.43
99948	BAD DEBT WRITEOFF	-\$400.00	-\$400.00
		-\$400.00	-\$840.41
Discounts			01 150 07
99907	DISALLOW, ANTHEM	-\$461.46	-\$1,158.96
99912	DISALLOW, INSURANCE	\$0.00	-\$1,836.62
		-\$461.46	-\$2,995.58

		Α	ging Sum	mary				
AM ANTHEM	<b>0-30</b> \$930.73	<b>31-60</b> \$0.00	<b>61-90</b> \$0.00	<b>91-120</b> \$0.00	121-150 \$0.00	151-180 \$0.00	<b>181</b> + \$0.00	<b>Totals</b> \$930.73
MH MEDICARE HMO	\$0.00	\$0.00	\$0.00	\$0,00	\$0.00	\$0.00	\$817.19	\$817.19
MO MEDICARE	\$0.00	\$0.00	\$0.00	\$0,00	\$0.00	\$0.00	\$1,850.00	\$1,850.00
SP SELF PAY	\$0.00	\$1,246.33	\$0.00	\$0.00	\$433.20	\$0.00	\$0.00	\$1,679.53
	\$930.73	\$1,246.33	\$0.00	\$0.00	\$433.20	\$0.00	\$2,667.19	\$5,277.45



EXECUTIVE SUM	MARY	CITY OF NAP	OLEON FREEDOM	TOWNSHIP (12)		CITY OF	NAPOLEON
			Client Sur	mmary			
	Gross	Gross		Net	Adjustments	Aging	
Post Month	Charges	Receipts	Refunds	Receipts	/	Balance	Transports
February 2015	\$2,831.59	\$0.00	\$0.00	\$0.00	\$0.00	\$3,648.78	4
March 2015	\$932.11	\$103.53	\$0.00	\$103.53	-\$599.56	\$3,877.80	1
April 2015	\$2,199.24	\$0.00	\$0.00	\$0.00	\$0.00	\$6,077.04	2
May 2015	\$0.00	\$112.71	\$0.00	\$112.71	-\$112.71	\$5,851.62	0
June 2015	\$0.00	\$585.19	\$0.00	\$585.19	\$0.00	\$5,266.43	0
July 2015	\$1,514.53	\$180.25	\$0.00	\$180.25	-\$2,021.77	\$4,578.94	2
August 2015	\$0.00	\$376.60	\$0.00	\$376.60	-\$240.49	\$3,961.85	0
September 2015	\$1,246.33	\$0.00	\$0.00	\$0.00	\$0.00	\$5,208.18	1
October 2015	\$930.73	\$0.00	\$0.00	\$0.00	-\$861.46	\$5,277.45	1
November 2015	\$0.00	\$409.40	\$0.00	\$409.40	-\$475.84	\$4,392.21	0
Total	\$9,654.53	\$1,767.68	\$0.00	\$1,767.68	-\$4,311.83		11
Avg / Month	\$965.45	\$176.77	\$0.00				



\$160.70

\$877.68

7 / Transport



		CHAR	GES	GROSS RECEIPTS				
	MONTH TO	DATE	YEAR TO I	DATE	MONTH T	O DATE	YEAR TO	DATE
COUNTER TYPE	Total	Percent	Total	Percent	Total	Percent	Total	Percent
ANTHEM	\$0	0.0%	\$3,340	34.6%	\$409	100.0%	\$786	44.5%
MEDICAID HMO	\$0	0.0%	\$2,008	20.8%	\$0	0.0%	\$284	16.1%
MEDICARE	\$0	0.0%	\$1,850	19.2%	\$0	0.0%	\$0	0.0%
SELF PAY	\$0	0.0%	\$1,246	12.9%	\$0	0.0%	\$585	33.1%
COMMERCIAL ELECTRON	\$0	0.0%	\$625	6.5%	\$0	0.0%	\$113	6.4%
COMMERCIAL PAPER	\$0	0.0%	\$585	6.1%	\$0	0.0%	\$0	0.0%
Total		\$0		59,655		\$409	s	1,768

# EMS Receipts for the Month

Run Number

Svc Dt

Patient Name

Chg Amnt

Payment Dt

Rct/Ref Amnt

Transp Bal

20151109

10/05/2015

BEHNFELDT, CHRISTINE

\$930.73

11/18/2015

-\$409.40

\$45.49

**Total Receipt Count:** 

1

Net Receipt Amount:

-\$409.40

## 6 Month Charge/Receipt Summary by Payer

		CHAR	GES				GROSS RECEIPTS						
Jun	Jul	Aug	Sep	Oct	Nov	Average	Jun	Jul	Aug	Sep	Oct	Nov	Average
ANTHEM \$895	\$1,515	\$0	\$0	\$931	\$0	\$557	\$0	\$0	\$377	\$0	\$0	\$409	\$131
SELF PAY -\$895	\$0	\$0	\$1,246	\$0	\$0	\$59	\$585	\$0	\$0	\$0	\$0	\$0	\$98
MEDICAID I	HMO \$0	\$0	\$0	\$0	\$0	\$0	\$0	\$180	\$0	\$0	\$0	\$0	\$30
Totals \$0	\$1,515	\$0	\$1,246	\$931	\$0	\$615	\$585	\$180	\$377	\$0	\$0	\$409	\$259

#### EMS Runs by Post Date

			Chg	Base			
Run Date	Run#	Patient Name	Code	Charge	Mileage	Total	

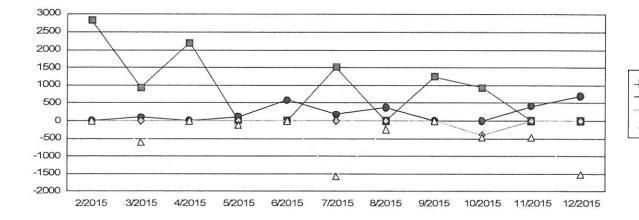
## Summary of Adjustments/Write-Offs/Discounts

Adjustment Code	Description	on			MTD		Y	TD	
Adjustments/Write-Offs	<b>i</b>								
99929	INSURAN	CE INT DEBIT			\$0.00			0.02	
99940	CREDIT A	DJUSTMENT			\$0.00		-\$44	0.43	
99948	BAD DEB	T WRITEOFF			\$0.00		-\$40	0.00	
					\$0.00		-\$84	0.41	
Discounts	DISALIO	W, ANTHEM		-\$4	475.84		-\$1,63	4.80	
99907		Control Contro			\$0.00		-\$1,83		
99912	DISALLO	W, INSURANC	Ď.		\$0.00		Ψ1,00	0.02	
				-\$4	175.84		-\$3,47	1.42	
				Aging Su	mmary	ann agus ann an t-òraigh ann an t-òraigh ann an t-òraigh ann ann an t-òraigh ann ann an t-òraigh ann an t-òraig			
MH MEDICARE HMO		<b>0-30</b> \$0.00	<b>31-60</b> \$0.00	<b>61-90 \$</b> 0.00	91-120 \$0.00	121-150 \$0.00	151-180 \$0.00	<b>181</b> + \$817.19	<b>Totals</b> \$817.19
MO MEDICARE		\$0.00	\$0.00	\$0.00	\$0.00	\$0.00	\$0.00	\$1,850.00	\$1,850.00
SELF PAY		\$0.00	\$45.49	\$1,246.33	\$0.00	\$0.00	\$433.20	\$0.00	\$1,725.02
		\$0.00	\$45.49	\$1,246.33	\$0.00	\$0.00	\$433.20	\$2,667.19	\$4,392.21



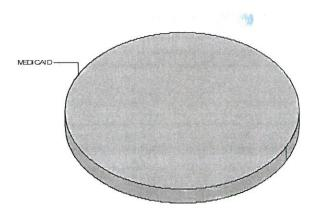
CITY OF NAPOLEON
FIRE/EMS FINANCE OFFICER SUMMARY
December 2015
EFO2

EXECUTIVE SUM	IMARY	CITY OF NAP	OLEON FREEDOM	TOWNSHIP (12)		CITY OF	NAPOLEON
			Client Su	mmary			
	Gross	Gross		Net	Adjustments	Aging	
Post Month	Charges	Receipts	Refunds	Receipts	/	Balance	Transports
February 2015	\$2,831.59	\$0.00	\$0.00	\$0.00	\$0.00	\$3,648.78	4
March 2015	\$932.11	\$103.53	\$0.00	\$103.53	-\$599.56	\$3,877.80	1
April 2015	\$2,199.24	\$0.00	\$0.00	\$0.00	\$0.00	\$6,077.04	2
May 2015	\$0.00	\$112.71	\$0.00	\$112.71	-\$112.71	\$5,851.62	0
June 2015	\$0.00	\$585.19	\$0.00	\$585.19	\$0.00	\$5,266.43	0
July 2015	\$1,514.53	\$180.25	\$0.00	\$180.25	-\$2,021.77	\$4,578.94	2
August 2015	\$0.00	\$376.60	\$0.00	\$376.60	-\$240.49	\$3,961.85	0
September 2015	\$1,246.33	\$0.00	\$0.00	\$0.00	\$0.00	\$5,208.18	1
October 2015	\$930.73	\$0.00	\$0.00	\$0.00	-\$861.46	\$5,277.45	1
November 2015	\$0.00	\$409.40	\$0.00	\$409.40	-\$475.84	\$4,392.21	0
December 2015	\$0.00	\$699.07	\$0.00	\$699.07	-\$1,524.86	\$2,168.28	0
Total	\$9,654.53	\$2,466.75	\$0.00	\$2,466.75	-\$5,836.69		11
Avg / Month	\$877.68	\$224.25	\$0.00				
wg / Transport	\$877.68	\$224.25					



-∭-Sum of @Charge
-——Sum of @Receipt
-——Sum of @Collect

△ Sum of @Discounts



		CHAR	GES			GROSS R	ECEIPTS	
	MONTH T	O DATE	YEAR TO D	ATE	MONTH T	O DATE	YEAR TO	DATE
ENCOUNTER TYPE	Total	Percent	- Total	Percent	Total	Percent	Total	Percent
ANTHEM	\$0	0.0%	\$3,340	34.6%	\$0	0.0%	\$786	31.9%
MEDICAID HMO	\$0	0.0%	\$2,008	20.8%	\$0	0.0%	\$284	11.5%
MEDICARE	\$0	0.0%	\$1,850	19.2%	\$479	68.5%	\$479	19.4%
MEDICAID	\$1,246	1,246.3%	\$1,246	12.9%	\$174	24.9%	\$174	7.1%
COMMERCIAL ELECTRON	\$0	0.0%	\$625	6.5%	\$0	0.0%	\$113	4.6%
COMMERCIAL PAPER	\$0	0.0%	\$585	6.1%	\$0	0.0%	\$0	0.0%
SELF PAY	-\$1,246	-1,246.3%	\$0	0.0%	\$45	6.5%	\$631	25.6%
Total		\$0	S	59,655		\$699	S	2,467

<b>FMS</b>	Receir	ots for	the	Month

Run Number	Svc Dt	Patient Name	Chg Amnt	Payment Dt	Rct/Ref Amnt	Transp Bal
20151109 2015158 2015158 2015658	10/05/2015 02/06/2015 02/06/2015 06/25/2015	BEHNFELDT,CHRISTINE OBERHAUS,ALYCE R OBERHAUS,ALYCE R WATERS,JHALIL	\$930.73 \$932.11 \$932.11 \$1,246.33	12/24/2015 12/18/2015 12/31/2015 12/21/2015	-\$45.49 -\$381.81 -\$97.40 -\$174.37	\$0.00 \$97.40 \$0.00 \$0.00
Total Re	ceint Count:	4	Net Receipt	Amount:	-\$699.07	

### 6 Month Charge/Receipt Summary by Payer

		CHAR	GES					GROSS RECEIPTS					
Jul	Aug	Sep	Oct	Nov	Dec	Average	Jul	Aug	Sep	Oct	Nov	Dec	Average
ANTHEM													
\$1,515	\$0	\$0	\$931	\$0	\$0	\$408	\$0	\$377	\$0	\$0	\$409	\$0	\$131
MEDICAID													
\$0	\$0	\$0	\$0	\$0	\$1,246	\$208	\$0	\$0	\$0	\$0	\$0	\$174	\$29
MEDICAID H	мо												
\$0	\$0	\$0	\$0	\$0	\$0	\$0	\$180	\$0	\$0	\$0	\$0	\$0	\$30
MEDICARE													
\$0	\$0	\$0	\$0	\$0	\$0	\$0	\$0	\$0	\$0	\$0	\$0	\$479	\$80
SELF PAY													
\$0	\$0	\$1,246	\$0	\$0	-\$1,246	\$0	\$0	\$0	\$0	\$0	\$0	\$45	\$8
otals	\$0		\$931		\$0			\$377		\$0		\$699	
\$1,515		\$1,246		\$0		· \$615	\$180		\$0		\$409		\$278

<b>EMS</b>	Runs	by	Post	Date
------------	------	----	------	------

Run Date	Run#	Patient Name	Chg Code	Base Charge	Mileage	Total	
				\$0.00	\$0.00	\$0.00	

# Summary of Adjustments/Write-Offs/Discounts

Adjustment Code	Description	MTD	YTD
Adjustments/Write-C	Offs		
99929	INSURANCE INT DEBIT	\$0.00	\$0.02
99940	CREDIT ADJUSTMENT	\$0.00	-\$440.43
99948	BAD DEBT WRITEOFF	\$0.00	-\$400.00
		\$0.00	-\$840.41
Discounts			0.0=.00
99906	DISALLOW, MEDICAID	-\$1,071.96	-\$1,071.96
99907	DISALLOW, ANTHEM	\$0.00	-\$1,634.80
99908	DISALLOW, MEDICARE	-\$445.11	-\$445.11
99909	DISALLOW, MCR 2%	-\$7.79	-\$7.79
99912	DISALLOW, INSURANCE	\$0.00	-\$1,836.62
		-\$1,524.86	-\$4,996.28

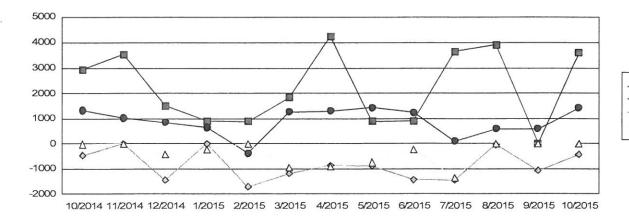
			Α	ging Sum	mary				
MH I	MEDICARE HMO	<b>0-30</b> \$0.00	<b>31-60</b> \$0.00	61-90 \$0.00	<b>91-120</b> \$0.00	121-150 \$0.00	151-180 \$0.00	181+ \$817.19	<b>Totals</b> \$817.19
MO 1	MEDICARE	\$0.00	\$0.00	\$0.00	\$0.00	\$0.00	\$0.00	\$917.89	\$917.89
SP S	SELF PAY	\$0.00	\$0.00	\$0.00	\$0.00	\$0.00	\$0.00	\$433.20	\$433.20
		\$0.00	\$0.00	\$0.00	\$0.00	\$0.00	\$0.00	\$2,168.28	\$2,168.28





EXECUTIVE SUM	IMARY	CITY OF NAPOL	CITY OF	NAPOLEON			
			Client Su	mmary			
Post Month	Gross Charges	Gross Receipts	Refunds	Net Receipts	Adjustments /	Aging Balance	Transports
October 2014	\$2,929.81	\$1,326.85	\$0.00	\$1,326.85	-\$480.00	\$10,668.05	4
November 2014	\$3,534.75	\$1,028.04	\$0.00	\$1,028.04	\$0.00	\$13,174.76	4
December 2014	\$1,499.11	\$846.13	\$0.00	\$846.13	-\$1,878.40	\$11,949.34	2
January 2015	\$912.41	\$651.43	\$0.00	\$651.43	-\$232.50	\$11,977.82	1
February 2015	\$894.66	\$25.00	\$402.28	-\$377.28	-\$1,155.87	\$12,093.89	1
March 2015	\$1,821.22	\$1,266.53	\$0.00	\$1,266.53	-\$2,120.30	\$10,528.28	2
April 2015	\$4,248.45	\$1,298.08	\$0.00	\$1,298.08	-\$1,781.66	\$11,696.99	5
May 2015	\$887.73	\$1,432.14	\$0.00	\$1,432.14	-\$1,615.19	\$9,537.39	1
June 2015	\$898.82	\$1,238.12	\$0.00	\$1,238.12	-\$764.71	\$8,433.38	1
July 2015	\$3,657.27	\$97.37	\$0.00	\$97.37	-\$4,192.24	\$7,801.04	5
August 2015	\$3,905.37	\$592.69	\$0.00	\$592.69	-\$41.32	\$11,072.40	4
September 2015	\$0.00	\$628.61	\$42.91	\$585.70	-\$1,064.12	\$9,422.58	0
October 2015	\$3,595.29	\$1,404.35	\$0.00	\$1,404.35	-\$434.82	\$11,178.70	4
Total	\$25,855.08	\$10,508.49	\$445.19	\$10,063.30	-\$15,761.13		30

\$37.10



\$875.71

\$350.28

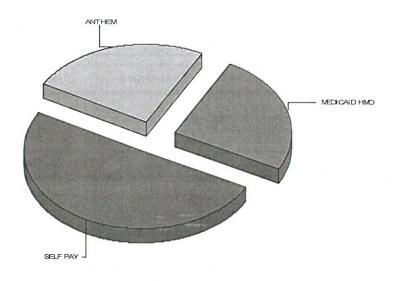
\$2,154.59

\$861.84



vg / Month

Avg / Transport



		СНАІ	RGES		GROSS RECEIPTS			
	MONTH TO	DATE	YEAR TO I	YEAR TO DATE		MONTH TO DATE		DATE
ENCOUNTER TYPE	Total	Percent	Total	Percent	Total	Percent	Total	Percent
AETNA LIFE	\$0	0.0%	\$7,470	35.9%	\$540	38.4%	\$3,370	39.0%
SELF PAY	\$1,806	50.2%	\$5,203	25.0%	\$865	61.6%	\$1,705	19.7%
MEDICARE	\$0	0.0%	\$3,078	14.8%	\$0	0.0%	\$376	4.4%
WORKERS COMPENSATIO	\$0	0.0%	\$1,747	8.4%	\$0	0.0%	\$2,554	29.6%
ANTHEM	\$895	24.9%	\$1,513	7.3%	\$0	0.0%	\$282	3.3%
MEDICAID HMO	\$895	24.9%	\$935	4.5%	\$0	0.0%	\$174	2.0%
MEDICAID	\$0	0.0%	\$875	4.2%	\$0	0.0%	\$171	2.0%
CIGNA	\$0	0.0%	\$0	0.0%	\$0	0.0%	\$1	0.0%
Total	S	3,595	\$2	0,821		\$1,404	s	8,634

		EIVIS Receipt	s for the Month			
Run Number	Svc Dt	Patient Name	Chg Amnt	Payment Dt	Rct/Ref Amnt	Transp Bal
2015181 2015312 20141038	02/12/2015 03/22/2015 10/02/2014	FAUVER,PAMELA FULLER III,CHANCY B SPEARS,NANCY M	\$908.53 \$919.63 \$871.37	10/19/2015 10/20/2015 10/26/2015	-\$440.99 -\$539.67 -\$423.69	-\$220.99 \$379.96 \$0.00
Total Red	ceipt Count:	3	Net Receipt Ar	nount:	-\$1,404.35	

### 6 Month Charge/Receipt Summary by Payer

		CHAF	RGES						GROS	S RECEIP	TS		
May	Jun	Jul	Aug	Sep	Oct	Average	May	Jun	Jul	Aug	Sep	Oct	Average
AETNA LIFE													
\$888	-\$875	\$1,763	\$2,105	\$0	\$0	\$647	\$1,233	\$0	\$448	\$340	\$408	\$540	\$495
SELF PAY													
\$0	\$0	-\$252	\$1,800	\$0	\$1,806	\$559	\$25	\$596	-\$352	\$253	\$221	\$865	\$268
MEDICARE													
\$0	\$899	\$1,256	\$0	\$0	\$0	\$359	\$0	\$0	\$0	\$0	\$0	\$0	\$0
ANTHEM													
\$0	\$0	\$889	\$0	\$0	\$895	\$297	\$0	\$0	\$0	\$0	\$0	\$0	\$0
MEDICAID H	IMO												
\$0	\$0	\$0	\$0	\$0	\$895	\$149	\$174	\$0	\$0	\$0	\$0	\$0	\$29
WORKERS C	OMPENSA	TION											
\$0	\$875	\$0	\$0	\$0	\$0	\$146	\$0	\$642	\$0	\$0	\$0	\$0	\$107
CIGNA													
\$0	\$0	\$0	\$0	\$0	\$0	\$0	\$0	\$0	\$1	\$0	\$0	\$0	\$0
otals	\$899		\$3,905		\$3,595			\$1,238		\$593		\$1,404	
\$888		\$3,657		\$0		\$2,157	\$1,432		\$97		\$629		\$899

<b>EMS</b>	Runs	by	Post	Date
------------	------	----	------	------

			Chg	Base			
Run Date	Run#	Patient Name	Code	Charge	Mileage	Total	
09/24/2015	20151035	MARCH, GARY L	ALS1	\$833.64	\$61.02	\$894.66	
09/28/2015	20151064	STITES ALICE	ALS1	\$833.64	\$84.60	\$918.24	
10/06/2015	20151111	SCHWIEBERT, LORIE	ALS1	\$833.64	\$54.09	\$887.73	
10/07/2015	20151120	PEREZ, ESPERANZA	ALS1	\$833.64	\$61.02	\$894.66	
				\$3,334.56	\$260.73	\$3,595.29	

## Summary of Adjustments/Write-Offs/Discounts

djustment Code	Descriptio	n			MTD		Υ.	TD	
Adjustments/Write-Of	ffs								
9992D	BAD DEBT	RECOVER	Y		\$0.00		\$1,450	0.61	
99936	DEBIT ADJ				\$0.00		\$875	5.48	
99940	CREDIT AI				\$0.00		-\$2,274	1.84	
99948	BAD DEBT			-\$-	434.82		-\$9,054	1.71	
99952	W/O SMAL	L BALANC	E		\$0.00		-\$0	0.10	
				-\$4	134.82		-\$9,003	.56	
Discounts									
99906	DISALLOW	,			\$0.00		-\$704	.05	
99907	DISALLOW	V, ANTHEM			\$0.00		-\$683	.93	
99908	DISALLOW		RE		\$0.00		-\$1,312	2.66	
99909	DISALLOW				\$0.00		-\$28	3.24	
99912	DISALLOW				\$0.00		-\$739	2.71	
99917	DISALLOW	V, WORK CO	OMP		\$0.00		-\$930	.58	
					\$0.00		-\$4,399	.17	
				Aging Su	mmary				
AE AETNA LIFE		0-30 \$0.00	31-60	61-90	91-120	121-150	151-180	181+	Total
AL ALINA LILE		\$0.00	\$0.00	\$0.00	\$0.00	\$0.00	\$0.00	\$963.96	\$963.96
AU AUTO INSURANCE		\$0.00	\$0.00	\$0.00	\$0.00	\$0.00	\$0.00	\$540.95	\$540.93
DH MEDICAID HMO		\$894.66	\$0.00	\$0.00	\$0.00	\$0.00	\$0.00	\$0.00	\$894.66
MO MEDICARE		\$0.00	\$0.00	\$0.00	\$0.00	\$0.00	\$0.00	\$87.23	\$87.2
,P SELF PAY		\$2,700.63	\$0.00	\$3,497.75	\$1,215.40	\$0.00	\$0.00	\$683.22	\$8,097.0
WC WORKERS COMPENSA	ATION	\$0.00	\$0.00	\$0.00	\$0.00	\$0.00	\$0.00	\$594.90	\$594.9
		\$3,595.29	\$0.00	\$3,497.75	\$1,215.40	\$0.00	\$0.00	\$2,870.26	\$11,178.76



EFO2

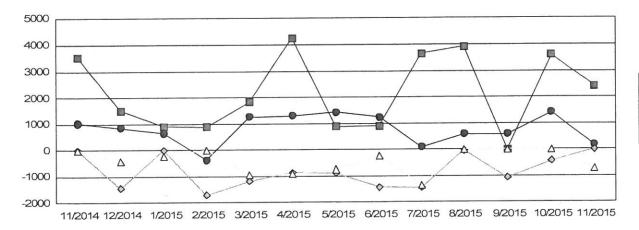
FYF	CI	TTIVI	TO	IMA	IADX

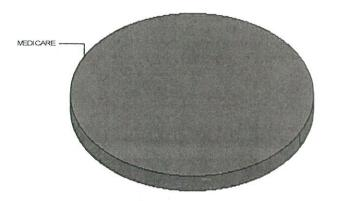
#### CITY OF NAPOLEON HARRISON TOWNSHIP (13)

CITY OF NAPOLEON

#### Client Summary

	Gross	Gross		Net	Adjustments	Aging	
Post Month	Charges	Receipts	Refunds	Receipts	- /	Balance	Transports
November 2014	\$3,534.75	\$1,028.04	\$0.00	\$1,028.04	\$0.00	\$13,174.76	4
December 2014	\$1,499.11	\$846.13	\$0.00	\$846.13	-\$1,878.40	\$11,949.34	2
January 2015	\$912.41	\$651.43	\$0.00	\$651.43	-\$232.50	\$11,977.82	1
February 2015	\$894.66	\$25.00	\$402.28	-\$377.28	-\$1,155.87	\$12,093.89	1
March 2015	\$1,821.22	\$1,266.53	\$0.00	\$1,266.53	-\$2,120.30	\$10,528.28	2
April 2015	\$4,248.45	\$1,298.08	\$0.00	\$1,298.08	-\$1,781.66	\$11,696.99	5
May 2015	\$887.73	\$1,432.14	\$0.00	\$1,432.14	-\$1,615.19	\$9,537.39	1
June 2015	\$898.82	\$1,238.12	\$0.00	\$1,238.12	-\$764.71	\$8,433.38	1
July 2015	\$3,657.27	\$97.37	\$0.00	\$97.37	-\$4,192.24	\$7,801.04	5
August 2015	\$3,905.37	\$592.69	\$0.00	\$592.69	-\$41.32	\$11,072.40	4
September 2015	\$0.00	\$628.61	\$42.91	\$585.70	-\$1,064.12	\$9,422.58	0
October 2015	\$3,595.29	\$1,404.35	\$0.00	\$1,404.35	-\$434.82	\$11,178.70	. 4
November 2015	\$2,402.26	\$171.43	\$0.00	\$171.43	-\$723.23	\$12,686.30	3
Total	\$24,722.59	\$9,651.88	\$445.19	\$9,206.69	-\$16,004.36		29
¿/ Month	\$2,060.22	\$804.32	\$37.10				
Avg / Transport	\$852.50	\$332.82					





		CHAR	GES			GROSS R	ECEIPTS	
	MONTH TO	DATE	YEAR TO I	DATE	MONTH T	O DATE	YEAR TO	DATE
COUNTER TYPE	Total	Percent	Total	Percent	Total	Percent	Total	Percent
AETNA LIFE	\$0	0.0%	\$7,470	32.2%	\$0	0.0%	\$3,370	38.3%
MEDICARE	\$2,402	100.0%	\$5,480	23.6%	\$0	0.0%	\$376	4.3%
SELF PAY	\$0	0.0%	\$5,203	22.4%	\$0	0.0%	\$1,705	19.4%
WORKERS COMPENSATIO	\$0	0.0%	\$1,747	7.5%	\$0	0.0%	\$2,554	29.0%
ANTHEM	\$0	0.0%	\$1,513	6.5%	\$0	0.0%	\$282	3.2%
MEDICAID HMO	\$0	0.0%	\$935	4.0%	\$171	100.0%	\$346	3.9%
MEDICAID	\$0	0.0%	\$875	3.8%	\$0	0.0%	\$171	1.9%
CIGNA	\$0	0.0%	\$0	0.0%	\$0	0.0%	\$1	0.0%
Total	S	52,402	\$2	3,223		\$171	s	8,806

<b>EMS</b>	Receipts	for the	Month
------------	----------	---------	-------

Run Number	Svc Dt	Patient Name	Chg Amnt	Payment Dt	Rct/Ref Amnt	Transp Bal
20151120	10/07/2015	PEREZ,ESPERANZA	\$894.66	11/30/2015	-\$171.43	\$0.00
Total Red	eipt Count:	1	Net Receipt	Amount:	-\$171.43	

## 6 Month Charge/Receipt Summary by Payer

		CHAR	GES						GROS	S RECEIP	TS		
Jun	Jul	Aug	Sep	Oct	Nov	Average	Jun	Jul	Aug	Sep	Oct	Nov	Average
MEDICARE													
\$899	\$1,256	\$0	\$0	\$0	\$2,402	\$760	\$0	\$0	\$0	\$0	\$0	\$0	\$0
SELF PAY													
\$0	-\$252	\$1,800	\$0	\$1,806	\$0	\$559	\$596	-\$352	\$253	\$221	\$865	\$0	\$264
AETNA LIFE													
-\$875	\$1,763	\$2,105	\$0	\$0	\$0	\$499	\$0	\$448	\$340	\$408	\$540	\$0	\$289
ANTHEM													
\$0	\$889	\$0	\$0	\$895	\$0	\$297	\$0	\$0	\$0	\$0	\$0	\$0	\$0
MEDICAID I	HMO										7270	12/12/0	222
\$0	\$0	\$0	\$0	\$895	\$0	\$149	\$0	\$0	\$0	\$0	\$0	\$171	\$29
WORKERS (	COMPENSA	TION											
\$875	\$0	\$0	\$0	\$0	\$0	\$146	\$642	\$0	\$0	\$0	\$0	\$0	\$107
CIGNA													**
\$0	\$0	\$0	\$0	\$0	\$0	\$0	\$0	\$1	\$0	\$0	\$0	\$0	\$0
otals	\$3,657		\$0		\$2,402			\$97		\$629		\$171	57950
\$899		\$3,905		\$3,595		\$2,410	\$1,238		\$593		\$1,404		\$689

<b>EMS</b>	Runs	by	Post	Date	
------------	------	----	------	------	--

			Chg	Base			
Run Date	Run#	Patient Name	Code	Charge	Mileage	Total	
10/24/2015	20151202	NYE,HILDA A	ALS1	\$833.64	\$51.31	\$884.95	
10/26/2015	20151208	FISHER, JONATHAN P	BLS	\$542.20	\$69.35	\$611.55	
10/27/2015	20151212	BROWN, NANCY	ALS1	\$833.64	\$72.12	\$905.76	
				\$2,209.48	\$192.78	\$2,402.26	

## Summary of Adjustments/Write-Offs/Discounts

Adjustment Code	Descriptio	n			MTD		Υ	TD	
ustments/Write-Offs	;						0.000		
#2D	BAD DEBT	RECOVER	Y		\$0.00		\$1,45	0.61	
99936	DEBIT AD.	JUSTMENT			\$0.00		\$87	5.48	
99940	CREDIT AI	DJUSTMENT			\$0.00		-\$2,27	4.84	
99948	BAD DEBT	WRITEOFF			\$0.00		-\$9,05	4.71	
99952	W/O SMAL	L BALANCI	Ξ		\$0.00		-\$	0.10	
					\$0.00		-\$9,00	3.56	
Discounts									
99906	DISALLOV	V,MEDICAII	)		\$0.00		-\$70	4.05	
99907	DISALLOV	V, ANTHEM			\$0.00		-\$68	3.93	
99908	DISALLOV	V, MEDICAR	E		\$0.00		-\$1,31	2.66	
99909	DISALLOV	V, MCR 2%			\$0.00		-\$2	8.24	
99912	DISALLOV	V, INSURAN	CE	-\$	723.23		-\$1,46	2.94	
99917	DISALLOV	V, WORK CO	MP		\$0.00		-\$93	0.58	
				-\$7	723.23		-\$5,122	2.40	
				Aging Su	ımmary				
		Eng.				NATIONAL PROPERTY OF THE PARTY			
AE AETNA LIFE		<b>0-30</b> \$0.00	<b>31-60</b> \$0.00	<b>61-90</b> \$0.00	<b>91-120</b> \$0.00	121-150 \$0.00	151-180 \$0.00	181+ \$963.96	<b>Totals</b> \$963.96
AU AUTO INSURANCE		\$0.00	\$0.00	\$0.00	\$0.00	\$0.00	\$0.00	\$540.95	\$540.95
MO MEDICARE		\$2,402.26	\$0.00	\$0.00	\$0.00	\$0.00	\$0.00	\$87.23	\$2,489.49
SP SELF PAY		\$0.00	\$2,700.63	\$0.00	\$3,497.75	\$1,215.40	\$0.00	\$683.22	\$8,097.00
WORKER'S COMPENSAT	ION	\$0.00	\$0.00	\$0.00	\$0.00	\$0.00	\$0.00	\$594.90	\$594.90

\$0.00

\$3,497.75

\$1,215.40

\$0.00

\$2,870.26

\$12,686.30

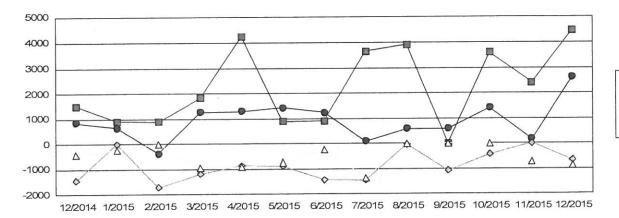
\$2,402.26

\$2,700.63



EXECUTIVE SUM	IMARY	CITY OF NAPOL	EON HARRISON T	OWNSHIP (13)	WINDOWS	CITY OF	NAPOLEON
			Client Su	mmary			
Post Month	Gross Charges	Gross Receipts	Refunds	Net Receipts	Adjustments /	Aging Balance	Transports
December 2014	\$1,499.11	\$846.13	\$0.00	\$846.13	-\$1,878.40	\$11,949.34	2
January 2015	\$912.41	\$651.43	\$0.00	\$651.43	-\$232.50	\$11,977.82	1
February 2015	\$894.66	\$25.00	\$402.28	-\$377.28	-\$1,155.87	\$12,093.89	1
March 2015	\$1,821.22	\$1,266.53	\$0.00	\$1,266.53	-\$2,120.30	\$10,528.28	2
April 2015	\$4,248.45	\$1,298.08	\$0.00	\$1,298.08	-\$1,781.66	\$11,696.99	5
May 2015	\$887.73	\$1,432.14	\$0.00	\$1,432.14	-\$1,615.19	\$9,537.39	1
June 2015	\$898.82	\$1,238.12	\$0.00	\$1,238.12	-\$764.71	\$8,433.38	1
July 2015	\$3,657.27	\$97.37	\$0.00	\$97.37	-\$4,192.24	\$7,801.04	5
August 2015	\$3,905.37	\$592.69	\$0.00	\$592.69	-\$41.32	\$11,072.40	4
September 2015	\$0.00	\$628.61	\$42.91	\$585.70	-\$1,064.12	\$9,422.58	0
October 2015	\$3,595.29	\$1,404.35	\$0.00	\$1,404.35	-\$434.82	\$11,178.70	4
November 2015	\$2,402.26	\$171.43	\$0.00	\$171.43	-\$723.23	\$12,686.30	3
December 2015	\$4,484.41	\$2,847.65	\$220.99	\$2,626.66	-\$1,552.90	\$12,991.15	5
Total	\$27,707.89	\$11,653.40	\$666.18	\$10,987.22	-\$17,557.26		32

\$55.52



\$971.12

\$364.17

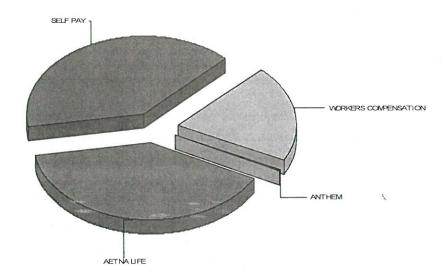
Avg / Month

Avg / Transport

\$2,308.99

\$865.87

E47



		CHAR	GES			GROSS R	ECEIPTS	
	MONTH TO	DATE	YEAR TO I	DATE	MONTH T	O DATE	YEAR TO	DATE
ENCOUNTER TYPE	Total	Percent	Total	Percent	Total	Percent	Total	Percent
AETNA LIFE	\$1,784	39.8%	\$9,254	33.4%	\$824	28.9%	\$4,194	36.0%
SELF PAY	\$1,791	39.9%	\$6,994	25.2%	\$1,216	42.7%	\$2,921	25.1%
MEDICARE	\$0	0.0%	\$5,480	19.8%	\$718	25.2%	\$1,094	9.4%
WORKERS COMPENSATIO	\$895	20.0%	\$2,642	9.5%	\$0	0.0%	\$2,554	21.9%
ANTHEM	\$15	0.3%	\$1,528	5.5%	\$0	0.0%	\$282	2.4%
MEDICAID HMO	\$0	0.0%	\$935	3.4%	\$0	0.0%	\$346	3.0%
MEDICAID	\$0	0.0%	\$875	3.2%	\$0	0.0%	\$171	1.5%
CIGNA	\$0	0.0%	\$0	0.0%	\$0	0.0%	\$1	0.0%
COMMERCIAL PAPER	\$0	0.0%	\$0	0.0%	\$90	3.2%	\$90	0.8%
Total		54,484	S	27,708		\$2,848	\$1	1,653

-\$2,626.66

**Total Receipt Count:** 

7

		EMS Receipt	s for the Month			
Run Number	Svc Dt	Patient Name	Chg Amnt	Payment Dt	Rct/Ref Amnt	Transp Bal
2015830 20151212 2015181 20151243 20151202 20151202 20151235	08/04/2015 10/27/2015 02/12/2015 11/04/2015 10/24/2015 10/24/2015 11/02/2015	ADERMAN,RICHARD J BROWN,NANCY FAUVER,PAMELA NEWELL,JAMES NYE,HILDA A NYE,HILDA A SNOW,JAMES	\$1,215.82 \$905.76 \$908.53 \$884.95 \$884.95 \$884.95 \$898.82	12/11/2015 12/14/2015 12/31/2015 12/31/2015 12/14/2015 12/24/2015 12/31/2015	-\$1,215.82 -\$365.40 \$220.99 -\$452.91 -\$352.46 -\$89.92 -\$371.14	\$0.00 \$93.22 \$0.00 \$432.04 \$89.92 \$0.00 \$527.68

**Net Receipt Amount:** 

# 6 Month Charge/Receipt Summary by Payer

		CHAR	GES						GROS	S RECEIPT	S		
Jul	Aug	Sep	Oct	Nov	Dec	Average	Jul	Aug	Sep	Oct	Nov	Dec	Average
Jui	Aug				***************************************								
AETNA LIFE							C440	\$340	\$408	\$540	\$0	\$824	\$426
\$1,763	\$2,105	\$0	\$0	\$0	\$1,784	\$942	\$448	\$340	3400	\$340			evines.
SELF PAY -\$252	\$1,800	\$0	\$1,806	\$0	\$1,791	\$858	-\$352	\$253	\$221	\$865	\$0	\$1,216	\$367
MEDICARE \$1,256	\$0	\$0	\$0	\$2,402	\$0	\$610	\$0	\$0	\$0	\$0	\$0	\$718	\$120
ANTHEM \$889	\$0	\$0	\$895	\$0	\$15	\$300	\$0	\$0	\$0	\$0	\$0	\$0	\$0
MEDICAID H	IMO \$0	\$0	\$895	\$0	\$0	\$149	\$0	\$0	\$0	\$0	\$171	\$0	\$29
WORKERS C	COMPENSAT	ION							60	40	\$0	\$0	\$0
\$0	\$0	\$0	\$0	\$0	\$895	\$149	\$0	\$0	\$0	\$0	30	30	30
CIGNA \$0	\$0	\$0	\$0	\$0	\$0	\$0	\$1	\$0	\$0	\$0	\$0	\$0	sc
COMMERCI \$0	AL PAPER \$0	\$0	\$0	\$0	\$0	\$0	\$0	\$0	\$0	\$0	\$0	\$90	\$15
MEDICAID \$0	\$0	\$0	\$0	\$0	\$0	\$0	\$0	\$0	\$0	\$0	\$0	\$0	S
otals	\$3,905		\$3,595		\$4,484			\$593	Automorphy	\$1,404		\$2,848	505
\$3,657		\$0		\$2,402		\$3,007	\$97		\$629		\$171		\$95

			Chg	Base			
Run Date	Run#	Patient Name	Code	Charge	Mileage	Total	
10/12/2015	20151147	RADEL, RICHARD R	ALS1	\$833.64	\$54.09	\$887.73	
10/22/2015	20151198	√QEHLER,TERESA D	ALS1	\$833.64	\$69.35	\$902.99	
11/02/2015	20151235	SNOW, JAMES	ALS1	\$833.64	\$65.18	\$898.82	
11/04/2015	20151243	NEWELL, JAMES	ALS1	\$833.64	\$51.31	\$884.95	
11/06/2015	20151251	MARTINEZ, JOHN P	ALS1	\$833.64	\$76.28	\$909.92	
				\$4,168.20	\$316.21	\$4,484.41	

### Summary of Adjustments/Write-Offs/Discounts

Adjustment Code	Description	on			MTD		Υ	TD	
Adjustments/Write-Offs									
9992D	BAD DEB	T RECOVER'	Y		\$0.00		\$1,450	0.61	
99936	DEBIT AD	JUSTMENT			\$0.00		\$87:	5.48	
99940	CREDIT A	DJUSTMENT	Γ		\$0.00		-\$2,274	4.84	
99948	BAD DEB	T WRITEOFF	7	-\$6	563.19		-\$9,71	7.90	
99952	W/O SMA	LL BALANC	E		\$0.00		-\$0	0.10	
				-\$6	63.19		-\$9,666	6.75	
Discounts							A 1050000		
19906	DISALLO	W,MEDICAII	)		\$0.00		-\$704	4.05	
99907	DISALLO	W, ANTHEM			\$0.00		-\$683	3.93	
99908	DISALLO	W, MEDICAR	RE	-\$8	375.06		-\$2,18	7.72	
99909	DISALLO	W, MCR 2%		-5	\$14.65		-\$4:	2.89	
99912	DISALLO	W, INSURAN	CE		\$0.00		-\$1,462	2.94	
99917	DISALLO	W, WORK CO	OMP		\$0.00		-\$930	0.58	
				-\$8	89.71		-\$6,012	2.11	
				Aging Su	mmary				
AE AETNA LIFE		<b>0-30</b> \$0.00	<b>31-60</b> \$0.00	<b>61-90</b> \$0.00	<b>91-120</b> \$0.00	121-150 \$0.00	151-180 \$0.00	<b>181</b> + \$963.96	<b>Totals</b> \$963.96
AM ANTHEM		\$909.92	\$0.00	\$0.00	\$0.00	\$0.00	\$0.00	\$0.00	\$909.92
AU AUTO INSURANCE		\$0.00	\$0.00	\$0.00	\$0.00	\$0.00	\$0.00	\$540.95	\$540.95
DO MEDICAID		\$0.00	\$93.22	\$0.00	\$0.00	\$0.00	\$0.00	\$0.00	\$93.22
MO MEDICARE	~	\$0.00	\$611.55	\$0.00	\$0.00	\$0.00	\$0.00	\$87.23	\$698.78
SP SELF PAY		\$2,750.44	\$0.00	\$1,805.97	\$0.00	\$2,281.93	\$552.21	\$904.21	\$8,294.76
WC WORKERS COMPENSATI	ON	\$894.66	\$0.00	\$0.00	\$0.00	\$0.00	\$0.00	\$594.90	\$1,489.56
		\$4,555.02	\$704.77	\$1,805.97	\$0.00	\$2,281.93	\$552.21	\$3,091.25	\$12,991.15



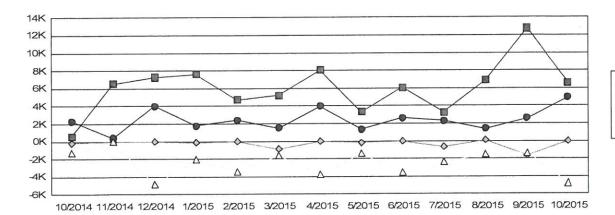


EXECUTIVE SUMMARY CITY OF NAPOLEON NAPOLEON TOWNSHIP (14)

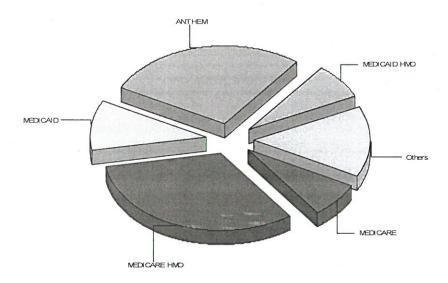
#### CITY OF NAPOLEON

#### Client Summary

Post Month	Gross Charges	Gross Receipts	Refunds	Net Receipts	Adjustments /	Aging Balance	Transports
October 2014	\$599.00	\$2,321.17	\$0.00	\$2,321.17	-\$1,478.30	\$5,020.03	1
November 2014	\$6,550.72	\$393.33	\$0.00	\$393.33	\$0.00	\$11,177.42	8
December 2014	\$7,264.88	\$3,994.76	\$0.00	\$3,994.76	-\$4,821.37	\$9,626.17	8
January 2015	\$7,606.87	\$1,755.35	\$0.00	\$1,755.35	-\$2,138.62	\$13,339.07	9
February 2015	\$4,701.35	\$2,660.30	\$269.88	\$2,390.42	-\$3,399.12	\$12,250.88	6
March 2015	\$5,220.79	\$1,490.54	\$0.00	\$1,490.54	-\$2,521.61	\$13,459.52	6
April 2015	\$8,054.11	\$3,962.99	\$0.00	\$3,962.99	-\$3,779.04	\$13,771.60	10
May 2015	\$3,339.92	\$1,323.52	\$0.00	\$1,323.52	-\$1,618.64	\$14,169.36	4
June 2015	\$6,041.49	\$2,625.89	\$0.00	\$2,625.89	-\$3,541.99	\$14,042.97	8
July 2015	\$3,266.40	\$2,312.35	\$0.00	\$2,312.35	-\$3,030.46	\$11,966.56	4
August 2015	\$6,883.72	\$1,386.99	\$0.00	\$1,386.99	-\$1,524.14	\$15,939.15	8
September 2015	\$12,745.65	\$2,581.35	\$0.00	\$2,581.35	-\$2,984.02	\$23,119.43	17
October 2015	\$6,608.41	\$4,912.13	\$0.00	\$4,912.13	-\$4,351.18	\$20,464.53	7
Total	\$78,284.31	\$29,399.50	\$269.88	\$29,129.62	-\$35,188.49		95
svg / Month	\$6,523.69	\$2,449.96	\$22.49				
Avg / Transport	\$824.05	\$309.47					



E47



	CHARGES				GROSS RECEIPTS				
	MONTH TO	DATE	YEAR TO I	ATE	MONTH T	O DATE	YEAR TO	DATE	
ENCOUNTER TYPE	Total	Percent	Total	Percent	Total	Percent	Total	Percent	
MEDICARE	\$623	9.4%	\$24,803	38.5%	\$2,440	49.7%	\$11,734	46.9%	
MEDICARE HMO	\$2,738	41.4%	\$12,490	19.4%	\$232	4.7%	\$3,684	14.7%	
MEDICAID	\$902	13.6%	\$6,026	9.3%	\$346	7.0%	\$1,317	5.3%	
ANTHEM	\$2,356	35.6%	\$4,820	7.5%	\$317	6.4%	\$1,253	5.0%	
COMMERCIAL PAPER	-\$720	-10.9%	\$4,612	7.2%	\$0	0.0%	\$0	0.0%	
SELF PAY	-\$1,187	-18.0%	\$3,533	5.5%	\$713	14.5%	\$3,006	12.0%	
MEDICAID HMO	\$646	9.8%	\$2,233	3.5%	\$0	0.0%	\$275	1.1%	
COMMERCIAL ELECTRON	\$0	0.0%	\$1,577	2.4%	\$99	2.0%	\$1,216	4.9%	
MEDICAL MUTUAL	\$0	0.0%	\$1,205	1.9%	\$0	0.0%	\$557	2.2%	
CIGNA	\$0	0.0%	\$936	1.5%	\$99	2.0%	\$616	2.5%	
Others	\$1,251	18.9%	\$2,234	3.5%	\$667	13.6%	\$1,353	5.4%	
Total	5	66,608	Se	4,469		\$4,912	\$2	5,011	

## EMS Receipts for the Month

Run Number	Svc Dt	Patient Name	Chg Amnt	Payment Dt	Rct/Ref Amnt	Transp Bal
	05/07/2015	ARPS,NANCY J	\$608.77	10/31/2015	-\$31.88	\$0.00
20151070	09/30/2015	BADEN, TERRY	\$622.64	10/26/2015	-\$319.98	\$81.63
2015620	06/15/2015	BADEN, TERRY	\$610.16	10/22/2015	-\$312.21	\$79.65
2015679	06/29/2015	BADEN.TERRY	\$635.12	10/22/2015	-\$327.75	\$83.61
20151075	09/30/2015	BADENHOP, DELORES M	\$932.11	10/20/2015	-\$232.26	\$250.00
2015965	09/06/2015	BOOZE, EDWARD	\$607.38	10/14/2015	-\$310.48	\$79.21
2015897	08/20/2015	CARPENTER, SHIRLEY L	\$900.21	10/12/2015	-\$1.48	\$90.86
2015981	09/12/2015	DURHAM, KENNETH	\$939.05	10/14/2015	-\$386.12	\$98.51
2015981	09/12/2015	DURHAM, KENNETH	\$939.05	10/26/2015	-\$98.51	\$0.00
2015939	08/30/2015	HELBERG, MARY A	\$930.73	10/07/2015	-\$380.95	\$97.18
2015939	08/30/2015	HELBERG, MARY A	\$930.73	10/19/2015	-\$97.18	\$0.00
2015939	08/30/2015	HELBERG, MARY A	\$930.73	10/26/2015	-\$97.18	-\$97.18
20151029	09/22/2015	HUNT, NICOLE	\$901.60	10/20/2015	-\$172.90	\$0.00
2015980	09/11/2015	KLEINHENN, HAZEL	\$624.03	10/14/2015	-\$320.84	\$81.85
2015980	09/11/2015	KLEINHENN, HAZEL	\$624.03	10/28/2015	-\$81.85	\$0.00
20151046	09/25/2015	MEYER, AUSTIN J	\$1,752.58	10/27/2015	-\$316.82	\$579.21
2015962	09/04/2015	POZARZYCKI,IAN M	\$898.82	10/09/2015	-\$172.90	\$0.00
2015670-2	06/27/2015	PRIGGE, EVELYN	\$667.03	10/28/2015	-\$667.03	\$0.00
2015624-1	06/15/2015	RODRIGUEZ, JOE	\$583.81	10/08/2015	-\$583.81	\$0.00
Total Re	ceipt Count:	19	Net Receipt	Amount:	-\$4,912.13	

#### 6 Month Charge/Receipt Summary by Payer

		CHA	RGES						GRO	SS RECEI	PTS		
May	Jun	Jul	Aug	Sep	Oct	Average	May	Jun	Jul	Aug	Sep	Oct	Average
MEDICARE													
\$2,447	\$2,140	\$1,771	\$1,824	\$6,516	\$623	\$2,553	\$1,082	\$94	\$1,697	\$310	\$724	\$2,440	\$1,058
COMMERCI	AL PAPER												Falley
\$893	\$0	\$0	\$646	\$3,792	-\$720	\$769	\$0	\$0	\$0	\$0	\$0	\$0	\$0
MEDICAID						g A to I A Live See Mark							
\$0	\$897	\$897	\$968	\$899	\$902	\$761	\$0	\$537	\$0	\$0	\$0	\$346	\$147
ANTHEM													
\$0	\$1,798	-\$312	\$37	\$0	\$2,356	\$646	\$0	\$440	\$112	\$384	\$0	\$317	\$209
MEDICARE	нмо												
\$0	\$587	-\$587	\$936	\$0	\$2,738	\$612	\$0	\$1,383	-\$357	\$0	\$455	\$232	\$286
AUTO INSUF	RANCE												
\$0	\$0	\$0	\$585	\$0	\$1,251	\$306	\$0	\$0	\$0	\$0	\$0	\$667	\$111
COMMERCI	AL ELECTR	ONIC											
\$649	\$0	\$0	\$928	\$0	\$0	\$263	\$0	\$0	\$0	\$422	\$696	\$99	\$203
MEDICAID H	НМО												
\$0	\$0	\$924	\$0	\$0	\$646	\$262	\$0	\$0	\$0	\$176	\$0	\$0	\$29
SELF PAY						Service of the servic							
-\$649	\$620	-\$36	\$958	\$1,539	-\$1,187	\$208	\$241	\$172	\$82	\$95	\$707	\$713	\$335
MEDICAL M	UTUAL												
\$0	\$0	\$609	\$0	\$0	\$0	\$101	\$0	\$0	\$93	\$0	\$0	\$0	\$15
Others						0.11/1.11/1.00/00/00/00/00/00/00/00/00/00/00/00/00/							CANAL ST. CO. C. C.
\$0	\$0	\$0	\$0	\$0	\$0	\$0	\$0	\$0	\$686	\$0	\$0	\$99	\$131
otals	\$6,041		\$6,884		\$6,608			\$2,626		\$1,387		\$4,912	
\$3,340		\$3,266		\$12,746		\$6,481	\$1,324		\$2,312		\$2,581		\$2,524

#### EMS Runs by Post Date

			Chg	Base		
Run Date	Run#	Patient Name	Code	Charge	Mileage	Total
09/22/2015	20151029	HUNT, NICOLE	ALS1	\$833.64	\$67.96	\$901.60
09/25/2015	20151046	MEYER, AUSTIN J	ALS2	\$1,160.34	\$592.24	\$1,752.58
09/30/2015	20151070	✓BADEN,TERRY	BLS	\$542.20	\$80.44	\$622.64
09/30/2015	20151075	✓ BADENHOP, DELORES M	ALS1	\$833.64	\$98.47	\$932.11
10/05/2015	20151110	LATTA, SUSAN	ALS1	\$833.64	\$73.51	\$907.15
10/09/2015	20151132	✓ GUBERNATH, KATHLEEN	ALS1	\$833.64	\$65.18	\$898.82
10/11/2015	20151142-1	✓ MOTTER, JAMIE L	BLS	\$542.20	\$51.31	\$593.51

\$5,579.30 \$1,029.11 \$6,608.41

# Summary of Adjustments/Write-Offs/Discounts

\djustment Code	Description	MTD	YTD
djustments/Write-O	ffs		
992D	BAD DEBT RECOVERY	\$418.98	\$323.98
9936	DEBIT ADJUSTMENT	\$0.00	\$1,101.14
9940	CREDIT ADJUSTMENT	\$0.00	-\$1,077.40
9948	BAD DEBT WRITEOFF	\$0.00	-\$3,349.13
9952	W/O SMALL BALANCE	\$0.00	\$0.01
		\$418.98	-\$3,001.40
iscounts			
9906	DISALLOW, MEDICAID	-\$1,454.62	-\$5,898.46
9907	DISALLOW, ANTHEM	-\$856.55	-\$3,673.50
9908	DISALLOW, MEDICARE	-\$1,961.01	-\$11,037.94
9909	DISALLOW, MCR 2%	-\$52.87	-\$279.36
9912	DISALLOW, INSURANCE	-\$445.11	-\$3,510.12
9917	DISALLOW, WORK COMP	\$0.00	-\$247.58
991H	DISALLOW, AETNA	\$0.00	-\$872.79
991I	DISALLOW, MMO	\$0.00	-\$367.67
		-\$4,770.16	-\$25,887.42

#### Aging Summary

AM	ANTHEM	<b>0-30</b> \$603.22	<b>31-60</b> \$0.00	<b>61-90</b> \$0.00	<b>91-120</b> \$0.00	121-150 \$0.00	151-180 \$0.00	<b>181</b> + \$0.00	<b>Totals</b> \$603.22
AU	AUTO INSURANCE	\$583.81	\$0.00	\$0.00	\$0.00	\$0.00	\$0.00	\$0.00	\$583.81
СР	COMMERCIAL PAPER	\$593.51	\$3,124.76	\$0.00	\$0.00	\$0.00	\$0.00	\$75,98	\$3,794.25
DH	MEDICAID HMO	\$646.22	\$0.00	\$0.00	\$0.00	\$0.00	\$0.00	\$0.00	\$646.22
DO	MEDICAID	\$0.00	\$79.21	\$0.00	\$92.34	\$79.21	\$86.04	\$1,104.58	\$1,441.38
МН	MEDICARE HMO	\$1,805.97	\$0.00	\$0.00	\$0.00	\$0.00	\$0.00	\$230.44	\$2,036.41
МО	MEDICARE	\$0.00	\$2,169.08	\$923.79	\$78.33	\$0.00	\$0.00	\$1,605.12	\$4,776.32
MR	MEDICARE RAILROAD	\$0.00	\$0.00	\$0.00	\$0.00	\$0.00	\$0.00	\$75.98	\$75.98
SP	SELF PAY	\$910.84	\$1,002.35	\$1,872.89	-\$583.81	\$0.00	\$893.28	\$2,411.39	\$6,506.94
		\$5,143.57	\$6,375.40	\$2,796.68	-\$413.14	\$79.21	\$979.32	\$5,503.49	\$20,464.53



EFO2

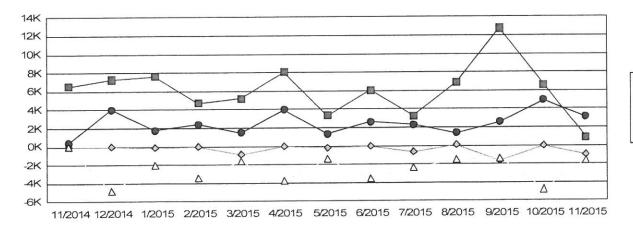
EVE	TITIL	E SI	IMA	IADY

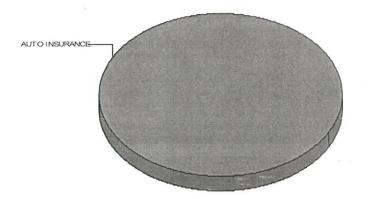
#### CITY OF NAPOLEON NAPOLEON TOWNSHIP (14)

CITY OF NAPOLEON

### Client Summary

Post Month	Gross Charges	Gross Receipts	Refunds	Net Receipts	Adjustments /	Aging Balance	Transports
November 2014	\$6,550.72	\$393.33	\$0.00	\$393.33	\$0.00	\$11,177.42	8
December 2014	\$7,264.88	\$3,994.76	\$0.00	\$3,994.76	-\$4,821.37	\$9,626.17	8
January 2015	\$7,606.87	\$1,755.35	\$0.00	\$1,755.35	-\$2,138.62	\$13,339.07	9
February 2015	\$4,701.35	\$2,660.30	\$269.88	\$2,390.42	-\$3,399.12	\$12,250.88	6
March 2015	\$5,220.79	\$1,490.54	\$0.00	\$1,490.54	-\$2,521.61	\$13,459.52	6
April 2015	\$8,054.11	\$3,962.99	\$0.00	\$3,962.99	-\$3,779.04	\$13,771.60	10
May 2015	\$3,339.92	\$1,323.52	\$0.00	\$1,323.52	-\$1,618.64	\$14,169.36	4
June 2015	\$6,041.49	\$2,625.89	\$0.00	\$2,625.89	-\$3,541.99	\$14,042.97	8
July 2015	\$3,266.40	\$2,312.35	\$0.00	\$2,312.35	-\$3,030.46	\$11,966.56	4
August 2015	\$6,883.72	\$1,386.99	\$0.00	\$1,386.99	-\$1,524.14	\$15,939.15	8
September 2015	\$12,745.65	\$2,581.35	\$0.00	\$2,581.35	-\$2,984.02	\$23,119.43	17
October 2015	\$6,608.41	\$4,912.13	\$0.00	\$4,912.13	-\$4,351.18	\$20,464.53	7
November 2015	\$916.86	\$3,103.69	\$0.00	\$3,103.69	-\$2,567.14	\$15,710.56	1
Total	\$72,650.45	\$32,109.86	\$269.88	\$31,839.98	-\$36,277.33		88
g / Month	\$6,054.20	\$2,675.82	\$22.49				
Avg / Transport	\$825.57	\$364.88					





COUNTER TYPE	CHARGES				GROSS RECEIPTS			
	MONTH TO DATE		YEAR TO DATE		MONTH TO DATE		YEAR TO DATE	
	Total	Percent	Total	Percent	Total	Percent	Total	Percent
MEDICARE	\$0	0.0%	\$24,803	37.9%	\$1,017	32.8%	\$12,750	45.3%
MEDICARE HMO	\$0	0.0%	\$12,490	19.1%	\$455	14.6%	\$4,139	14.7%
MEDICAID	\$0	0.0%	\$6,026	9.2%	\$0	0.0%	\$1,317	4.7%
ANTHEM	\$0	0.0%	\$4,820	7.4%	\$0	0.0%	\$1,253	4.5%
SELF PAY	\$0	0.0%	\$3,533	5.4%	\$686	22.1%	\$3,692	13.1%
AUTO INSURANCE	\$3,055	333.2%	\$3,432	5.2%	\$947	30.5%	\$1,614	5.7%
COMMERCIAL PAPER	-\$2,139	-233.2%	\$2,473	3.8%	\$0	0.0%	\$0	0.0%
MEDICAID HMO	\$0	0.0%	\$2,233	3.4%	\$0	0.0%	\$275	1.0%
COMMERCIAL ELECTRON	\$0	0.0%	\$1,577	2.4%	\$0	0.0%	\$1,216	4.3%
MEDICAL MUTUAL	\$0	0.0%	\$1,205	1.8%	\$0	0.0%	\$557	2.0%
Others	\$0	0.0%	\$2,794	4.3%	\$0	0.0%	\$1,302	4.6%
Гotal	\$917		\$65,386		\$3,104		\$28,115	

<b>EMS</b> Receip	ts for	the	Month
-------------------	--------	-----	-------

Run Number	Sve Dt	Patient Name	Chg Amnt	Payment Dt	Rct/Ref Amnt	Transp Bal
20151070	09/30/2015	BADEN, TERRY	\$622.64	11/30/2015	-\$81.63	\$0.00
2015620	06/15/2015	BADEN, TERRY	\$610.16	11/30/2015	-\$79.65	\$0.00
2015679	06/29/2015	BADEN.TERRY	\$635.12	11/30/2015	-\$83.61	\$0.00
20151075	09/30/2015	BADENHOP.DELORES M	\$932.11	11/23/2015	-\$250.00	\$0.00
2015614-1	06/13/2015	BAUER.EMILY	\$955.69	11/30/2015	-\$946.71	\$8.98
2015897	08/20/2015	CARPENTER, SHIRLEY L	\$900.21	11/30/2015	-\$90.86	\$0.00
2015274	03/12/2015	GARIEPY.LINDA R	\$936.27	11/23/2015	-\$100.00	\$318.98
20151132	10/09/2015	GUBERNATH, KATHLEEN	\$898.82	11/16/2015	-\$454.65	\$0.00
2015929	08/28/2015	NORDEN.MARK L	\$934.89	11/30/2015	-\$383.53	\$97.84
2015666	06/26/2015	SPANGLER.LINDA	\$624.03	11/13/2015	-\$320.84	\$81.85
2015654	06/24/2015	TEIG,LEIF	\$610.16	11/09/2015	-\$312.21	\$79.65
Total Re	ceipt Count:	11	Net Receipt	Amount:	-\$3,103.69	

# 6 Month Charge/Receipt Summary by Payer

		CHAF	RGES						GROS	S RECEIP	PTS		
Jun	Jul	Aug	Sep	Oct	Nov	Average	Jun	Jul	Aug	Sep	Oct	Nov	Average
MEDICARE													
\$2,140	\$1,771	\$1,824	\$6,516	\$623	\$0	\$2,146	\$94	\$1,697	\$310	\$724	\$2,440	\$1,017	\$1,047
AUTO INSUR	RANCE												
\$0	\$0	\$585	\$0	\$1,251	\$3,055	\$815	\$0	\$0	\$0	\$0	\$667	\$947	\$269
MEDICAID													
\$897	\$897	\$968	\$899	\$902	\$0	\$761	\$537	\$0	\$0	\$0	\$346	\$0	\$147
ANTHEM													
\$1,798	-\$312	\$37	\$0	\$2,356	\$0	\$646	\$440	\$112	\$384	\$0	\$317	\$0	\$209
MEDICARE I	нмо												
\$587	-\$587	\$936	\$0	\$2,738	\$0	\$612	\$1,383	-\$357	\$0	\$455	\$232	\$455	\$361
SELF PAY													
\$620	-\$36	\$958	\$1,539	-\$1,187	\$0	\$316	\$172	\$82	\$95	\$707	\$713	\$686	\$409
COMMERCIA	AL PAPER											19101	
\$0	\$0	\$646	\$3,792	-\$720	-\$2,139	\$263	\$0	\$0	\$0	\$0	\$0	\$0	\$0
MEDICAID H	IMO												
\$0	\$924	\$0	\$0	\$646	\$0	\$262	\$0	\$0	\$176	\$0	\$0	\$0	\$29
COMMERCI	AL ELECTI	RONIC											
\$0	\$0	\$928	\$0	\$0	\$0	\$155	\$0	\$0	\$422	\$696	\$99	\$0	\$203
MEDICAL M	TUTUAL												
\$0	\$609	\$0	\$0	\$0	\$0	\$101	\$0	\$93	\$0	\$0	\$0	\$0	\$15
Others							io it succession		20		000	00	6131
\$0	\$0	\$0	\$0	\$0	\$0	\$0	\$0	\$686	\$0	\$0	\$99	\$0	\$131
otals	\$3,266		\$12,746	ones manuel	\$917			\$2,312		\$2,581	04.012	\$3,104	63.037
\$6,041		\$6,884		\$6,608		\$6,077	\$2,626		\$1,387		\$4,912		\$2,820

# EMS Runs by Post Date

			Chg	Base			
Date	Run#	Patient Name	Code	Charge	Mileage	Total	
10/26/2015	20151207	MEDINA, SIERRA	ALS1	\$833.64	\$83.22	\$916.86	
				\$833.64	\$83.22	\$916.86	

# Summary of Adjustments/Write-Offs/Discounts

Adjustment Code	Description	n			MTD		`	YTD	
Adjustments/Write-Offs	3								
9992D	BAD DEBT	RECOVERY	ľ		\$0.00			23.98	
99936	DEBIT ADJ	USTMENT			\$0.00		\$1,10	01.14	
99940	CREDIT AI	DJUSTMENT	3		\$0.00		-\$1,07	77.40	
99948	BAD DEBT	WRITEOFF		-\$9	986.72		-\$4,33	35.85	
99952	W/O SMAL	L BALANCE	Ξ		\$0.00		5	50.01	
				-\$9	86.72		-\$3,98	8.12	
Discounts									
99906	DISALLOW	,MEDICAID	)	-\$2	243.09		-\$6,14		
99907	DISALLOW	V, ANTHEM			\$0.00		-\$3,67		
99908	DISALLOW	, MEDICAR	E		872.41		-\$11,91		
19	DISALLOW	V, MCR 2%		-:	\$30.03			09.39	
12		V, INSURAN			\$0.00		-\$3,51		
99917		V, WORK CO	MP		\$0.00			17.58	
9991H	DISALLOW			-\$-	434.89		-\$1,30		
99911	DISALLOW	V, MMO			\$0.00		-\$36	67.67	
				-\$1,5	80.42		-\$27,46	67.84	
				Aging Su	mmary				
AM ANTHEM		<b>0-30</b> \$0.00	<b>31-60</b> \$603.22	<b>61-90</b> \$0.00	91-120 \$0.00	121-150 \$0.00	151-180 \$0.00	181+ \$0.00	<b>Totals</b> \$603.22
AM ANTHEM		\$0.00	\$003.22	30.00	30.00	\$0.00	\$0.00	30.00	\$003.22
AU AUTO INSURANCE		\$2,099.72	\$583.81	\$0.00	\$0.00	\$0.00	\$0.00	\$0.00	\$2,683.53
CP COMMERCIAL PAPER		\$1,579.72	\$0.00	\$0.00	\$0.00	\$0.00	\$0.00	\$75.98	\$1,655.70
DH MEDICAID HMO		\$0.00	\$646.22	\$0.00	\$0.00	\$0.00	\$0.00	\$0.00	\$646.22
DO MEDICAID		\$0.00	\$0.00	\$240.71	\$0.00	\$92.34	\$79.21	\$1,025.86	\$1,438.12
MH MEDICARE HMO		\$0.00	\$907.15	\$0.00	\$0.00	\$0.00	\$0.00	\$230.44	\$1,137.59
MO MEDICARE		\$0.00	\$0.00	\$0.00	\$923.79	\$0.00	\$0.00	\$1,605.12	\$2,528.91
MR MEDICARE RAILROAD		\$0.00	\$0.00	\$0.00	\$0.00	\$0.00	\$0.00	\$75.98	\$75.98
SP SELF PAY		\$8.98	\$579.21	\$936.93	\$1,782.03	-\$583.81	\$0.00	\$2,217.95	\$4,941.29

\$1,177.64

\$2,705.82

\$79.21

\$5,231.33

\$15,710.56

-\$491.47

\$3,319.61

\$3,688.42

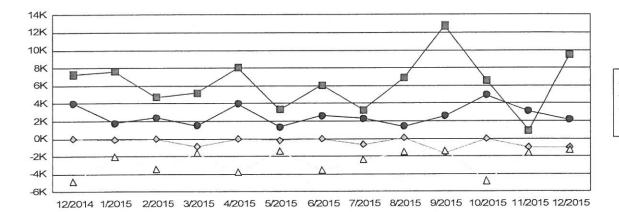


CITY OF NAPOLEON
FIRE/EMS FINANCE OFFICER SUMMARY
December 2015
EFO2



**EXECUTIVE SUMMARY** CITY OF NAPOLEON NAPOLEON TOWNSHIP (14) CITY OF NAPOLEON Client Summary Gross Gross Net Adjustments Aging Receipts Post Month Charges Receipts Refunds Balance Transports \$3,994.76 -\$4,821.37 \$9,626.17 8 December 2014 \$7,264.88 \$3,994.76 \$0.00 January 2015 \$7,606.87 \$1,755.35 \$0.00 \$1,755.35 -\$2,138.62 \$13,339.07 9 6 -\$3,399.12 \$4,701.35 \$269.88 \$2,390.42 \$12,250.88 February 2015 \$2,660.30 6 March 2015 \$5,220.79 \$1,490.54 \$0.00 \$1,490.54 -\$2,521.61 \$13,459.52 \$8,054.11 -\$3,779.04 10 April 2015 \$3,962.99 \$0.00 \$3,962.99 \$13,771.60 \$14,169.36 4 \$0.00 \$1,323.52 -\$1,618.64 May 2015 \$3,339.92 \$1,323.52 8 June 2015 \$6,041.49 \$2,625.89 \$0.00 \$2,625.89 -\$3,541.99 \$14,042.97 July 2015 \$3,266.40 \$2,312.35 \$0.00 \$2,312.35 -\$3,030.46 \$11,966.56 4 8 \$0.00 \$1,386.99 -\$1,524.14 \$15,939.15 August 2015 \$6,883.72 \$1,386.99 -\$2,984.02 17 September 2015 \$12,745.65 \$2,581.35 \$0.00 \$2,581.35 \$23,119.43 \$0.00 \$4,912.13 -\$4,351.18 \$20,464.53 7 October 2015 \$6,608.41 \$4,912.13 1 \$0.00 \$3,103.69 -\$2,567.14 \$15,710.56 \$916.86 \$3,103.69 November 2015 -\$3,205.54 \$19,870.12 11 \$376.60 \$2,141.60 December 2015 \$9,506.70 \$2,518.20 Total \$74,892.27 \$30,633.30 \$646.48 \$29,986.82 -\$39,482.87 91

\$53.87



Avg / Month

Avg / Transport

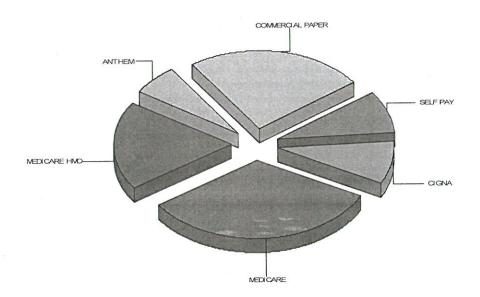
\$6,241.02

\$822.99

\$2,552.78

\$336.63

### Top 10 Insurance Payers



		CHAR	GES			GROSS R	ECEIPTS	
	MONTH TO	DATE	YEAR TO D	ATE	MONTH T	O DATE	YEAR TO	DATE
ENCOUNTER TYPE	Total	Percent	Total	Percent	Total	Percent	Total	Percent
MEDICARE	\$3,337	35.1%	\$28,140	37.6%	\$370	14.7%	\$13,120	42.8%
MEDICARE HMO	\$1,874	19.7%	\$14,364	19.2%	\$951	37.8%	\$5,090	16.6%
MEDICAID	\$0	0.0%	\$6,026	8.0%	\$0	0.0%	\$1,317	4.3%
ANTHEM	\$646	6.8%	\$5,467	7.3%	\$0	0.0%	\$1,253	4.1%
COMMERCIAL PAPER	\$2,488	26.2%	\$4,961	6.6%	\$580	23.0%	\$580	1.9%
SELF PAY	\$918	9.7%	\$4,451	5.9%	\$75	3.0%	\$3,767	12.3%
AUTO INSURANCE	\$0	0.0%	\$3,432	4.6%	\$542	21.5%	\$2,156	7.0%
CIGNA	\$889	9.4%	\$1,825	2.4%	\$0	0.0%	\$616	2.0%
MEDICAID HMO	-\$646	-6.8%	\$1,587	2.1%	\$0	0.0%	\$275	0.9%
COMMERCIAL ELECTRON	\$0	0.0%	\$1,577	2.1%	\$0	0.0%	\$1,216	4.0%
Others	\$0	0.0%	\$3,062	4.1%	\$0	0.0%	\$1,243	4.1%
Total		59,507	S	74,892		\$2,518	\$3	0,633

-\$2,141.60

**Total Receipt Count:** 

		EMS Receipts	for the Month			
Run Number	Svc Dt	Patient Name	Chg Amnt	Payment Dt	Rct/Ref Amnt	Transp Bal
20151315	11/21/2015	CARPENTER, SHIRLEY L	\$912.69	12/31/2015	-\$369.73	\$94.32
2015274	03/12/2015	GARIEPY, LINDA R	\$936.27	12/23/2015	-\$75.00	\$243.98
2015670-1	06/27/2015	GOOD.RACHEL	\$662.86	12/17/2015	-\$530.29	\$132.57
20151110	10/05/2015	LATTA, SUSAN	\$907.15	12/16/2015	-\$463.93	\$443.22
2015791	07/25/2015	MEIENBURG.DEREK	\$622.64	12/31/2015	\$376.60	\$0.00
20151046	09/25/2015	MEYER, AUSTIN J	\$1,752.58	12/17/2015	-\$25.00	\$554.21
20151046	09/25/2015	MEYER, AUSTIN J	\$1,752.58	12/23/2015	-\$25.00	\$529.21
2015614-2	06/13/2015	MYERS BRIAN E	\$542.20	12/17/2015	-\$542.20	\$0.00
20151252	11/06/2015	PANNING, ALMEDA E	\$950.14	12/23/2015	-\$487.05	\$0.00

Net Receipt Amount:

# 6 Month Charge/Receipt Summary by Payer

		CHAR	RGES						GROS	S RECEIP	TS		
Jul	Aug	Sep	Oct	Nov	Dec	Average	Jul	Aug	Sep	Oct	Nov	Dec	Average
MEDICARE						1							
\$1,771	\$1,824	\$6,516	\$623	\$0	\$3,337	\$2,345	\$1,697	\$310	\$724	\$2,440	\$1,017	\$370	\$1,093
MEDICARE I	нмо												
-\$587	\$936	\$0	\$2,738	\$0	\$1,874	\$827	-\$357	\$0	\$455	\$232	\$455	\$951	\$289
AUTO INSUR	ANCE												
\$0	\$585	\$0	\$1,251	\$3,055	\$0	\$815	\$0	\$0	\$0	\$667	\$947	\$542	\$359
COMMERCIA	AL PAPER												
\$0	\$646	\$3,792	-\$720	-\$2,139	\$2,488	\$678	\$0	\$0	\$0	\$0	\$0	\$580	\$97
MEDICAID													
\$897	\$968	\$899	\$902	\$0	\$0	\$611	\$0	\$0	\$0	\$346	\$0	\$0	\$58
ANTHEM													
-\$312	\$37	\$0	\$2,356	\$0	\$646	\$455	\$112	\$384	\$0	\$317	\$0	\$0	\$135
SELF PAY													
-\$36	\$958	\$1,539	-\$1,187	\$0	\$918	\$366	\$82	\$95	\$707	\$713	\$686	\$75	\$393
COMMERCE	AL ELECT	RONIC											
\$0	\$928	\$0	\$0	\$0	\$0	\$155	\$0	\$422	\$696	\$99	\$0	\$0	\$203
MEDICAID F	нмо					(Comment of Discosting							
\$924	\$0	\$0	\$646	\$0	-\$646	\$154	\$0	\$176	\$0	\$0	\$0	\$0	\$29
CIGNA													
\$0	\$0	\$0	\$0	\$0	\$889	\$148	\$0	\$0	\$0	\$99	\$0	\$0	\$16
Others													
\$609	\$0	\$0	\$0	\$0	\$0	\$101	\$779	\$0	\$0	\$0	\$0	\$0	\$130
otals	\$6,884		\$6,608		\$9,507			\$1,387		\$4,912		\$2,518	
\$3,266		\$12,746		\$917		\$6,655	\$2,312		\$2,581		\$3,104		\$2,802

### EMS Runs by Post Date

			Chg	Base			
Run Date	Run#	Patient Name	Code	Charge	Mileage	Total	
11/06/2015	20151252	PANNING, ALMEDA E	ALS1	\$833.64	\$116.50	\$950.14	
11/15/2015	20151294	✓ REYNOLDS, ANTHONY	ALS1	\$833.64	\$110.96	\$944.60	
11/21/2015	20151315	✓ CARPENTER, SHIRLEY L	ALS1	\$833.64	\$79.05	\$912.69	
11/25/2015	20151324	✓ BAKER, DOUGLAS	ALS1	\$833.64	\$55.48	\$889.12	
11/25/2015	20151329	✓ JONES, DERRICK	ALS1	\$833.64	\$97.09	\$930.73	
11/27/2015	20151336	✓ZIMMERMANFRETZ,MARILYN	ALS1	\$833.64	\$76.28	\$909.92	
11/28/2015	20151345	✓ KESSLER,MARK A	ALS1	\$833.64	\$67.96	\$901.60	
12/04/2015	20151370	KESSLER, MARK A	BLS	\$542.20	\$83.22	\$625.42	
12/04/2015	20151362-1	/ IRVING, MARTIN	BLS	\$542.20	\$70.73	\$612.93	
12/07/2015	20151381	BRODMAN, ANNA L	ALS1	\$833.64	\$77.67	\$911.31	
12/12/2015	20151396	/WATCHMAN, LAWRENCE	ALS1	\$833.64	\$84.60	\$918.24	
				\$8,587.16	\$919.54	\$9,506.70	

# Summary of Adjustments/Write-Offs/Discounts

Adjustment Code	Description	MTD	YTD
Adjustments/Write-C	Offs		
992D	BAD DEBT RECOVERY	\$0.00	\$323.98
9936	DEBIT ADJUSTMENT	\$0.00	\$1,101.14
9940	CREDIT ADJUSTMENT	\$0.00	-\$1,077.40
9948	BAD DEBT WRITEOFF	-\$975.11	-\$5,310.96
9952	W/O SMALL BALANCE	\$0.00	\$0.01
9995X	W/O NON-RES P2P	-\$923.79	-\$923.79
		-\$1,898.90	-\$5,887.02
Discounts			
9906	DISALLOW, MEDICAID	-\$161.06	-\$6,302.61
99907	DISALLOW, ANTHEM	-\$233.85	-\$3,907.35
9908	DISALLOW, MEDICARE	-\$894.25	-\$12,804.60
9909	DISALLOW, MCR 2%	-\$17.48	-\$326.87
99912	DISALLOW, INSURANCE	\$0.00	-\$3,510.12
99917	DISALLOW, WORK COMP	\$0.00	-\$247.58
991H	DISALLOW, AETNA	\$0.00	-\$1,307.68
99911	DISALLOW, MMO	\$0.00	-\$367.67
		-\$1,306.64	-\$28,774.48

				Aging Su	ımmary				
		0-30	31-60	61-90	91-120	121-150	151-180	181+	Totals
AU	AUTO INSURANCE	\$0.00	\$593.51	\$583.81	\$0.00	\$0.00	\$0.00	\$0.00	\$1,177.32
CG	CIGNA	\$983.44	\$0.00	\$0.00	\$0.00	\$0.00	\$0.00	\$0.00	\$983.44
CP	COMMERCIAL PAPER	\$2,488.26	\$916.86	\$0.00	\$0.00	\$0.00	\$0.00	\$75.98	\$3,481.10
DO	MEDICAID	\$0.00	\$0.00	\$0.00	\$79.65	\$0.00	\$92.34	\$1,105.07	\$1,277.06
МН	MEDICARE HMO	\$923.79	\$0.00	\$443.22	\$0.00	\$0.00	\$0.00	\$230.44	\$1,597.45
МО	MEDICARE	\$3,348.25	\$0.00	\$0.00	\$0.00	\$0.00	\$0.00	\$1,605.12	\$4,953.37
MR	MEDICARE RAILROAD	\$0.00	\$0.00	\$0.00	\$0.00	\$0.00	\$0.00	\$75.98	\$75.98
SP	SELF PAY	\$1,564.46	\$1,105.56	\$898.58	\$936.93	\$2,158.63	-\$583.81	\$244.05	\$6,324.40
		\$9,308.20	\$2,615.93	\$1,925.61	\$1,016.58	\$2,158.63	-\$491.47	\$3,336.64	\$19,870.12



CITY OF NAPOLEON
FIRE/EMS FINANCE OFFICER SUMMARY
October 2015
EFO2

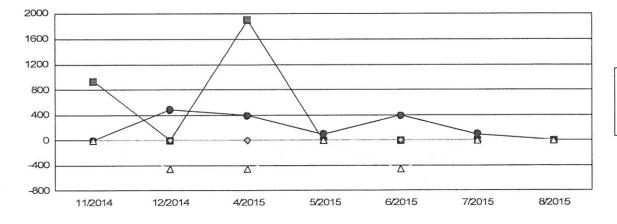


\$492.27

\$946.25

Avg / Transport

EXECUTIVE SUM	MARY	CITY OF NAPOL	EON HENRY COS	AMB DIST (17)		CITY OF	NAPOLEON
			Client Sui	mmary			
Post Month	Gross Charges	Gross Receipts	Refunds	Net Receipts	Adjustments /	Aging Balance	Transports
November 2014	\$934.30	\$0.00	\$0.00	\$0.00	\$0.00	\$2,353.88	1
December 2014	\$0.00	\$485.36	\$0.00	\$485.36	-\$448.94	\$1,419.58	0
April 2015	\$1,904.45	\$394.75	\$0.00	\$394.75	-\$457.46	\$2,471.82	2
May 2015	\$0.00	\$100.71	\$0.00	\$100.71	\$0.00	\$2,371.11	0
June 2015	\$0.00	\$393.89	\$0.00	\$393.89	-\$457.15	\$1,520.07	0
July 2015	\$0.00	\$102.10	\$0.00	\$102.10	\$0.00	\$1,417.97	0
August 2015	\$0.00	\$0.00	\$0.00	\$0.00	\$1.61	\$1,419.58	0
Total	\$2,838.75	\$1,476.81	\$0.00	\$1,476.81	-\$1,361.94		3
Avg / Month	\$405.54	\$210.97	\$0.00				



-∭-Sum of @Charge
-——Sum of @Receipt

- Sum of @Collect

∆ Sum of @D scounts

### Top 10 Insurance Payers

		CHAR	GES	GROSS RECEIPTS				
	MONTH TO	DATE	YEAR TO I	DATE	MONTH T	O DATE	YEAR TO	DATE
ENCOUNTER TYPE	Total	Percent	Total	Percent	Total	Percent	Total	Percent
MEDICARE	\$0	0.0%	\$1,904	100.0%	\$0	0.0%	\$889	89.7%
CIGNA	\$0	0.0%	\$0	0.0%	\$0	0.0%	\$100	10.1%
SELF PAY	\$0	0.0%	\$0	0.0%	\$0	0.0%	\$2	0.2%
Total		\$0	5	51,904		S0		\$991

EMS Receipts for the Month

Run Number

Svc Dt

Patient Name

Chg Amnt

Payment Dt

Rct/Ref Amnt

Transp Bal

**Total Receipt Count:** 

0

**Net Receipt Amount:** 

\$0.00

### 6 Month Charge/Receipt Summary by Payer

		CHARC	GES						GROS	S RECEIP	rs		
May	Jun	Jul	Aug	Sep	Oct	Average	May	Jun	Jul	Aug	Sep	Oct	Average
MEDICARE	6052	\$0	60	60	\$0	\$159	\$101	\$394	\$0	\$0	\$0	\$0	\$82
\$0	\$952	30	\$0	\$0	30	3139	3101	3374	90	30	30	30	301
CIGNA													
\$0	\$0	\$0	\$0	\$0	\$0	\$0	\$0	\$0	\$100	\$0	\$0	\$0	\$17
SELF PAY													
\$0	-\$952	\$0	\$0	\$0	\$0	-\$159	\$0	\$0	\$2	\$0	\$0	\$0	\$0
otals	\$0		\$0		\$0			\$394		\$0		\$0	
\$0		\$0		\$0		so	\$101		\$102		\$0		\$99

EMS R	uns by	Post	Date
-------	--------	------	------

			Chg	Base			
Run Date	Run#	Patient Name	Code	Charge	Mileage	Total	

# Summary of Adjustments/Write-Offs/Discounts

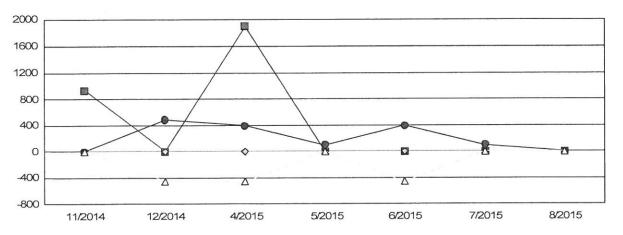
Adjustment Code	Description			MTD		Y	TD	
Adjustments/Write-Offs	3							
99937	SMALL BALANCE DEBIT			\$0.00		\$1	.61	
			5	00.00		\$1	.61	
Discounts								
99908	DISALLOW, MEDICARE			\$0.00		-\$898	.51	
99909	DISALLOW, MCR 2%			\$0.00		-\$16	.10	
			5	00.00		-\$914	.61	
			Aging Sur	nmary				
				The second secon				
	0-30	31-60	61-90	91-120	121-150	151-180	181+	Totals
AE AETNA LIFE	\$0.00	\$0.00	\$0.00	\$0.00	\$0.00	\$0.00	\$512.90	\$512.90
AM ANTHEM	\$0.00	\$0.00	\$0.00	\$0.00	\$0.00	\$0.00	\$906.68	\$906.68
	\$0.00	\$0.00	\$0.00	\$0.00	\$0.00	\$0.00	\$1,419.58	\$1,419.58



EXECUTIVE SUMMARY CITY OF NAPOLEON HENRY CO S AMB DIST (17) CITY OF NAPOLEON

### Client Summary

Post Month	Gross Charges	Gross Receipts	Refunds	Net Receipts	Adjustments /	Aging Balance	Transports
November 2014	\$934.30	\$0.00	\$0.00	\$0.00	\$0.00	\$2,353.88	1
December 2014	\$0.00	\$485.36	\$0.00	\$485.36	-\$448.94	\$1,419.58	0
April 2015	\$1,904.45	\$394.75	\$0.00	\$394.75	-\$457.46	\$2,471.82	2
May 2015	\$0.00	\$100.71	\$0.00	\$100.71	\$0.00	\$2,371.11	0
June 2015	\$0.00	\$393.89	\$0.00	\$393.89	-\$457.15	\$1,520.07	0
July 2015	\$0.00	\$102.10	\$0.00	\$102.10	\$0.00	\$1,417.97	0
August 2015	\$0.00	\$0.00	\$0.00	\$0.00	\$1.61	\$1,419.58	0
Total	\$1,904.45	\$1,476.81	\$0.00	\$1,476.81	-\$1,361.94		2
Avg / Month	\$317.41	\$246.14	\$0.00				
Avg / Transport	\$952.23	\$738.41					



-∭-Sum of @Charge
-——Sum of @Receipt
-
-Sum of @Collect

∆ Sum of @Discounts

# Top 10 Insurance Payers

		CHA	RGES	GROSS RECEIPTS				
	MONTH TO	DATE	YEAR	TO DATE	MONTH 7	O DATE	YEAR TO	DATE
COUNTER TYPE	Total	Percent	Total	Percent	Total	Percent	Total	Percent
MEDICARE	\$0	0.0%	\$1,9	04 100.0%	\$0	0.0%	\$889	89.7%
CIGNA	\$0	0.0%		\$0 0.0%	\$0	0.0%	\$100	10.1%
SELF PAY	\$0	0.0%		\$0 0.0%	\$0	0.0%	\$2	0.2%
Total	5000 - 12 - 12 0 0 0 0 0 1 1 1 1 1 1 1 1 1 1 1 1 1	\$0		\$1,904		\$0		\$991

EMS Receipts for the Month

Run Number

Svc Dt

Patient Name

Chg Amnt

Payment Dt

Rct/Ref Amnt

Transp Bal

**Total Receipt Count:** 

0

**Net Receipt Amount:** 

\$0.00

E47

### 6 Month Charge/Receipt Summary by Payer

		CHARG	SES						GROSS	RECEIPT	rs		
Jun	Jul	Aug	Sep	Oct	Nov	Average	Jun	Jul	Aug	Sep	Oct	Nov	Average
MEDICARE													
\$952	\$0	\$0	\$0	\$0	\$0	\$159	\$394	\$0	\$0	\$0	\$0	\$0	\$66
CIGNA													
\$0	\$0	\$0	\$0	\$0	\$0	80	\$0	\$100	\$0	\$0	\$0	\$0	\$17
SELF PAY													
-\$952	\$0	\$0	\$0	\$0	\$0	-\$159	\$0	\$2	\$0	\$0	\$0	\$0	\$0
otals	\$0		\$0		\$0			\$102		\$0		\$0	
\$0		80		\$0		so	\$394		80		\$0		\$83

### EMS Runs by Post Date

			Chg	Base			
Run Date	Run#	Patient Name	Code	Charge	Mileage	Total	

# Summary of Adjustments/Write-Offs/Discounts

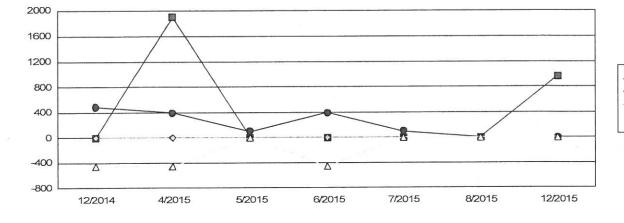
Adjustment Code	Description	n		N	MTD		Y	rd	
Adjustments/Write-Off		W WEEDED		¢.	0.00		\$1	61	
99937	SMALL BA	ALANCE DEB	11	\$	0.00		51	.01	
				\$(	0.00		\$1	.61	
Discounts 99908 99909		W, MEDICARE W, MCR 2%	3	\$	0.00		-\$898 -\$16	.10	
				\$1	0.00		-\$914	.61	
			ļ	Aging Sum	nmary				
AE AETNA LIFE		<b>0-30</b> \$0.00	<b>31-60</b> \$0.00	<b>61-90</b> \$0.00	<b>91-120</b> \$0.00	121-150 \$0.00	151-180 \$0.00	<b>181</b> + \$512.90	<b>Totals</b> \$512.90
AM ANTHEM		\$0.00	\$0.00	\$0.00	\$0.00	\$0.00	\$0.00	\$906.68	\$906.68
		\$0.00	\$0.00	\$0,00	\$0.00	\$0.00	\$0.00	\$1,419.58	\$1,419.58





\$330.48

EXECUTIVE SUM	IMARY	CITY OF NAPOL	EON HENRY COS	AMB DIST (17)		CITY OF	NAPOLEON
			Client Sur	nmary			
Post Month	Gross Charges	Gross Receipts	Refunds	Net Receipts	Adjustments /	Aging Balance	Transports
December 2014	\$0.00	\$485.36	\$0.00	\$485.36	-\$448.94	\$1,419.58	0
April 2015	\$1,904.45	\$394.75	\$0.00	\$394.75	-\$457.46	\$2,471.82	2
May 2015	\$0.00	\$100.71	\$0.00	\$100.71	\$0.00	\$2,371.11	0
June 2015	\$0.00	\$393.89	\$0.00	\$393.89	-\$457.15	\$1,520.07	0
July 2015	\$0.00	\$102.10	\$0.00	\$102.10	\$0.00	\$1,417.97	0
August 2015	\$0.00	\$0.00	\$0.00	\$0.00	\$1.61	\$1,419.58	0
December 2015	\$965.40	\$0.00	\$0.00	\$0.00	\$0.00	\$2,384.98	1
Total	\$2,869.85	\$991.45	\$0.00	\$991.45	-\$1,361.94		3
Avg / Month	\$478.31	\$165.24	\$0.00				






Avg / Transport

\$956.62

#### Top 10 Insurance Payers



		CHAR	GES	GROSS RECEIPTS				
	MONTH TO	DATE	YEAR TO I	DATE	MONTH T	O DATE	YEAR TO	DATE
ENCOUNTER TYPE	Total	Percent	Total	Percent	Total	Percent	Total	Percent
MEDICARE	\$0	0.0%	\$1,904	66.4%	\$0	0.0%	\$889	89.7%
COMMERCIAL PAPER	\$965	100.0%	\$965	33.6%	\$0	0.0%	\$0	0.0%
CIGNA	\$0	0.0%	\$0	0.0%	\$0	0.0%	\$100	10.1%
SELF PAY	\$0	0.0%	\$0	0.0%	\$0	0.0%	\$2	0.2%
Total		\$965	5	62,870		\$0		\$991

EMS Receipts for the Month

Run Number

Svc Dt

Patient Name

Chg Amnt

Payment Dt

Rct/Ref Amnt

Transp Bal

**Total Receipt Count:** 

0

**Net Receipt Amount:** 

\$0.00

E47

# 6 Month Charge/Receipt Summary by Payer

CHARGES							GROSS RECEIPTS						
Jul	Aug	Sep	Oct	Nov	Dec	Average	Jul	Aug	Sep	Oct	Nov	Dec	Average
COMMERCI \$0	IAL PAPER \$0	\$0	\$0	\$0	\$965	\$161	\$0	\$0	\$0	\$0	\$0	\$0	\$0
CIGNA \$0	\$0	\$0	\$0	\$0	\$0	\$0	\$100	\$0	\$0	\$0	\$0	\$0	\$17
SELF PAY \$0	\$0	\$0	\$0	\$0	\$0	\$0	\$2	\$0	\$0	\$0	\$0	\$0	\$0
otals \$0	\$0	\$0	\$0	\$0	\$965	\$161	\$102	\$0	\$0	\$0	\$0	\$0	\$17

EMS Run	s by	Post	Date
---------	------	------	------

Run Date	Run#	Patient Name	Chg Code	Base Charge	Mileage	Total	
11/10/2015	20151273	BURKE, JOHN	ALS1	\$833.64	\$131.76	\$965.40	
		Ti di		\$833.64	\$131.76	\$965.40	

# Summary of Adjustments/Write-Offs/Discounts

Adjustment Code	Description			MTD		YT	D	
Adjustments/Write-Offs 99937	SMALL BALANCE DEBIT			\$0.00			.61	
				\$0.00		\$1.	.61	
Discounts 99908 DISALLOW, MEDICARE 99909 DISALLOW, MCR 2%			\$0.00 \$0.00				-\$898.51 -\$16.10	
				\$0.00		-\$914	.61	
			Aging Su	mmary				
AE AETNA LIFE	<b>0-30</b> \$0.00	<b>31-60</b> \$0.00	<b>61-90</b> \$0.00	91-120 \$0.00	<b>121-150</b> \$0.00	151-180 \$0.00	<b>181</b> + \$512.90	Totals \$512.90
AM ANTHEM	\$0.00	\$0.00	\$0.00	\$0.00	\$0.00	\$0.00	\$906.68	\$906.68
CP COMMERCIAL PAPER	\$965.40	\$0.00	\$0.00	\$0.00	\$0.00	\$0.00	\$0.00	\$965.40
	\$965.40	\$0.00	\$0.00	\$0.00	\$0.00	\$0.00	\$1,419.58	\$2,384.98



# City of Napoleon, Ohio

#### **DEPARTMENT OF MANAGEMENT**

255 West Riverview Avenue, P.O. Box 151 Napoleon, OH 43545 Telephone: (419) 592-4010 Fax: (419) 599-8393 www.napoleonohio.com

# Memorandum

To: Safety and Human Resource From: Monica Irelan, City Manager RE: Fire Department Structure

With the impending retirement of current Assistant Fire Chief Tony Druhot, staff and I have reviewed the organizational structure of the Fire Department.

#### **History**:

Previous to my arrival, the Assistant Fire Chief position was shift position that looked like and acted like a Captain position. Within the last year, I have taken the Assistant Fire Chief position off of shift work and placed it on a 40 hour a week, salaried position. This enhanced many of the administrative duties that should be handled by the Assistant Fire Chief and empowered the position to take more of a management role.

Now that the position is to be vacated, staff and I asked the necessary questions. Do we need an Assistant Fire Chief? Can the duties be delegated to other positions? Are there duties that can be outsourced to another entity? The Fire Chief and I have had several conversations about the positions and have come to a decision.

#### Conclusion:

We will be filling the Assistant Fire Chief position following the proper Civil Service Commission steps.

#### Financial Impact:

The position is approved and budgeted. We did discover some efficiencies that can occur which will create some savings to the department. Those savings are outlined in Chief O'Brien's memo which is attached.

This is for informational purposes only. There is no need for action on this item. I would be happy to answer any questions you have.



#### City of Napoleon

# FIRE DEPARTMENT

265 West Kiverview Avenue Papoleon, Ohio 43545 (419) 592-0441



Clayton D'Brien Fire Chief Tony A. Druhot Assistant Chief

February 18<sup>th</sup> 2016

Monica,

After careful consideration, I am requesting the replacement of the Assistant Fire Chief position as soon as practical after the retirement of our current Assistant Chief Tony Druhot. Chief Druhot has served as the Assistant Chief since 2009. During this time Chief Druhot has been able to step directly into the role of Chief on numerous different occasions, including being the interim Fire Chief during the hiring process of a permanent Chief. In the absence of the Fire Chief the Assistant Chief is there to ensure the fire department continues to work toward its mission. Whether it is sitting in on a meeting or commanding an emergency scene; the Assistant Fire Chief plays a crucial part of the operation of the fire department.

Currently within the Napoleon Fire & Rescue Department the Assistant Chief is in charge of the following:

- Fire Prevention Program
  - Assigning inspections monthly to the duty crews
  - Performing inspections with Wood County building
  - Providing public service announcements in regards to fire prevention activities.
- Tracking, ordering, and ensuring compliance of all medications including department owned Narcotics.
- Scheduling of all full and part-time staff
  - Sitting with the swing shift firefighter to work the schedule to minimize the overtime.
- Writing policies and procedures for the department
- Quality Assurance/Quality Improvement review of all EMS incidents.
- Filling in during absence of part-time staff to keep the non-emergency transport in service.
- Many other day to day operations the Assistant Chief handles with or without the direction of the Fire Chief.

Currently the City of Napoleon Codified Ordinance 143.01 allows for the Napoleon Fire & Rescue Department a total of (1) Fire Chief and three full-time employees in the supervisory role; this would include the Assistant Fire Chief. With the following solution

I am providing this ordinance will not need to be changed. The supervisory roles will be as follows;

- Fire Chief
- Assistant Fire Chief
- Captain 1
- Captain 2

If the Assistant Fire Chief is replaced I will be changing the current utilization of the position. The duties mentioned above will remain the same, but the role of the Assistant Fire Chief will change on the every third day rotation and when the permanent Captain is off. The Assistant Fire Chief will remain a salaried 40 hour position. The only change would be the Assistant Fire Chief would be the officer in charge of the crew every third day and every day the permanent Captain is off excluding weekends and holidays. This accounts for approximately 77 shifts a year for the every third day and about 42 shifts a year if the Captains take off all there time during the week. By doing this the Assistant Fire Chief will be saving the cost of a part-time staff member 8 hours every third day and saving the cost of an acting officer every third day and every day during the week the Captain is off.

Local #3363 contracts states in Article 27 (Acting time) the City will appoint an acting officer for openings of 24 hours or more. The Assistant Chief will be in charge every third day and anytime the shift Captain is off on approved leave.

By replacing the Assistant Chief and utilizing the position in this fashion the fire department would continue operating well within the codified ordinance and save the city money.

The estimated money saved from the current paid position to the replacement is:

- Current Assistant Chief is paid \$78,610
- New Assistant Chief starting pay is \$65,000
  - Savings of \$13,610
- Savings in part-time staff
  - $\circ$  77 shifts x 8 hours x \$15.00 = \$9,000
- Savings in acting time
  - $\circ$  119 shifts x \$24.00 = \$3,000

Total estimated savings = \$26,000

In the end my recommendation is to replace the Assistant Fire Chief as soon as practical after the retirement of our current Assistant Chief. The last day for Chief Druhot is March 18<sup>th</sup> 2016. I believe the search for his replacement should begin as soon as possible.

Thank you, Clayton O'Brien

# Memorandum

To: Finance & Budget Committee, Council, Mayor, City Manager, City Law Director,

City Finance Director, Department Supervisors, Media

From: Gregory J. Heath, Clerk of Council/Finance Director

**Date:** 2/17/2016

**Re:** Finance & Budget Committee Meeting Cancellation

The Finance & Budget Committee meeting, regularly scheduled for Monday, February 22, 2016 at 6:30pm has been CANCELED due to lack of agenda items.

# Memorandum

To: Civil Service Commission, Council, Mayor, City Manager, City Law Director, City

Finance Director, Department Supervisors, Media

From: Gregory J. Heath, Finance Director/Clerk of Council

**Date:** 2/17/2016

**Re:** Civil Service Commission Meeting Cancellation

The regular Civil Service Commission meeting, scheduled for Tuesday, February 23, 2016 at 4:30pm, has been CANCELED due to a special meeting having taken place on Tuesday, February 16, 2016.



# Memorandum

To: Parks & Recreation Board, Council, Mayor, City Manager, City Law

Director, City Finance Director, Department Supervisors

From: Gregory J. Heath, Finance Director/Clerk of Council

**Date:** 2/19/2016

**Re:** Parks & Recreation Board Meeting Cancellation

The meeting of the Parks & Recreation Board, regularly scheduled for Wednesday, February 24, 2016 at 6:30pm, has been CANCELED and will be rescheduled for a later date.